

2011-2012

TIGERS HOCKEY

Media Guide







MARK ALCONOMICS OF THE PARTY OF	PROGRAM CONTENTS A Message From the RIT Property A Message From the Execution A Message From the Vice Proports Information Policies 2011-12 Schedule. Coaching Staff
	First Year of Hockey
	Head Coach

A Message From the RIT President	2
A Message From the Executive Director of Athletics.	
A Message From the Vice President of Athletics and Recreation	
Sports Information Policies	
2011-12 Schedule	
Coaching Staff	
2011-12 Roster	
2011-12 Season Preview	9
2011-12 Player Profiles	0-31
2010-11 Season in Review	
2010-11 Statistics	
2010-11 Results	
2010-11 By the Numbers	
RIT Award Winners	
Tigers in the Pros.	
Strength and Conditioning	
RIT Facilities	
RIT at a Glance	
Rochester at a Glance	. 41
RIT Academic and Athletic Success	. 42
Atlantic Hockey Association at a Glance	. 43
Atlantic Hockey Association Year in Review	. 44
Tigers in the Community	
2010 Frozen Four Run	
2011-12 Opponent Profiles	
History of RIT Men's Ice Hockey	
Division I Team Records	
Division I Weekly Honors	
Division III Team Records	
Division III Individual Records	
Division I Individual Records	. 57
All-Time 100-Point Scorers	. 58
Division I Career Scoring List	. 59
Division III Top-5 Records	
Division I Top-10 Records	
Coaching Records	
Records vs. Opponents	
Yearly Leaders	
All-ECAC/Atlantic Hockey	
RIT All-Americans	
RIT in the Postseason	. 68
Games Ranked Against Division I Teams	
Games Played Against Ranked Division I Teams	. 69
All-Time Lettermen	0-71
Year-by-Year Results	
All-Time Team Captains	
All-Time Division III USCHO Rankings.	/ >
All-Time Division III USCHO Rankings National Players of the Year/Hobey Baker Finalists	
All-Time Division III USCHO Rankings.	
All-Time Division III USCHO Rankings National Players of the Year/Hobey Baker Finalists	
All-Time Division III USCHO Rankings. National Players of the Year/Hobey Baker Finalists. Frank Ritter Ice Arena HOCKEY INFORMATION	. 80
All-Time Division III USCHO Rankings. National Players of the Year/Hobey Baker Finalists. Frank Ritter Ice Arena HOCKEY INFORMATION First Year of Hockey	80 4-65
All-Time Division III USCHO Rankings. National Players of the Year/Hobey Baker Finalists. Frank Ritter Ice Arena HOCKEY INFORMATION First Year of Hockey	80 4-65 i III)
All-Time Division III USCHO Rankings. National Players of the Year/Hobey Baker Finalists. Frank Ritter Ice Arena HOCKEY INFORMATION First Year of Hockey	80 4-65 i III) ion I
All-Time Division III USCHO Rankings. National Players of the Year/Hobey Baker Finalists. Frank Ritter Ice Arena HOCKEY INFORMATION First Year of Hockey	4-65 a III) ion I
All-Time Division III USCHO Rankings. National Players of the Year/Hobey Baker Finalists. Frank Ritter Ice Arena HOCKEY INFORMATION First Year of Hockey	4-65 a III) ion I ation '84)
All-Time Division III USCHO Rankings. National Players of the Year/Hobey Baker Finalists. Frank Ritter Ice Arena HOCKEY INFORMATION First Year of Hockey	4-65 i III) ion I ition '84)
All-Time Division III USCHO Rankings. National Players of the Year/Hobey Baker Finalists. Frank Ritter Ice Arena HOCKEY INFORMATION First Year of Hockey. National Championships. 1982-83 (Division II), 1984-85 (Division Affiliation. NCAA Divis League. Atlantic Hockey Associa Head Coach. Wayne Wilson (Bowling Green 585-475-5615 /jwwatl@rit Career Record/Years. 235-114-33/	4-65 i III) ion I ation '84) a.edu
All-Time Division III USCHO Rankings. National Players of the Year/Hobey Baker Finalists. Frank Ritter Ice Arena HOCKEY INFORMATION First Year of Hockey	4-65 a III) ion I ation . '84) a.edu 13th . '83)
All-Time Division III USCHO Rankings. National Players of the Year/Hobey Baker Finalists. Frank Ritter Ice Arena HOCKEY INFORMATION First Year of Hockey. National Championships. 1982-83 (Division II), 1984-85 (Division Affiliation. NCAA Divis League. Atlantic Hockey Associa Head Coach. Wayne Wilson (Bowling Green 585-475-5615 /jwwatl@rit Career Record/Years. 235-114-33/	4-65 ion I ion I ition '84) :.edu 13th '83)

Athletic Trainer/Strength and Conditioning	Tim Insko (Iowa '99)
Hockey Operations ManagerJo	
2010-11 Record	
2010-11 Atlantic Hockey Record (Finish)	15-5-7/1st
Postseason	Lost in the AHA Championship
Letter Winners Returning/Lost	
Captains	ltigin, Chris Saracino, Daniel Spivak
Home Rink (Capacity)	Frank Ritter Arena (2,100)

The 2011-12 Men's Ice Hockey Media Guide is a publication of the RIT Sports Information Office and University News. Design by Peter Bella Jr. '03. Content written and edited by Sports Information Director Joe Venniro. Head shots by A. Sue Weisler. Team photo by Ken Huth. Action photos by Mike Bradley '12 and Dylan Heuer '12. Aerial photography by Stratus Imaging. Printing by EPI Printing.

▶ UNIVERSITY QUICK FACTS

Location	Rochester, N.Y.
Address	Athletics, Clark Gymnasium
	51 Lomb Memorial Drive
	Rochester, NY 14623
Founded	
Enrollment	17,550
President	Dr. Bill Destler
Nickname	Tigers
Colors	Orange and Brown

► RIT STAFF DIRECTORY - AREA CODE (585)

Executive Director of Athletics	. Lou Spiotti Jr., 475-2615
Associate Director of Athletics	. Scott McVean, 475-7448
Associate Director for NCAA Compliance	Lex Sleeman, 475-7372
Interim Assistant Athletic Director	Ethan Senecal, 475-5599
Head Athletic Trainer	Ben Emke, 475-4313
Development Officer	.Rob Dermody, 475-2414
NTID Support Faculty	Jan Strine, 475-6104
Staff AssistantKaren	n Wagner Beck, 475-5814
Senior Financial Assistant	Sue Benson, 475-2412
Sports Information Director (Men's Hockey Contact).	Joe Venniro, 475-5598
Sports Information Director	Steve Jaynes, 475-6154
Athletics Website	www.ritathletics.com
Twitter Page	@RITsports
Facebook Fan Page http://www.facebook.	com/#!/RIThockey?ref=ts

► ADMISSIONS/FINANCIAL AID

Early Admission Deadline	December 15, 2011
Regular Admission Deadline	February 15, 2012

Visits to campus are encouraged and may be arranged in advance by calling (585) 475-6631. Visits to the National Technical Institute for the Deaf may be arranged by calling (585) 475-6700 (voice/TTY) or toll-free in the U.S. and Canada at (866) 644-6843 (voice/TTY).

Admissions Website	www.rit.edu/emcs/admissions/
Admissions Office Phone	(585) 475-6631
Admissions E-mail	admissions@rit.edu
Financial Aid Deadline	FAFSA due March 1, 2012
Financial Aid Office Phone	(585) 475-2186

P1186-10/11-PDF-PPB © 2011 Rochester Institute of Technology All rights reserved.

Administrative Messages

Administrative Messages



RIT President

Tiger sports fans have a lot to be proud of:

- In 2011, the Division I men's hockey team clinched its fourth Atlantic Hockey Association regular season title in the past five seasons.
- The women's hockey team spent most of last season ranked No. 1 in the nation and reached the NCAA Division III championship game.
- The men's lacrosse team reached the NCAA Division III semifinals.
- 15 Tiger athletes were All-Americans in 2010-2011; and three were Academic All-Americans.
- In the classroom, our 600 student-athletes carry a median grade-point average of 3.22, which exceeds the overall student body.

This year promises to be another exciting year as the men's hockey team looks to regain its top position in the Atlantic Hockey Association. Our other 23 athletic teams have joined the Liberty League and will make us proud. RIT fits in very well with the intercollegiate athletic philosophy of the other Liberty League institutions. The league includes Bard College, Clarkson University, Hamilton College, Hobart and William Smith Colleges, the University of Rochester, Rensselaer Polytechnic Institute, St. Lawrence University, Skidmore College, and Union College.

The ascent of our athletic teams is emblematic of the university's momentum in the world of higher education. Today, RIT is among the world's leading career-focused, technological universities, which prides itself on blending innovation

and creativity into the overall experience. At RIT, you will discover a university of artists and designers on the one hand, and scientists, engineers and business leaders on the other.

The university is home to nine colleges offering over 200 undergraduate, master's, and Ph.D. programs. With 17,550 students, RIT is among the top dozen largest private universities in the nation. More than half the university's student population hails from outside New York, representing all 50 states and nearly 100 countries.

As global competition heats up, RIT is positioned to be an international leader. We rank third among U.S. private universities in students graduating in the STEM disciplines (science, technology, engineering, and math). Our cooperative education program, where students leave the campus for work experience in their fields, is heralded annually as among the best in the nation by U.S. News & World Report.

Here's to another terrific season for all our student-athletes. Go Tigers!

Bill Destler

P.S. When hockey season concludes with yet another winning season, we encourage you to return to campus and explore Imagine RIT: Innovation and Creativity Festival. The festival will be held Saturday, May 5. See www.rit.edu/imagine for details.



Executive Director of Athletics *Lou Spiotti Jr.*

While RIT Athletics experienced some very significant accomplishments to report in 2009-2010 (NCAA Frozen Four appearance), the follow-up year of 2010-2011 was also quite noteworthy. Our teams continued to compete at very high levels. For starters, the overall winning percentage was the highest on record in the past eight years. Leading the way were two teams that made it well into national championship play. Women's ice hockey skated through most of the season without a single loss and on to the National Championship game for the first time in school history. Although they came up short, the team made a tremendous statement at the national level. In addition to this great team achievement, one of our finest players in the history of the program, Sarah Dagg, was named National Player of the Year as well as PAYCHEX Female College Athlete of the Year.

Men's lacrosse followed up in the spring with an incredible run of 19 straight wins (a school record as well). After winning the Empire 8 title, the Tigers went on to wins in the NCAA Championships but were stopped short in the semifinal game against Tufts University. Jake Coon, our head lacrosse coach, was named Empire 8 and ECAC Coach of the Year

Men's ice hockey followed up its storybook season in 2009-10 (NCAA Frozen Four) with yet another Atlantic Hockey Regular Season Title and a near-miss NCAA appearance. The team played before a record crowd of 10,556 at Blue Cross Arena on Brick City Homecoming weekend.

In addition to these highlights, Tiger wrestler Mike

McInally (133-pound weight class) made it to the NCAA Championship match, only to fall just short of taking home the gold. Our men's indoor track team won the Empire 8 Championship right here on home turf at the Gordon Field House. Softball advanced to the league championship game for the first time in eight years.

Our student-athletes' successes were not limited to the classroom. Last year our athletes attained an overall gradepoint average of 3.22, the highest in recent history.

There are many exciting events to come, the most significant of which is our entry into the prestigious Liberty League. The 2011-2012 season marks our first year in this new league, which will bring about many opportunities for our teams and the university as a whole.

Looking ahead, it promises to be an exciting year for the Tigers. The coaching staff, administrative team, and student-athletes have been working hard preparing for the coming season. As always, we welcome your positive support and involvement. We could not possibly accomplish all that we have without our loyal fans. So, please join us at as many games as possible and share in the excitement of Tiger Sports!

Lou Spiotti Jr.
Executive Director of Intercollegiate Athletics



The Center for Intercollegiate Athletics and Recreation is a dynamic and multidimensional center. The Center is comprised of highly skilled and talented staff utilizing innovative programs and facilities. We encourage all students—whether they are student-athletes, members of an intramural program, or visitors to the fitness center—to participate in the many excellent opportunities for involvement and wellness provided by the Center.

Participation in our various wellness programs and athletic teams promotes the development of a healthy lifestyle through the enrichment of the intellectual, cultural, physical, spiritual, and emotional well-being of the individual. I invite you to check out the Gordon Field House and Activities

Center while you are on our campus. You will be amazed by our outstanding facilities.

The members of the RIT community are extremely proud of our student-athletes and their contributions to a vibrant, active campus. Personally, I remain their biggest fan. Enjoy the athletic contest you are here to see.

Go Tigers!

Mary-Beth A. Cooper Vice President for Student Affairs

Vice President for Student Affairs *Dr. Mary-Beth Cooper*



Sports Information Director *Joe Venniro*



Sports Information Director *Steve Jaynes*

RIT Media Policies

► Media Credentials

Requests for media credentials for RIT home games at Ritter Arena must be made at least two days in advance by contacting Joe Venniro at (585) 475-5598 or via e-mail at jtvsid@rit. edu. Working press box credentials will be issued only to accredited newspapers, magazines, bloggers, radio or television reporters. Press credentials can be picked up in the Sports Information Office during the week or the Ritter Arena Press Box beginning two hours before game time.

Press Box

RIT's press box is located in the south end of Ritter Arena and is accessible via the stairs located in the main concourse. The press box is a working area. Vulgarity, profanity, and cheering are prohibited. Any behavior deemed unprofessional by RIT staff will result in removal from the game.

► Press Box Services

The RIT Sports Information Department will provide line charts, weekly notes, programs, statistics, and media guides prior to the game. Game statistics and shot charts will be provided between periods and after each contest.

Photography

Photo passes are limited to team photographers and accredited media (newspapers, bloggers, TV, print). All requests for passes must be made to Joe Venniro at least one day prior to the scheduled game.

Radi

Ritter Arena has one phone line available for an opponent's (student or commercial) radio station, and is situated in the press box closest to the entrance. All visiting radio stations must request space at least three days prior to the game.

► Interviews

Coach Wayne Wilson is available for telephone interviews with the media during the week. Please contact Joe Venniro to arrange the interview at least one day prior to the requested interview date. Pre-game interviews with coaches and players must be arranged through the RIT Sports Information Department at least one day in advance. Following home games, Coach Wilson and RIT players will be available for a post-game press conference or interviews approximately 10 minutes after the conclusion of the game. All post-game interview requests must be made through the SID in the press box prior to the final two minutes of the game. RIT maintains a strict closed-door locker room policy. Access to the locker room is limited to the players, coaches, and named Athletics Department staff.

► RIT on the Radio

All RIT men's hockey games are broadcast on WITR 89.7 FM in the Rochester area or online at witr.rit.edu. Scott Biggar '89, Chris Lerch '84, and Ed Trefzger '84 are the voices of the Tigers.

► RIT on the Web

RIT's official athletics website is www.ritathletics.com. The site features information on all 24 RIT Athletics teams. Fans can access live video at b2livetv.com for a small fee per game. Streaming radio broadcasts can be found online at witr.rit.edu.

► RIT on Television

All home games will be televised this season on Time Warner Cable Sports, which may be found on Time Warner Cable Channel 26 or 214 in the Rochester area. Games can be seen in high definition on Channel 1026. Gene Battaglia and John DiTullio bring you the action.

Season Schedule

Coaching Staff

Date	Opponent	Location	Time			
Sat., Oct. 1	Brock (exhibition)	Ritter Arena	7:05 p.m.			
Fri., Oct. 7	Skate With the Tigers	Ritter Arena	6:45 p.m.			
Sat., Oct. 8	*Niagara	Ritter Arena	7:05 p.m.			
Sat., Oct. 15	St. Lawrence	Blue Cross Arena	7:05 p.m.			
Thu., Oct. 20	*at Canisius	Buffalo, N.Y.	7:05 p.m.			
Sat., Oct. 22	Union	Ritter Arena	7:05 p.m.			
Fri., Oct. 28	* at Mercyhurst	Erie, Pa.	7:05 p.m.			
Fri., Nov. 4	*Army	Ritter Arena	7:05 p.m.			
Sat., Nov. 5	*Army	Ritter Arena	7:05 p.m.			
Fri., Nov. 11	*Air Force	Ritter Arena	7:05 p.m.			
Fri., Nov. 18	* Holy Cross	Ritter Arena	7:05 p.m.			
Sat., Nov. 19	* Holy Cross	Ritter Arena	7:05 p.m.			
Fri., Nov. 25	Rensselaer	Ritter Arena	7:05 p.m.			
Fri., Dec. 2	*at Connecticut	Storrs, Conn.	7:05 p.m.			
Sat., Dec. 3	*at Connecticut	Storrs, Conn.	7:05 p.m.			
Fri., Dec. 9	* American International	Ritter Arena	7:05 p.m.			
Sat., Dec. 10	* American International	Ritter Arena	7:05 p.m.			
Sat., Dec. 17	* at Robert Morris	Moon Township, Pa.	7:05 p.m.			
Thu., Dec. 29	^ vs. Ferris State	Burlington, Vt.	4:00 p.m.			
Fri., Dec. 30	^ vs. Lake Superior State	Burlington, Vt.	4:00 p.m.			
Fri., Jan. 6	at Wisconsin	Madison, Wis.	8:00 p.m.			
Sat., Jan. 7	at Wisconsin	Madison, Wis.	8:00 p.m.			
Sat., Jan. 14	*% at Sacred Heart	Bridgeport, Conn.	4:35 p.m.			
Sun., Jan. 15	*% at Sacred Heart	Bridgeport, Conn.	12:35 р.п			
Fri., Jan. 20	at Bentley	Waltham, Mass.	7:05 p.m.			
Sat., Jan. 21	*at Bentley	Waltham, Mass.	7:05 p.m.			
Fri., Jan. 27	* Mercyhurst	Ritter Arena	7:05 p.m.			
Sat., Jan. 28	*Mercyhurst	Ritter Arena	7:05 p.m.			
Fri., Feb. 3	* at Air Force	Colorado Springs, Colo.	9:05 p.m.			
Sat., Feb. 4	*at Air Force	Colorado Springs, Colo.	10:00 р.п			
Thu., Feb. 9	* at Canisius	Buffalo, N.Y.	7:05 p.m.			
Sat., Feb. 11	* Canisius	Ritter Arena	7:05 p.m.			
Fri., Feb. 17	*Robert Morris	Ritter Arena	7:05 p.m.			
Sat., Feb. 18	*Robert Morris	Ritter Arena	7:05 p.m.			
Fri., Feb. 24	*at Niagara	Niagara University, N.Y.	7:05 p.m.			
Sat., Feb. 25	* Niagara	Ritter Arena	7:05 p.m.			
March 2-4	Atlantic Hockey First Rou		TBA			
March 9-11	Atlantic Hockey Quarterfi		TBA			
Fri., March 16	Atlantic Hockey Semifina		TBA			
Sat., March 17		nship - Blue Cross Arena	7:05 p.m.			
March 23-25	NCAA Regionals	namp - Dide Gross Arelia	TBA			
April 5-7	NCAA Frozen Four - St. Pete Times Forum - Tampa, Fla. TBA					
	ockey Association Games	. Times for unit = Tallipa, 11a.	TUN			

rs: Mon., Tues., Thur., Fri. 10 a.m.-6 p.m.; Wed. 12–8 p.m.; Sat. 10 a.m.-2 p.m.*



CATERING

DINOSAUR DELIVERS

We'll come to you with all the BBQ goods, hot and ready to eat. We even throw in all the paper goods; all you need is an appetite. Check out our catering menu on the web at www.dinosaurbarbque.com or give us a call at 585-325-9127 and we'll make your party swing.

Call us for Your:

- Graduation Parties
- Tailgate/Sporting Events
- Sorority/Fraternity Functions Holiday Happenings
- - Parties for the Sake of Parties

STUDY HARD. EAT WELL

585.325.9127 www.dinobbq.com



Head Coach Wavne Wilson

Wayne Wilson enters his 13th season as head coach of the RIT men's hockey team. Fresh off of leading his Tigers to their fourth Atlantic Hockey Association regular season championship in the last five seasons in 2010-11, the Tigers advanced to the AHA Championship game for the second straight season, finishing with a 19-11-8 record. The Tigers rattled off an 11-game unbeaten streak during the middle of the season, and once again, were one of the highest scoring teams in Division I.

The Guelph, Ontario, native has led the Tigers to a 110-59-19 record since the 2006-07 season, including a 92-31-16 mark all-time in AHA play. In 2010-11, the Tigers tied their own AHA record for fewest losses (5).

Wilson enjoyed a magical year behind the bench in 2009 10. He, along with the Tigers, accrued a bevy of individual and team accomplishments, including the Spencer Penrose Award as Division I National Coach of the Year. Wilson became the first coach to win the National Coach of the Year at both the Division I and Division III levels. He led RIT to its first Atlantic Hockey Championship and a spot in the NCAA Tournament. The Tigers captured the attention of the country as they made their historic run to the Frozen Four, playing in front of 34,954 fans at Ford Field in Detroit. RIT finished the season with a school record 28 wins, including a 12-game winning streak from Feb. 12 to March 27. RIT finished the season ranked No. 10 in the USA Today/USA Hockey Magazine National Poll, and was the only Division I team to win its conference regular season and postseason championships.

On Oct. 30, 2009, Wilson became the all-time leader in coaching wins at RIT, picking up his 189th victory in a 6-2 win over Connecticut. On Jan. 15, 2010, Wilson recorded his 200th win, as RIT blanked Connecticut, 4-0.

During his tenure at RIT, Wilson has guided the Tigers to a 235-114-33 record. In just six seasons of Division I play, he has led the Tigers to several victories over nationally ranked teams, including wins over No. 2 Denver, and No. 12 New Hampshire in the NCAA East Regional on March 26-27, 2010. Denver is the highest ranked team that RIT has beaten at the Division I level.

On Oct. 27, 2007, the Tigers defeated then No. 18 Cornell 4-1, and two months later, on Dec. 29, RIT shocked the Division I hockey landscape, defeating No. 14 Minnesota at the Dodge Holiday Classic in front of 10,046 fans at Mariucci Arena. It was the first time Minnesota had lost a game in their home tournament since the 1999-00 season. On Oct. 30, 2010, the Tigers defeated No. 14 Cornell for the second straight time, 5-3 at famed Lynah Rink.

In 2008-09, Wilson led the Tigers to a 23-13-2 mark, which included an 11-game winning streak, jump-started by a win over No. 10 Air Force.

In 2007-08, forward Simon Lambert became the first RIT player to be named a finalist for the Hobey Baker Award, college hockey's finest honor.

Wilson is no stranger to success at the collegiate level. He won a national title as a player at Bowling Green State University in 1984. He also led the Falcons to three NCAA Tournament appearances as an assistant coach.

Wilson led RIT to four NCAA tournament appearances, and four ECAC West Tournament titles, and was named the ECAC West Coach of the Year three times. He earned AHCA Coach of the Year honors in 2000-01 when he guided the Tigers to their fifth appearance in the NCAA Division III National Championship game after an unbeaten regular season (22-0-1, finished 26-1-1).

In 2001, Jerry Galway became the second player in RIT history to be named NCAA Division III Player of the Year.

In 2009-10, Jared DeMichiel and Dan Ringwald were the AHA Goaltender and Defenseman of the Year, respectively, and garnered first team honors. Ringwald earned All-USCHO.com second team honors and was a three-time All-AHA first team selection. Chris Tanev was named the 2010 AHA Rookie of the Year, while Shane Madolora garnered the 2011 AHA Goaltender of the Year honor and was an INCH Second Team selection. Lambert won the Atlantic Hockey Leading scorer award in 2008. Overall, 15 Tigers have earned 31 All-AHA honors since 2006-07.

Many of Wilson's players have graduated and moved on to professional careers within their field of study. Last season the team recorded a 3.23 GPA, exceeding the university average. Thirteen players earned AHA All-Academic team honors.

While he was at Bowling Green, several of Wilson's players went on to successful careers in the National Hockey League. In 2007, Steve Pinizzotto became the first Tiger to sign an NHL contract at the D1 level. Pinizzotto was a key component of the two-time Calder Cup Champion Hershey Bears of the AHL and may make his NHL debut in 2011-12. Since the end of the 2006-07 season, 21 players have gone on to sign pro contracts, including Tanev. Tyler Brenner signed with the Toronto Maple Leafs in March 2011.

Tanev became RIT's first player to suit up in an NHL contest, making his debut with the Canucks on Jan. 18, 2011. He played 29 regular season games and five playoff games for the Canucks, including games five, six, and seven of the 2011 Stanley Cup Finals.

Wilson earned a degree in health, physical education, and recreation from Bowling Green in 1984, and added his master's degree in education at BGSU in 1987. He lives in Pittsford with his wife, Lynn, and children Stephanie (21) and Stu (19). Stephanie graduated from Bowling Green in 2011. Stu is playing for the Cedar Rapids Roughriders of the USHL in 2011-12, and has also committed to play at Yale in 2012-13.



Year	1999-2000	2000-2001	2001-2002	2002-2003	2003-2004	2004-2005	2005-2006	2006-2007	2007-2008	2008-2009	2009-2010	2010-2011	RIT Totals
W	21	27	23	19	13	13	9	21	19	23	28	19	235
L	7	1	2	4	7	10	24	11	12	13	12	11	114
Т	1	1	2	2	5	1	2	2	6	2	1	8	33

Coaching Staff

Coaching Staff



Associate Head Coach Brian Hills

Brian Hills begins his seventh season at RIT, and fifth as the associate head coach. Hills, who joined RIT before its inaugural season of Division I play in 2005, has been a vital reason for RIT's success. Hills received the prestigious Terry Flanagan Award at the 2011 American Hockey Coaches Association Banquet, honoring an outstanding assistant coach's career body of work.

Hills has played a major role in recruiting and building a team that won the 2010 Atlantic Hockey and NCAA East Region Championships and advanced to the Frozen Four. In addition, Hills helped lead RIT to four Atlantic Hockey regular season championships in five seasons.

Hills played an integral role in the development of defenseman Chris Tanev, the 2010 Atlantic Hockey Association Rookie of the Year, who signed as a free agent with the Vancouver Canucks in May 2010. Tanev made his NHL debut on Jan. 18, 2011, played 29 regular season games, and five playoff games for the Canucks, including games five, six, and seven of the 2011 Stanley Cup Finals.

Before his success at RIT, Hills was the head coach at the State University College at Geneseo for four seasons. In his last season at Geneseo, he led the Knights to a record of 18-7-4, a SUNYAC Championship, the quarterfinals of the NCAA Division III Tournament, and a No. 7 ranking in the final Division III poll. Hills amassed a record of 53-42-14 while reviving the Geneseo hockey program. His record during his final two seasons at Geneseo was 32-14-9.

Prior to coaching at Geneseo, Hills worked for seven years at Division I Bowling Green. During that time he assisted with Team Canada's national team selection committee in 1997 and 1998. He also coached the Chur (Switzerland) Junior Hockey Team in 1986-87.

Hills is a graduate of Bowling Green State University, where he was a teammate of RIT Head Coach Wayne Wilson. Hills was a two-time All-American and two-time Hobey Baker Memorial Award finalist. He led the Central Collegiate Hockey Association (CCHA) in scoring twice and was the CCHA Player of the Year in 1983. In addition, he was a two-time CCHA All-Academic team member, and was a second team CoSIDA/GTE Academic All-American as a senior. Hills left Bowling Green as its all-time leading scorer and is currently second on the list. He scored 116 goals and added 154 assists for 270 points in 156 games. In 1982-83 he set a school single-season record that still stands with 94 points (37-57-94) in 40 games.

After graduating from Bowling Green with a degree in business administration, Hills spent 11 seasons playing professionally in Europe—eight years in Switzerland and three in Germany. He won three gold medals with Team Canada in Europe's Spengler Cup before returning to his alma mater, where he spent seven seasons as an assistant coach from 1994-2001.

"Brian has been an invaluable asset to the RIT hockey program," said Wilson. "He is a proven winner and will no doubt be an excellent Division I head coach."

Hills lives in Honeoye Falls with his wife, Andrea. They have two children, a daughter Alexandra (22), and son Trevor (19). Alexandra is a senior forward on the 2011 NCAA National Runner-up RIT women's hockey team. Trevor will play the 2011-12 season for the Chilliwack Chiefs of the British Columbia Hockey League.



Assistant Coach *Dave Insalaco*

Dave Insalaco enters his fourth season as an assistant coach for the RIT men's hockey program. His knack for finding several quality recruits has helped the Tigers become one of the top teams in Division I, as evidenced by the squad's three straight Atlantic Hockey Association regular season championships and trip to the 2010 NCAA Division I Frozen Four.

Insalaco spent two seasons with the Green Bay Gamblers of the United States Hockey League. Midway through the 2007-08 season, he took over as the head coach and general manager, mentoring current RIT seniors Cameron Burt and Taylor McReynolds, and junior Chris Saracino.

Insalaco began his coaching career in 2002-03 as a volunteer assistant at SUNY Brockport. In 2003-04, he moved to SUNY Geneseo as an assistant coach. There, he worked under current RIT Associate Head Coach Brian Hills for two seasons.

In 2009 and 2011, Insalaco coached at the USA Hockey Select Under-17 camp in Rochester with several of the nation's top collegiate coaches. In 2011, he was chosen to coach in Select 17 All-Star game.

Insalaco played two years of professional hockey, from 2000-02, for the Adirondack IceHawks of the United Hockey

League, recording 10 goals and 21 assists for 31 points in 128 career games. He quickly became a fan favorite in Adirondack, winning the Unsung Hero and 110 Percent Award as voted on by the fans in 2001-02. Insalaco helped lead Adirondack to a division title in 2000-01.

The Greece native played collegiately at SUNY Brockport from 1996-00. Insalaco tallied 47 goals and 62 assists for 109 points in 108 career games for the Golden Eagles. He was an All-SUNYAC second team selection in 2000 and Chase Memorial Academic Athletic Scholarship winner.

"Dave is a young, smart, energetic coach," said RIT Head Coach Wayne Wilson. "He excels in recruiting, skill development, and video analysis, and understands the game very well. Every year Dave has taken on more responsibility and is the nuts and bolts of our team's success."

In addition, Insalaco's sister Kim was a member of the 2006 United States Women's Olympic Hockey Team that earned a bronze medal in Turin, Italy.

Insalaco, who earned his bachelor's and master's degrees in education from SUNY Brockport, lives in Fairport with his wife, Erika, and newborn son, David.



Volunteer Assistant Coach *Mike Germain*

Mike Germain returns for his sixth season as a volunteer assistant coach. He works primarily with the Tiger goaltenders. Under his tutelage, Shane Madolora led all Division I goaltenders with the best save percentage in 2010-11, while Jared DeMichiel led the nation in wins the season prior.

Germain came to the Tigers after spending a season as an assistant coach with the American Hockey League's Rochester Americans. Before that, Germain was an associate coach for the Rochester Junior Americans for four seasons. For three seasons, he was the head coach of the Greece Lightning one of the top high school teams in Rochester. In his first season, Germain led the Lightning to 17 wins and the New York state quarterfinals.

A 1994 graduate of the State University College at Cortland and standout goaltender for the Red Dragons, Germain set single-season school records that still stand for most wins (17, 1992-93) and shutouts (2, 1991-92). He is also the Red Dragons all-time leader in wins (33) and shutouts (3).

Germain, who has a master's degree in educational administration from Massachusetts College of Liberal Arts and a second master's degree in liberal studies from the State University College at Brockport, started his coaching career as an assistant at Brockport from 1998-2000.

"Mike has become an integral part of our program," said RIT Head Coach Wayne Wilson. "His work with our goaltenders has been invaluable as evidenced by the improvement of Louis Menard and Jocelyn Guimond early on, then seeing Jared DeMichiel and Shane Madolora enjoy tremendous success over the last two seasons."

The Germain name should be familiar to RIT fans, as Mike's brother Lou played in goal for one season with the Tigers before transferring to SUNY Geneseo, where he earned All-American honors.

Germain is an assistant principal at John Marshall High School in the Rochester City School District. He lives in Irondequoit with his wife, Melissa, and son, Jake.



Athletic Trainer/ Strength/ Conditioning Coach

Tim Insko

Tim Insko begins his third season as the strength and conditioning coach and athletic trainer at RIT. He is primarily responsible for working with the Tiger hockey team on and off the ice. In addition, he supervises the Tiger Power Den and works in strength and conditioning with all 600 RIT student-athletes.

Prior to arriving at RIT, Insko spent three seasons working with the USA Hockey Bantam Camp in Ames, Iowa. During that time, he honed his craft at Division I Iowa State University, while obtaining a second bachelor's degree in kinesiology with an emphasis in athletic training, along with a master's degree in educational leadership and policy studies. He worked with the football and track and field teams, and mentored all first- and second-year athletic training students.

Insko was awarded the Robert Watkins and Mary Swartz Athletic Training Student Award and was a Special Olympics

and Drake Relays volunteer athletic training student while at Iowa State.

From 2001-06, Insko was a strength and conditioning specialist at Performace Therapies, P.C., in Coralville, Iowa. He administered strength and conditioning programs for the Cedar Rapids Roughriders hockey team and several high schools in the region. In addition, he was a physical therapy aide for one year at the University of Iowa Hospitals.

Insko received his first bachelor's degree in psychology in 1999 from the University of Iowa. He is certified by the National Athletic Training Association, and is a certified strength and conditioning specialist and corrective exercise specialist.

Insko resides in Webster with his wife, Becki.



Director of Hockey OperationsJeff Siegel

Jeff Siegel begins his sixth season at RIT, third as the hockey operations manager. He oversees all aspects of game day management, travel, and equipment operations.

Siegel graduated from New England College in 2006 with a degree in sports and recreation management. He was named Sport and Recreation Management Student of the Year.

While at New England College, Siegel worked as the equipment manager for the men's ice hockey team. He also handled game operations and community relations.

In the summer of 2005, Siegel worked as a game operations intern for the Manchester Wolves of the Arena Football 2 League. Siegel resides in Rochester.



Video Coordinator *Mark Lessard*

Known by many in the RIT hockey community as "Captain Video," Mark Lessard is now in his 16th season as the video coordinator for the RIT men's hockey team.

He was awarded the Dr. Albert J. Simone Distinguished Service Award in 2008. This award is given to a person or persons who have made a positive impact on the RIT hockey program.

Lessard, a graduate of Churchville-Chili High School and Monroe Community College, is able to break down film of RIT hockey into virtually any category necessary, including power plays, faceoffs, shots on goal, and goals scored. He has become an extremely valuable part of the RIT hockey department. Lessard also works as a computer lab technician in the information technology department at RIT.

2011-12 Roster

Season Outlook

No.	Name	Pos.	Yr.	Ht.	Wt.	Hometown
1	Shane Madolora	G	Sr.	5-10	175	Salinas, Calif. (Omaha Lancers)
2	Nolan Descoteaux	D	So.	6-1	210	Dallas, Texas (South Shore Kings)
3	Scott Knowles	F	Sr.	5-7	180	Riverside, Ontario (Surrey Eagles)
4	Mike Colavecchia	F	So.	5-10	185	Maple, Ontario (Lindsay Muskies)
7	Brad McGowan	F	Fr.	6-1	175	Langely, British Columbia (Surrey Eagles)
8	Eliott Raibl	D	So.	5-11	185	Vancouver, British Columbia (Quesnel Millionaires)
9	Matt Garbowsky	F	Fr.	5-10	180	St. George, Ontario (Powell River Kings)
10	Mark Cornacchia	F	Sr.	5-10	185	Unionville, Ontario (Markham Waxers)
11	Taylor McReynolds	F	Sr.	6-0	195	Sherwood Park, Alberta (Green Bay Gamblers)
15	Ben Lynch	F	So.	5-10	175	Blaine, Minn. (Lincoln Stars)
16	Brad Reid	F	Fr.	6-2	190	Delta, British Columbia (Salmon Arm Silverbacks)
17	Bryan Potts	F	Jr.	5-10	185	Niagara Falls, Ontario (Markham Waxers)
18	Cameron Burt	F	Sr.	5-11	180	Detroit, Mich. (Green Bay Gamblers)
19	Adam Mitchell	F	So.	6-3	200	Crofton, Md. (Baystate Breakers)
20	Greg Noyes	D	So.	6-0	185	Lucan, Ontario (Salmon Arm Silverbacks)
21	Jeff Smith	F	Jr.	6-0	180	Spokane, Wash. (Tri-City Storm)
22	Adam Hartley	F	Jr.	6-3	200	West Vancouver, British Columbia (Surrey Eagles)
23	Stuart Brownell	D	Fr.	6-4	185	Burlington, Ontario (Georgetown Raiders)
24	Chris Haltigin	D	Sr.	6-1	205	Oakville, Ontario (Oakville Blades)
25	Daniel Spivak	D	Sr.	6-0	210	Thornhill, Ontario (Stouffville Spirit)
26	Trevor Eckenswiller	D	Sr.	6-0	185	Lions Head, Ontario (Oakville Blades)
27	Chris Saracino	D	Jr.	5-10	190	St. Louis, Mo. (Green Bay Gamblers)
28	Brandon Thompson	F	Fr.	5-11	165	North Vancouver, British Columbia (Langley Chiefs)
30	Josh Watson	G	So.	6-2	185	Lititz, Pa. (Powell River Kings)
40	Jordan Ruby	G	Fr.	6-1	195	Tavistock, Ontario (Wellington Dukes)

Coaching Staff	
Wayne Wilson	Head Coach
Brian Hills	Associate Head Coach
Dave Insalaco	Assistant Coach
Mike Germain	Volunteer Assistant Coach
Tim Insko	Strength and Conditioning Coach/Athletic Trainer
Jeff Siegel	Hockey Operations Manager
2011-12 Captains	
Chris Haltigin (C)	
Chris Saracino (C)	
Daniel Spivak (C)	

(-)	
Player Pronunciation	
Name	Pronunciation
Madolora	Mad-oh-LOR-a
Descoteaux	Dah-CO-toe
Knowles	Noles
Colavecchia	Cola-vek-key-a
Cornacchia	Corn-NACK-key-a
McGowan	Mick-GOW-ann
Raibl	RAY-bull
Garbowsky	Gar-BOW-ski
Noyes	NOISE
Hartley	HEART-lee
Haltigin	Hal-teh-gin
Spivak	SPEE-vak
Eckenswiller	Ek-ens-WHY-ler
Saracino	Sar-ah-SEE-no



Tiger fans always make their presence known on the road. Members of the RIT community traveled in full force for the 2010 NCAA Tournament run.



RIT President Bill Destler (center), along with ESPN Analyst Barry Melrose, Jackson, and Nicholas Charron conduct the cermonial puck drop to RIT's Andrew Favot and UMass Lowell's Scott Campbell before RIT hosted Colgate during Brick City Homecoming and Family Weekend at Blue Cross Arena on Oct. 16, 2010. The Tigers drew a RIT regular season record sellout crowd of 10,556 fans. The Tigers raised just under \$7,000 for former Rochester American and UMass Lowell standout, the late Craig Charron with the sale of the special black jerseys worn during the game.

The 2011-12 RIT men's hockey team will look to win its fourth straight Atlantic Hockey regular season title, and advance to the NCAA Tournament for the second time in three seasons. Last season, the Tigers were one goal shy of advancing to the NCAA Tournament, finishing with a 19-11-8 record. Just two seasons ago, RIT emerged as the country's Cinderella story, advancing to the NCAA Frozen Four.

The Tigers have a sparkling 110-59-19 record over the past five years, winning at least 19 games in each season. Once again, the Tigers return a strong group of playoff-tested veterans and bring in an extremely talented group of newcomers.

RIT will play 34 regular season games this season, opening with a tough AHA conference game against Niagara on Oct. 8 at Ritter Arena. The following weekend, the Tigers host St. Lawrence in what could possibly be a sold-out house at Blue Cross Arena in downtown Rochester on Oct. 15, as the focal point of Brick City Homecoming and Family Weekend. RIT will also play non-conference home games against ECAC foes Union and Rensselaer, both of whom advanced to the 2011 NCAA Tournament. On Dec. 29-30, the Tigers travel to Vermont to play Lake Superior State and Ferris State of the CCHA in the Catamount Cup. The following weekend, RIT rings in 2012 with a pair of road games at perennial power Wisconsin, in what will be a rematch of the 2010 Frozen Four semifinal, won by the Badgers.

"We are playing a pretty challenging non-conference schedule," said RIT Head Coach Wayne Wilson, now in his 13th year with the Tigers. "We jump right into conference play against Niagara and then face St. Lawrence in front of what should be a great crowd as part of our Brick City Homecoming Weekend. Union and Rensselaer were both (NCAA) tournament teams last year, and then we head to Vermont to play two good teams in Ferris State and Lake Superior State. Obviously, we know how good Wisconsin is, and to play two games in front of huge crowds will be exciting. We like to play a tough non-conference schedule that challenges us and makes us better for league and postseason play," said Wilson.

Twenty-seven of RIT's 34 games will be against Atlantic Hockey foes. The Tigers will play Niagara, Robert Morris, Canisius, Mercyhurst, and Air Force three times this season, and will play Army, Connecticut, Holy Cross, Sacred Heart, American International, and Bentley twice.

Wilson, the all-time leader in coaching wins at RIT and winner of the 2010 Spencer Penrose Award as the Division I Coach of the Year, is thrilled that RIT has become not only a top AHA team, but one that has achieved national prominence.

"Our goal hasn't changed since we became eligible for postseason play (in 2007-08)," said Wilson. "Ultimately, our goal is to advance to the NCAA Tournament. That means putting ourselves in contention for home-ice advantage in the league tournament, and winning the Atlantic Hockey Championship. From there you prepare one game at a time. With the

success we had in 2010, you never know what that means, it could be one and done, but we now know a Frozen Four berth is attainable."

Three defensemen, seniors Chris Haltigin and Daniel Spivak, along with junior Chris Saracino will serve as the 2011-12 captains. Haltigin was an assistant captain last season.

The Tigers return 19 players from last season's squad and Wilson and his staff have recruited seven highly touted newcomers.

Forwards

Despite the loss of its top two scorers from last season, the Tigers return a strong group of talented forwards from an offense that finished 13th nationally in goals per game a year ago. With the addition of a group of accomplished freshmen, the offense has a chance to be even more dynamic this season.

Senior Cameron Burt, along with junior Adam Hartley, and sophomores Ben Lynch, Adam Mitchell, and Mike Colavecchia will help shoulder the load offensively in 2011-12. Burt battled through injuries last season, after recording a team-high 47 points in 2009-10 en route to earning AHA and NCAA East Regional All-Tournament Team honors. Hartley recorded 13 points in his first 13 games last season before finishing with 25 points on 11 goals and 14 assists. Lynch ended the season strong en route to tallying 30 points in 37 games, while Mitchell chipped in with 11 goals, tied for third on the team. Colavecchia recorded 19 points and showed flashes of brillance.

Seniors Mark Cornacchia, Scott Knowles, and Taylor McReynolds and juniors Jeff Smith, and Bryan Potts will be called upon to contribute more offensively. All five played a key role in RIT's run to the 2010 Frozen Four and know what it takes to win at this level.

Talented newcomers Matt Garbowsky, Brad McGowan, Brandon Thompson, and Brad Reid will look to crack the lineup immediately and provide a spark offensively. All four players enjoyed tremendous success at the junior level and will look to continue that at RIT.

"Up front, we lost four forwards that made a big impact offensively, and all had important roles on our team," said Wilson. "That being said, I really like what we return, along with one of the most talented group of newcomers we've had come in."

Defensemen

The defensive unit is arguably RIT's deepest position, as seven players return from a squad that led the AHA in goals against average a year ago. The Tigers allowed just two goals per contest over their last 23 games and recorded six shutouts during that stretch. RIT has a strong blend of offensive, stay at home, and physical defensemen that will help them be successful in 2011-12.

Senior captain Chris Haltigin battled through injuries last season, but is still regarded as one of the

top defensemen in the conference. He was a 2010 NCAA East Region All-Tournament Team selection and along with rock solid defender and tri-captain Daniel Spivak will lead the squad on and off the ice Junior tri-captain Chris Saracino enjoyed a tremendous season in 2010-11, leading all RIT defensemen with 20 points, while recording a team-best plus-28 rating. Saracino was named an All-AHA second team selection.

Senior Trevor Eckenswiller was plus-14 in 28 games last season and is completely healthy after suffering a season-ending injury in 2009-10 and nagging maladies in 2010-11. Sophomores Greg Noyes, Nolan Descoteaux, and Eliot Raibl all gained valuable experience last season and will be expected to contribute more in 2010-11. Noyes tallied 17 points and was plus-19 in 36 games last season, while Descoteaux played in 35 contests.

Freshman Stuart Brownell, who stands 6-foot-4, will look to follow in RIT's rich tradition of outstanding blue-liners.

"We return seven defensemen from a team that led the league in goals against average," said Wilson. "This is an extremely talented group of defensemen that can move the puck, show offensive ability, and be physical. Our leadership will come from our defense this season."

Goalies

RIT returns senior Shane Madolora, who enjoyed a breakout season in 2010-11, finishing 17-3-7, while leading the nation with a .935 save percentage, and six shutouts, to go along with a sparkling 1.93 goals against average, third best in Division I. He began the season with a 20-game unbeaten streak en route to being named the AHA Goaltender of the Year and earning All-AHA first team honors. He was also named an Inside College Hockey Second Team All-American.

Sophomore Josh Watson returns after a promising rookie season. His three starts came against Nebraska-Omaha, Union, and Merrimack, all of whom advanced to the 2011 NCAA Tournament. Freshman Jordan Ruby led the Wellington Dukes to the 2011 Ontario Junior Hockey League Championship and a spot in the prestigious Royal Bank Cup.

"We really feel great about our goaltending situation," said Wilson. "Shane (Madolora) had such a tremendous season last year and Josh (Watson) will continue to get better. Jordan's (Ruby) junior numbers were outstanding last year. We have three number-one type goaltenders."

RIT will once again have an eye on the postseason, as they battle the top teams in the country. The Tigers will look to secure a top seed for the Atlantic Hockey Championship, win the postseason tournament, and try to make another deep run into the month of April, with Tampa, Fla. and the Frozen Four in its sights.

Chris Haltigin - Captain

Defense, Senior, 6-1, 205, Oakville, Ontario (Biomedical Sciences)





Season Statis	tics					
Year	GP	G	Α	Pts.	PIM	
2008-09	33	5	9	14	20	
2009-10	41	11	13	24	26	
2010-11	34	3	11	14	28	
Career	108	19	33	52	74	

Atlantic Hockey Season Statistics							
Year	GP	G	Α	Pts.	PIM		
2008-09	25	3	6	9	18		
2009-10	28	8	7	15	20		
2010-11	23	3	5	8	20		
Career	76	14	18	32	58		

	Career vs. Atlantic Hockey Opponents							
	Team	GP	G	Α	Pts.	PIM		
	Air Force	12	2	2	4	12		
	AIC	8	1	1	2	6		
	Army	10	1	2	3	10		
	Bentley	6	1	2	3	2		
	Canisius	8	2	4	6	6		
	Connecticut	8	1	2	3	2		
	Holy Cross	13	3	3	6	8		
	Mercyhurst	8	3	1	4	4		
	Niagara	4	0	1	1	2		
	Robert Morris	3	0	1	1	2		
	Sacred Heart	7	2	2	4	4		
A 18.2	1000	100	F 102	1	100	120	20 W	



- ▶ **2010-11:** Battled through injuries to appear in 34 games, recording 14 points on three goals and 11 assists ... shared RIT's Green B. Williams Award for academic excellence with teammate Scott Knowles ... set a career-high with a pair of power-play assists at No. 18 Union ... dished out a pair of helpers in a 3-3 tie at Holy Cross ... scored a power-play goal in a 6-2 win over Connecticut ... recorded seven power-play points (1-6-7) ... was plus-9 in 23 Atlantic Hockey Association contests ... Tigers were 6-3-3 when he recorded a point ... one of three Tigers who earned AHA Academic All-Star honors ... named to the AHA All-Academic Team.
- **2009-10:** Tied for sixth nationally among all defensemen with 11 goals ... named to the NCAA East Regional All-Tournament Team ... scored the opening goal in RIT's 6-2 win over New Hampshire in the NCAA East Regional Championship ... scored the game-winning goal 9:54 into overtime, lifting RIT to a 4-3 win over Connecticut in game one of the AHA Quarterfinals ... plus-3 in back-to-back wins over Connecticut and Army ... scored a goal in five straight games, Feb. 20 to March 13 ... recorded 10 points (5-5-10) over a seven-game point scoring streak, Feb. 19 to March 19 ... had 14 points (8-6-14) over his final 15 games ... scored 15 points (8-7-15) and was plus-14 in 28 AHA games ... Tigers were 14-5-0 when he recorded a point ... tallied five multiplepoint outings ... named to the AHA All-Academic Team.
- **2008-09:** Among team leaders with a plus-11 to go along with 14 points ... recorded nine points (3-6-9) in 25 AHA contests ... tallied his first collegiate point at Niagara ... scored his first two collegiate goals, including the game-winning tally in a 5-3 win over Mercyhurst ... named the AHA Rookie of the Week, Dec. 15 ... scored goals in both games of the AHA Quarterfinals against Holy Cross, both RIT wins ... named to the AHA All-Academic team.
- **Before RIT:** Played for the Oakville Blades of the Ontario Junior Hockey League (OJHL) ... recorded 35 points (9-26-35) in 42 regular season games in 2007-08 ... helped lead Oakville to a 39-6-4 mark, OJHL Championship, and Dudley Hewitt Cup ... played in Ontario's Royal Bank Cup ... 2007-08 OHA Top Prospect Award winner ... captain of Canada East at the World Junior-A challenge ... junior teammate of current Tiger Trevor Eckenswiller.
- ▶ **Personal:** Biomedical sciences major ... attended Holy Trinity Secondary School ... born Jan. 5, 1988, in Toronto, Ontario ... son of Vlad Haltigin and Cathy Stewart ... has two brothers, Tim, and Nick, and one sister, Larissa ... favorite NHL player is Hall of Famer Bobby Orr ... favorite NHL team is the Toronto Maple Leafs ... favorite RIT class is Pathophysiology ... ideal meal is steak and grilled vegetables... would like to be an oncologist or cardiologist in 10 years ... favorite movie is The Bourne Trilogy ... enjoys the music of Eminem, Drake, and Darius Rucker ... would like to vacation in Tahiti or Cabo San Lucas.

Career Highs

Goals: 2, Dec. 13, 2008 vs. Mercyhurst

Assists: 2, twice, most recently, Jan. 22, 2011 at Holy Cross

Points: 2, 8 times, most recent Jan. 22, 2011 at Holy Cross

Plus/Minus: +3, twice, most recently Nov. 6, 2009 vs. Army

Shots: 7, Dec. 4, 2010 at AIC

Penalty Minutes: 4, seven times, most recent Jan. 1, 2011 vs. Merrimack

"Chris went through an injury-plagued season that slowed him down tremendously. We look forward to Chris having a healthy, and productive season for us, becoming one of the top defensemen in our league. He is a very hard worker on and off the ice and is a great role model for our underclassmen." — Coach Wilson

Daniel Spivak - Captain

Defense, Senior, 6-0, 210, Thornhill, Ontario (Environmental Sustainability)



			0 1	188		
Season Statistics						
Year	GP	G	Α	Pts.	PIM	
2008-09	16	0	1	1	21	
2009-10	32	0	0	0	28	
2010-11	36	0	2	2	63	
Career	84	0	3	3	112	

Year GP G A Pts. PIM 2008-09 11 0 1 1 11 2009-10 21 0 0 0 26 2010-11 25 0 2 2 41 Career 57 0 3 3 78	Atlantic Hockey Season Statistics							
2009-10 21 0 0 0 26 2010-11 25 0 2 2 41	Year	GP	G	Α	Pts.	PIM		
2010-11 25 0 2 2 41	2008-09	11	0	1	1	11		
	2009-10	21	0	0	0	26		
Career 57 0 3 3 78	2010-11	25	0	2	2	41		
	Career	57	0	3	3	78		

Career vs. Atlantic	c Hockey C	Opponents ()				
Team	GP	G	Α	Pts.	PIM	
Air Force	7	0	0	0	4	
AIC	6	0	0	0	8	
Army	6	0	1	1	4	
Bentley	5	0	0	0	10	
Canisius	6	0	1	1	4	
Connecticut	10	0	0	0	14	
Holy Cross	10	0	0	0	13	
Mercyhurst	5	0	1	1	2	
Niagara	4	0	0	0	6	
Robert Morris	2	0	0	0	2	
Sacred Heart	8	0	0	0	25	



- **2010-11:** Appeared in 36 games, recording a pair of assists, while playing at plus-6 ... shared the Greg Moss Hard Hat Award with teammate Tyler Brenner, given to a player who performs at a high level with little fanfare ... recorded his first point in 55 games, with a first period assist in a 4-2 win over Mercyhurst ... recorded an assist in a 4-1 win over Canisius ... dished out two assists in 25 Atlantic Hockey Association contests ... fired a career-best five shots in game two of the AHA quarterfinals against American International, a 5-1 win ... Tigers were 2-0-0 when he recorded a point ... named to the AHA All-Academic Team.
- ▶ **2009-10:** Defensive stalwart played in 32 games and was plus-7 ... was plus-2 in a 4-0 win over American International ... helped lead Tiger defense to a team-record eight shutouts and fourth best goals against average in all of Division I ... appeared in 21 AHA contests ... earned AHA All-Academic Team honors ... named to the Empire 8 President's List for maintaining a 3.75 grade-
- **2008-09:** Appeared in 16 games ... among team leaders with a plus-9 ... recorded his first collegiate point on Brennan Sarazin's game-winning goal in the third period of a 6-3 win over Army ... was a plus-3 in RIT's wild 9-5 win over Holy Cross in the decisive game three of the AHA Quarterfinals ... represented Team Israel at the 2009 Division II International Ice Hockey Federation World Championships in Novi Sad, Serbia, April 7 to April 13 ... led all Israeli defensemen with a goal and two assists in five games ... named his team's most outstanding player against Iceland ... named to the AHA All-Academic team.
- **Before RIT:** Played four seasons for the Stouffville Spirit of the Ontario Provincial Junior Hockey League (OPJHL) ... scored four goals and added 26 assists for 30 points in 40 regular season games, and served as an assistant captain in 2007-08 ... led the Spirit to a 31-13-5 mark ... played in 135 regular season games and 56 playoff contests over three seasons with Stouffville ... part of Team Canada East that played in British Columbia.
- ▶ **Personal:** Environmental sustainability major ... attended Thornhill Secondary School ... born Aug. 9, 1988, in Natanya, Israel ... son of Zeev and Rakela Spivak ... has four brothers, Gad, Nir, Aaron, and Michael ... favorite NHL player is Shea Weber of the Nashville Predators ... favorite NHL team is the Toronto Maple Leafs ... favorite TV show is Rescue Me ... enjoys traveling and playing basketball ... favorite food is sushi ... would like to be an environmental researcher in 10 years ... favorite movie is A Knight's Tale ... historic figure he would most like to meet is Henry V ... favorite recording artist is DJ Tiesto ... would like to have a superhero power of time travelling ... favorite personal hockey moment was going to the Frozen Four in 2010 ... would like to vacation in Thailand.

Career Highs

Goals: 0

Assists: 1, three times, most recently, Dec. 17, 2010 vs. Canisius Points: 1, three times, most recently, Dec. 17, 2010 vs. Canisius

Plus/Minus: +3, March 15, 2009 vs. Holy Cross

Shots: 5, Feb. 11, 2011 vs. Canisius

Penalty Minutes: 15, Nov. 27, 2010 vs. Sacred Heart

"Daniel is coming off of a breakout season, and we feel we have one of the top defensive defensemen in our league. He is an extremely strong and physical defender, who always puts the team first. He is a great example of what a team player is, and was voted captain by his peers." — Coach Wilson

Chris Saracino - Captain


Defense, Junior, 5-10, 190, St. Louis, Mo. (Business)





Atlantic Hockey Season Statistics									
r G	iP G	à	A F	Pts. F	PIM				
-10	26	2	4	6	12				
-11	27	5	11	16	38				
eer 5	53	7	15	22	50				
)	er G 9-10 9-11	er GP G 9-10 26 9-11 27	GP G 0-10 26 2 0-11 27 5	r GP G A F 0-10 26 2 4 0-11 27 5 11	r GP G A Pts. F 0-10 26 2 4 6 0-11 27 5 11 16				

Career vs. Atlan	ntic Hockey C	Opponents	6			
Team	GP	G	Α	Pts.	PIM	
Air Force	7	1	1	2	2	
AIC	5	0	3	3	6	
Army	6	0	1	1	0	
Bentley	4	0	1	1	4	
Canisius	6	0	1	1	4	
Connecticut	9	0	3	3	12	
Holy Cross	6	2	1	3	8	
Mercyhurst	5	1	4	5	2	
Niagara	4	1	1	2	0	
Robert Morris	3	1	0	1	0	
Sacred Heart	6	1	4	5	16	



- ▶ **2010-11:** Earned All-Atlantic Hockey Association second team honors ... appeared in 37 games, leading all Tiger defensemen with five goals, 15 assists, and 20 points ... among the national leaders with a plus-28 rating ... recorded the second best plus-minus rating in Division I team history ... named the winner of the Tim Cordick Award, given to the top RIT defenseman, as voted on by the coaching staff ... named the RIT Male Athlete of the Week, Nov. 1 ... tied for third on the squad with 12 power-play points (3-9-12) ... recorded a sixgame point-scoring streak (2-4-6), Feb. 13 to March 12 ... scored a power-play goal with 1:48 left and recorded the primary assist on Taylor McReynolds' gametying goal with 29 seconds left in regulation, lifting RIT to a 3-3 draw against Sacred Heart ... set a career-high with three points (1-2-3) in that contest ... tied a career-high with a plus-3 rating in a 6-1 win over Sacred Heart ... finished the season with 11 points (4-7-11) and was plus-12 over his last 14 games ... was plus-14 over a 12-game stretch, Nov. 26 to Jan. 14 ... Tigers were 8-3-6 when he recorded a point..
- **2009-10:** Appeared in 39 games ... tallied 12 points on two goals and 10 assists and was plus-8 ... recorded his first career point, an assist in his first game against Colgate ... scored his first career goal and added an assist in a 3-2 win over Mercyhurst ... dished out a season-high two assists in the AHA victory over Sacred Heart ... scored RIT's lone goal in a 1-1 draw at Holy Cross ... tallied six points (2-4-6) and was plus-14 in 26 AHA contests ... recorded a point in 10 games ... Tigers were 7-2-1 in those contests ... earned AHA All-Academic Team honors ... named to the Empire 8 President's List for maintaining a 3.75 grade-point average.
- **Before RIT:** Played two seasons with the Green Bay Gamblers of the United States Hockey League (USHL) ... led the Gamblers to the 2008-09 Anderson Cup for the first time in 12 years ... played in 47 games for the Gamblers in 2008-09, recording seven goals and 14 assists for 21 points, while playing at a plus-21 ... played for current RIT Assistant Coach Dave Insalaco and was a teammate of current Tigers Cameron Burt and Taylor McReynolds in Green Bay.
- ▶ **Personal:** Business major ... attended Christian Brothers College High School ... born Jan. 20, 1989, in St. Louis, Mo. ... son of Chris and Joan Saracino ... has two brothers, Nicholas and John Paul, and one sister, Natalie ... hobbies include playing golf, softball, and fishing ... favorite actor is Will Ferrell ... favorite NHL player is Chris Pronger of the Philadelphia Flyers ... favorite NHL team is the St. Louis Blues ... favorite movie is Step Brothers ... would like to be a lawyer in 10 years ... enjoys country music ... would like to vacation in South America ... favorite TV show is *How I Met Your Mother* ... would choose Mark Wahlberg to play him in a biopic ... superhero power he would like most is to be able to read people's minds ... would like to meet George Washington.

Goals: 1, seven times, most recently, Feb. 25, 2011 vs. Niagara Assists: 2, three times, most recently, Jan. 29, 2011 vs. Mercyhurst

Points: 3, Nov. 27, 2010 vs. Sacred Heart **Plus/Minus:** +3, Nov. 6, 2009 vs. Army

Shots: 8, Feb. 19, 2011 at Robert Morris

Penalty Minutes: 12, Nov. 27, 2010 vs. Sacred Heart

"Chris enjoyed a breakout season last year. His game really improved from an offensive standpoint, but we can also count on him to be a hard-nosed defensive defenseman and lead us into the many physical battles we will face during the course of the season." — Coach Wilson

Cameron Burt

Forward, Senior, 5-11, 180, Detroit, Mich. (Business)





2010-11	33	6	22	28	52		
Career	109	35	70	105	128		
Atlantic Hockey Season Statistics							
rudino riodito, oc	acon clane	71.00					
Year	GP	G	Α	Pts.	PIM		
			A 12	Pts. 21	PIM 20		
Year	GP	G					

16 31

Career vs. Atla	antic Hockey C	Opponent	S		
Team	GP	G	Α	Pts.	PIM
Air Force	11	2	7	9	10
AIC	8	4	4	8	6
Army	9	3	10	13	0
Bentley	5	2	3	5	6
Canisius	7	2	6	8	26
Connecticut	8	2	3	5	8
Holy Cross	12	6	5	11	8
Mercyhurst	8	4	4	8	12
Niagara	4	0	2	2	20
Robert Morris	3	1	1	2	2
Sacred Heart	11	4	18	22	32
			1		



- ▶ **Career:** Became the fourth Tiger to record 100 points at the Division I level ... fourth at RIT with 105 points ... fifth with 70 assists ... sixth with 35 goals ... seventh with 14 power-play goals.
- ▶ **2010-11:** Third on the squad in assists with 22 in 33 games... recorded an eight-game point-scoring streak (3-8-11), Oct. 29 to Dec. 11 ... scored his 100th career point, recording the game-winning goal in a 3-0 win over Canisius ... scored his first collegiate shorthanded goal in a 4-2 win over Mercyhurst ... tallied 14 points (4-10-14) during his first 12 games of the season ... recorded 21 points in 23 Atlantic Hockey Association games ... tallied five multiple-point contests ... Tigers were 14-4-5 when he recorded a point.
- ▶ **2009-10:** Named the AHA Most Valuable Player after tying an RIT Division I single-game record with five points (1-4-5) in the AHA Championship win over Sacred Heart ... scored the game-winning goal in a 2-1 win over Denver in the NCAA East Regional semifinal ... named to the NCAA East Regional All-Tournament Team ... earned All-AHA third team honors ... tied for 20th nationally in points ... led RIT in scoring with 16 goals and 47 points ... led RIT with nine power-play tallies ... 47 points are second most in a single-season for RIT at the Division I level ... tied for second at the DI level with 31 assists ... AHA Player of the Month in February ... named AHA Player of the Week, March 22 ... set a career-high with four assists in wins over Army and Sacred Heart ... ended the season with 29 points (7-22-29) over his final 16 games ... led RIT with 11 points in the postseason ... Tigers were 22-5-0 when he recorded a point ... tallied 11 multiple-point outings, including six with at least three points ... won 352 face-offs.
- **2008-09:** Scored 13 goals to go along with 17 assists for 30 points, while playing at a plus-11 ... two-time AHA Rookie of the Week, Feb. 8 and March 23 ... recorded his first collegiate point against Clarkson ... scored his first collegiate goal against Sacred Heart ... set season highs with two goals and three points in the AHA Semifinal against Mercyhurst ... led RIT with 257 face-off wins ... ended the season with 17 points (6-11-17) over his last 12 games ... recorded a point in 20 games ... tallied nine multiple-point efforts.
- ▶ **Before RIT:** Played for the Green Bay Gamblers of the United States Hockey League (USHL) in 2007-08 ... played for current RIT assistant coach Dave Insalaco and was a teammate of Taylor McReynolds.
- ▶ **Personal:** Business major ... attended Communication and Media Arts High School ... born Feb. 9, 1987, in Detroit, Mich. ... son of Ernest and Montina Burt ... has one brother, Brandon, and one sister, Cassie ... hobbies include playing Phase 10 and golf ... favorite NHL team is the Detroit Red Wings ... favorite actor is Dave Chapelle ... favorite TV show is Entourage ... would want Samuel L. Jackson to play him in a biopic ... favorite movie is *Snakes on a Plane* ... enjoys the music of Wiz Khalifa ... would like to visit Bora Bora.

Career Highs

Goals: 2, four times, most recently Jan. 30, 2010 vs. Bentley

Assists: 4, twice, most recently March 20, 2010 vs. Sacred Heart

Points: 5, March 20, 2010 vs. Sacred Heart

Plus/Minus: +3, twice, most recently March 20, 2010 vs. Sacred Heart

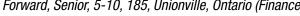
Shots: 8, Oct. 16, 2009 at St. Lawrence

Penalty Minutes: 14, twice, most recently Feb. 26, 2011 at Niagara

"Cameron is coming off of a subpar season by his standards, but we look for him to get back to the success he enjoyed in 2009-10. He is a very skilled player and has the ability to dominate in our league." — Coach Wilson

Mark Cornacchia

Forward, Senior, 5-10, 185, Unionville, Ontario (Finance)





Season Statistics					
Year	GP	G	Α	Pts.	PIM
2008-09	15	0	1	1	4
2009-10	39	7	7	14	39
2010-11	35	3	7	10	8
Career	89	10	15	25	51

Atlantic Hockey Season Statistics							
Year	GP	G	Α	Pts.	PIM		
2008-09	11	0	1	1	2		
2009-10	26	6	5	11	20		
2010-11	26	2	5	7	8		
Career	63	8	11	19	30		

Career vs. Atlant	ic Hockey (Opponents	;			
Team	GP	G	Α	Pts.	PIM	
Air Force	9	0	1	1	4	
AIC	6	1	3	4	0	
Army	8	0	2	2	0	
Bentley	4	2	1	3	0	
Canisius	7	2	3	5	4	
Connecticut	8	2	1	3	16	
Holy Cross	6	0	1	1	2	
Mercyhurst	7	0	0	0	2	
Niagara	5	0	0	0	2	
Robert Morris	3	0	1	1	0	
Sacred Heart	8	3	1	4	0	



- **2010-11:** Appeared in 35 contests ... recorded 10 points on three goals and seven assists ... chipped in seven assists for 13 points ... scored a shorthanded goal and added an assist in a 6-1 win over Sacred Heart ... had a three-game point-scoring streak, Jan. 8 to Jan. 15 ... was plus-2 in a 4-2 win over Connecticut in the Atlantic Hockey Association semifinal ... tallied a goal and an assist in four postseason games ... scored in a 4-1 win over Bentley ... recorded seven points (2-5-7) in 26 AHA games ... Tigers were 7-1-1 when he recorded a point ... earned AHA All-Academic Team honors.
- ▶ 2009-10: Named the NCAA Elite 88 Award Winner for Academic Excellence ... RIT's Green B. Williams Award winner with team's highest grade-point average ... scored his first collegiate goal in a 6-2 win over Connecticut ... scored what proved to be the game-winning, shorthanded goal in the AHA Championship ... tied a Tiger Division I single-season record and was tied for third nationally with three shorthanded goals ... scored a game-winning shorthanded goal in a 4-0 win over Connecticut ... also scored a shorthanded goal in a win over Canisius ... recorded a career-best three points on a goal and two assists and was plus-3 in an 8-0 win over Canisius ... led RIT by winning 58.4 percent of his face-offs (286-for-490) taken ... Tigers were 11-1-0 when he recorded a point ... earned AHA All-Academic Team honors ... named to the Empire 8 President's List for maintaining a 3.75 GPA.
- ▶ 2008-09: Played in 15 games ... made his collegiate debut in the seasonopening contest at Bowling Green ... won 52.5 percent of face-offs taken (53for-101) ... fired 10 shots on goal ... recorded his first collegiate assist in a 6-1 win over American International ... named to the AHA All-Academic team.
- ▶ **Before RIT:** Played for the Markham Waxers of the Ontario Provincial Junior Hockey League (OPJHL) in 2007-08 ... led Markham to the South East Conference Championship and OPJHL finals ... tied for the team lead with 73 points (30-43-73) in 48 games ... added 23 points in 23 playoff games ... scored 67 goals and added 92 assists for 159 points in 139 games from 2005-08 ... selected to the 2007-08 OPJHL South East All-Star Team.
- ▶ **Personal:** Finance major ... attended Markham Secondary School ... born March 22, 1988, in Markham, Ontario ... son of Rick and Margaret Cornacchia ... has one sister, Cara ... father Rick was the Head Coach of the OHL's Oshawa Generals, leading the team to the 1990 Memorial Cup ... also coached the Canadian National Junior team ... hobbies include snowboarding, golf, and playing Call of Duty ... favorite athlete is Green Bay Packers quarterback Aaron Rodgers ... favorite NHL team is the Toronto Maple Leafs ... favorite actor is Paul Rudd ... Advanced Corporate Planning is his favorite class at RIT ... favorite food is sushi ... would like to vacation in Bora Bora ... favorite TV shows are is Entourage and How I Met Your Mother ... favorite movie is The Hangover ... favorite music groups are Mute Math and Swedish House Mafia ... pet peeve is bad clothing styles.

Goals: 1, 10 times, most recently March 11, 2011 vs. AIC

Assists: 2, Feb. 26, 2010 vs. Canisius Points: 3, Feb. 26, 2010 vs. Canisius

Plus/Minus: +3, Feb. 26, 2010 vs. Canisius

Shots: 4, three times, most recently Dec. 17, 2010 vs. Canisius

Penalty Minutes: 12, Jan. 16, 2010 at Connecticut

"Mark is someone who we have depended on as a key penalty killer and in defensive situations. We know Mark can contribute offensively and look forward to him having a breakout season." — Coach Wilson

Trevor Eckenswiller

Defense, Senior, 6-0, 185, Lions Head, Ontario (Biomedical Sciences)



Season Statistics					
Year	GP	G	Α	Pts.	PIM
2008-09	29	1	8	9	38
2009-10	13	0	3	3	6
2010-11	28	0	8	8	26
Career	70	1	19	20	70

Atlantic Hockey	Atlantic Hockey Season Statistics								
Year	GP	G	Α	Pts.	PIM				
2008-09	23	1	8	9	34				
2009-10	10	0	3	3	4				
2010-11	19	0	6	6	14				
Career	52	1	17	18	52				

Caroor vo. / talaintio		ppononto				
Team	GP	G	Α	Pts.	PIM	
Air Force	10	0	3	3	0	
AIC	5	0	0	0	2	
Army	6	0	2	2	4	
Bentley	2	0	1	1	2	
Canisius	4	1	2	3	6	
Connecticut	7	0	2	2	4	
Holy Cross	5	0	1	1	4	
Mercyhurst	6	0	2	2	20	
Niagara	4	0	1	1	0	
Robert Morris	2	0	0	0	2	
Sacred Heart	6	0	3	3	8	

- **2010-11:** Appeared in 28 games, recording eight points, while playing at a plus-14 clip ... had an assist in three straight games, Feb. 5 to Feb. 13 ... tied a career-high by playing at a plus-2 in four different games ... dished out an assist and was plus-2 in a 4-2 win over Connecticut in the Atlantic Hockey Association semifinal ... dished out six assists and was plus-12 in 19 AHA contests ... tallied five assists and was plus-7 over the final 10 games ... finished as a minus player in just three games ... Tigers were 4-1-3 when he recorded a point ... one of three Tigers (Sean Murphy and Chris Haltigin) who earned AHA Academic All-Star honors ... earned AHA All-Academic Team honors.
- **2009-10:** Played in 13 games before suffering a season-ending injury ... recorded three assists ... dished out his first assist of the year at Air Force ... also assisted on goals at Mercyhurst and against Sacred Heart ... Tigers were 2-1-0 when he recorded a point ... Tigers won last eight games he played in ... earned AHA All-Academic Team honors.
- ▶ **2008-09:** Appeared in 29 games ... made his collegiate debut in the season opening game at Bowling Green ... recorded a plus-8 ... recorded his first collegiate point on a goal by Cameron Burt at Sacred Heart ... fired three shots against St. Lawrence at Blue Cross Arena ... scored his first collegiate goal late in the first period of a 5-2 win at Canisius ... was a plus-2 in four different contests ... named to the Atlantic Hockey Association All-Academic team.
- **Before RIT:** Played alongside current Tiger Chris Haltigin for the Oakville Blades of the Ontario Provincial Junior Hockey League (OPJHL) ... recorded 29 points (8-21-29) in just 36 regular season games before an injury cut his season short in 2007-08 ... assistant captain ... helped lead Oakville to a 39-6-4 mark and the OPJHL Championship ... team won the Dudley Hewitt Cup and earned a trip to Ontario's Royal Bank Cup ... named Oakville's best defenseman in 2006-07 and 2007-08.
- **Personal:** Biomedical sciences major ... attended St. Michael's Secondary School ... born Jan. 31, 1988, in Wiarton, Ontario ... son of Wayne and Janice Eckenswiller ... has one brother, Rory, and one sister, Chantelle ... favorite NHL player is Chris Tanev of the Vancouver Canucks ... favorite NHL team is the Toronto Maple Leafs ... favorite class at RIT is Gross Anatomy ... favorite food is steak ... would like to be a doctor in 10 years ... would like to have the superhero strength of flying ... enjoys fishing and hiking ... favorite TV show is Wilfred ... favorite movie is Ace Ventura, Pet Detective ... would like to visit Cabo San Lucas ... favorite music performer is the Zac Brown Band ... would like meet Wayne Gretzky... favorite actor is Jim Carrey.

Career Highs

Goals: 1, Jan. 22, 2009 at Canisius

Assists: 1, 19 times, most recently March 18, 2011 vs. UCONN Points: 1, 30 times, most recently March 18, 2011 vs. UCONN

Plus/Minus: +2, nine times, most recently March 18, 2011 vs. UCONN

Shots: 3, five times, most recently March 11, 2011 vs. AIC

Penalty Minutes: 12, Dec. 12, 2008 vs. Mercyhurst

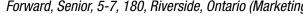
"Trevor bounced back from an injury to re-establish himself as a top defenseman on our team. His skating ability, and leadership will provide us great experience on our blue-line. We will lean on him to get us through our tough schedule."

Coach Wilson

Scott Knowles

Shane Madolora

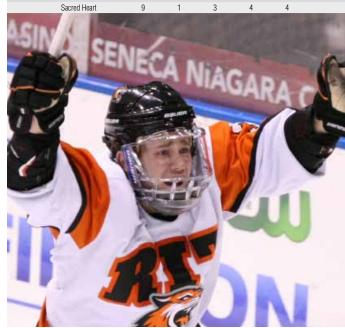
Forward, Senior, 5-7, 180, Riverside, Ontario (Marketing)





Atlantic Hocke	ey Season Stat	tistics				
Year	GP	G	Α	Pts.	PIM	
2008-09	17	1	3	4	2	
2009-10	26	4	10	14	4	
2010-11	24	4	6	10	4	
Career	67	9	19	28	10	

Team GP G A Pts. PIM	
Air Force 6 0 3 3 2	
AIC 7 3 1 4 4	
Army 9 3 3 6 2	
Bentley 4 0 1 1 0	
Canisius 7 1 3 4 2	
Connecticut 10 3 2 5 2	
Holy Cross 9 1 2 3 2	
Mercyhurst 7 0 0 0 0	
Niagara 3 0 1 1 0	
Robert Morris 3 0 0 0 0	
Sacred Heart 9 1 3 4 4	



- **2010-11:** Recorded a career-best total of six goals in 35 games ... led the squad with three shorthanded goals, tied for the most in one season at the Division I level at RIT ... tied for the lead in Atlantic Hockey Association and fifth overall nationally in shorthanded goals ... shared RIT's Green B. Williams Award for academic excellence with teammate Chris Haltigin ... tied a careerhigh two assists at Air Force ... scored the game-winning goal in a 6-2 win over Connecticut ... scored a shorthanded goal in a 1-1 tie at Army ... tallied two goals in four postseason games ... Tigers were 8-2-2 when he recorded a point ... earned AHA All-Academic Team honors.
- **2009-10:** Played in all 38 games, chipping in with career-best totals of 12 assists and 17 points ... enjoyed a breakout game with three points on two goals and an assist, while playing a plus-3 in a 6-1 win over Army ... recorded six points (1-5-6) and was plus-7 during a five-game point scoring streak, Feb. 20 to March 13 ... plus-11 overall ... dished out a career-best two assists in a 5-4 win over Canisius \dots scored a goal and added an assist at Sacred Heart \dots Tigers were 10-3-0 when he scored a point ... recorded three multiple-point efforts ... earned AHA All-Academic Team honors.
- **2008-09:** Scored a goal and added five assists for six points in 21 games ... made his collegiate debut in the season opener against Bowling Green ... recorded his first collegiate assist the following evening in a 2-1 win over Western Michigan ... scored his first collegiate goal in a 7-4 win over Connecticut ... dished out a season-high two assists in a 5-2 win over Holy Cross ... named to Empire 8 President's List for maintaining a 3.75 grade-point average ... named to the AHA All-Academic team.
- ▶ **Before RIT:** Played for the Surrey Eagles of the British Columbia Hockey League (BCHL) in 2007-08 ... led Surrey to a 33-23-4 record ... finished fourth overall in the league with 90 points on 26 goals and 64 assists in 60 games ... the 64 assists were third in the league ... team MVP ... played in the 2007-08 BCHL All-Star Game ... was the leading vote-getter among all players to play in the All-Star Game ... added 49 points in 57 games during the 2006-07 season.
- **Personal:** Marketing major ... attended F.J. Brennan Secondary School ... born March 27, 1987, in Windsor, Ontario ... son of Ken and Nancy Knowles ... has one brother, Shawn ... hobbies include golf, softball, working out, and traveling ... favorite NHL players are Ryan Wilson of the Colorado Avalanche and Chris Tanev of the Vancouver Canucks ... favorite NHL team is the Toronto Maple Leafs ... Calculus is his favorite class ... ideal meal would be sushi, steak. and potatoes ... would like to vacation in Australia ... favorite TV show is Entourage... favorite movie is Old School ... favorite music groups are O.A.R. and Eminem ... favorite actor is Matt Damon ... favorite sports moment was arriving back at RIT after beating New Hampshire in the NCAA East Regional Final to see 1,000 fans waiting to greet the team.

Goals: 2, Nov. 6, 2009 vs. Army

Assists: 2, three times, most recently Nov. 7, 2010 at Air Force

Points: 3, Nov. 6, 2009 vs. Army

Plus/Minus: +3, Nov. 6, 2009 vs. Army Shots: 8, Dec. 10, 2010 at Mercyhurst

Penalty Minutes: 5, Jan. 1, 2010 at Minnesota State

"Scott continues to be one of our hardest working players both on and off the ice. He is very conscientious and we are looking for him to have a breakout senior season." - Coach Wilson

Goaltender, Senior, 5-10, 175, Salinas, Calif. (Business Management)



				9 W		
GP	MIN	GA	SVS	SV%	GAA	RECORD
5	192	9	90	.909	2.81	1-2-0
28	1675	54	781	.935	1.93	17-3-7
33	1867	63	871	.933	2.02	18-5-7
	5 28	5 192 28 1675	5 192 9 28 1675 54	5 192 9 90 28 1675 54 781	5 192 9 90 .909 28 1675 54 781 .935	5 192 9 90 .909 2.81 28 1675 54 781 .935 1.93

Atlantic Hocke	y Season	Statistics					
Year	GP	MIN	GA	svs	SV%	GAA	RECORD
2009-10	3	130	5	57	.919	2.31	1-1-0
2010-11	22	1352	44	630	.935	1.95	14-2-6
Career	25	1482	49	687	.933	1.98	15-3-6

Team	GP	MIN	GA	SVS	SV%	GAA	RECORD
Air Force	3	186	6	70	.921	1.94	1-1-1
AIC	3	180	1	77	.987	0.33	3-0-0
Army	2	125	3	84	.966	1.44	1-0-1
Bentley	2	124	4	54	.931	1.94	1-0-1
Canisius	3	179	1	64	.985	0.34	3-0-0
Connecticut	4	190	7	101	.935	2.21	2-1-0
Holy Cross	2	125	3	59	.952	1.44	1-0-1
Mercyhurst	2	120	4	66	.943	2.00	2-0-0
Niagara	2	125	7	54	.885	3.36	0-1-1
Robert Morris	3	183	10	91	.901	3.28	2-1-0
Sacred Heart	2	120	4	46	.920	2.00	2-0-0



- ▶ **2010-11:** Named an Inside College Hockey (INCH) Second Team All-American ... Atlantic Hockey Association Goaltender of the Year ... earned All-AHA first team honors ... two-time AHA Goaltender of the Month (Dec., 2010, Jan. 2011) ... named the INCH Player of the Week and USCHO.com First Star, Feb. 14 ... five-time AHA Goaltender of the Week, Dec. 6, Jan. 10, Jan. 24, Feb. 14, March 15 ... two-time RIT Male Athlete of the Week, Jan. 10, Feb. 14 ... appeared in 28 contests ... started the final 18 games of the season ... led the nation with a .935 save percentage ... tied for the national lead with six shutouts ... third nationally with a 1.93 goals against average, and fourth in winning percentage (.759) ... set RIT single-season records for lowest goals against average, and highest save percentage ... made 781 saves, fourth most in one season at RIT ... started the season with a 20-game unbeaten streak (14-0-6) ... six shutouts tied for the RIT Division I single-season mark ... led all AHA goaltenders in wins (14), goals against average (1.95), save percentage (.935), and winning percentage (.773) in league play ... was 3-1 with a 1.01 goals against average, and .969 save percentage in four postseason games ... picked up his first collegiate shutout, stopping all 16 shots he faced in a 4-0 win over American International ... recorded back-to-back shutouts over Canisius ... also recorded regular season shutouts against Holy Cross and Air Force ... stopped all 28 shots he faced to earn a shutout in his first postseason game, a 5-0 blanking of American International ... stopped a career-high 46 shots in a 5-2 win over Army ... had a season-best shutout streak of 145:30, Feb. 5 to Feb. 19 ... allowed one goal or fewer in 13 starts ... recorded his first collegiate assist on Greg Noyes' game-winning goal at Mercyhurst.
- **2009-10:** Appeared in five games ... made his collegiate debut stopping six shots in just over 10 minutes of play in a 7-0 win over Connecticut ... made his first collegiate start and earned his first win, stopping 24 shots in a 5-3 win over Sacred Heart ... stopped a season-high 33 shots at Minnesota State ... played 2:33 in the Frozen Four loss to Wisconsin.
- **Before RIT:** Enrolled at RIT for the Spring 2009 Quarter ... helped the Omaha Lancers of the United States Hockey League (USHL) win the Clark Cup Championship in 2008 ... posted an 11-4-2 record with a 2.41 goals against average and .914 save percentage ... played for the Fairbanks Ice Dogs and St. Louis Bandits of the North American Hockey League in 2006-07 ... helped St. Louis win the Robertson Cup in 2006-07.
- ▶ **Personal:** Business management major ... attended Salinas Everett Alvarez High School ... born Jan. 9, 1987, in Salinas, Calif. ... son of Andy and Kim Madolora ... first player from Salinas to play Division I ice hockey ... favorite RIT class is Global Business ... hobbies include skimboarding, longboarding, and golf ... favorite NHL player is Marty Turco ... favorite NHL team is the San Jose Sharks ... enjoys ribeye steak and food from In-N-Out Burger ... favorite movie is Old School ... favorite video game is Blades of Steel for Nintendo ... favorite music group is Happy Body Slow Brain ... would like to vacation in Hawaii ... favorite TV show is Entourage ... enjoys listening to Heart of a Champion by Nelly before games.

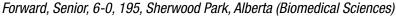
Career Highs

Saves: 46, Jan, 8, 2011 at Army

Shutouts: 6, Most recently March 11, 2011 vs. American International

"Shane had an outstanding season for us, leading the country in save percentage. He will return as our No. 1 goalie and we look for him to be one of the top returning goalies in our league." — Coach Wilson

Taylor McReynolds





Season Statistics						
Year	GP	G	Α	Pts.	PIM	
2008-09	28	2	3	5	61	
2009-10	38	3	3	6	62	
2010-11	35	3	11	14	138	
Career	101	8	17	25	261	

Atlantic Hockey Season Statistics								
Year	GP	G	Α	Pts.	PIM			
2008-09	19	2	2	4	32			
2009-10	26	2	3	5	50			
2010-11	24	2	7	9	92			
Career	69	6	12	18	174			

Career vs. Atlan	tic Hockey (Opponents				
Team	GP	G	Α	Pts.	PIM	
Air Force	10	0	1	1	14	
AIC	5	0	1	1	38	
Army	9	0	2	2	18	
Bentley	6	0	0	0	13	
Canisius	5	0	1	1	16	
Connecticut	11	1	4	5	44	
Holy Cross	11	2	1	3	29	
Mercyhurst	8	2	1	3	19	
Niagara	5	0	1	1	4	
Robert Morris	3	0	1	1	4	
Sacred Heart	9	1	0	1	21	



- ▶ **Career:** RIT's all-time leader with 261 penalty minutes.
- ▶ **2010-11:** Played in 35 games ... led all of Division I and set the RIT singleseason record with 138 penalty minutes ... dished out a career-high two assists and was plus-2 against Nebraska-Omaha ... scored a goal, dished out an assist, and was plus-3 in a 5-3 win over Connecticut ... scored the game-tying goal with 29 seconds left in regulation, lifting RIT to a 3-3 draw against Sacred Heart ... tallied nine points (2-7-9) with 92 penalty minutes, and was plus-6 in 24 Atlantic Hockey Association games ... tallied seven points (2-5-7) over an eightgame span, Oct. 29 to Nov. 27 ... Tigers were 6-3-3 when he recorded a point ... earned AHA All-Academic Team honors.
- **2009-10:** Won RIT's Greg Moss Hard Hat Award ... recorded six points on three goals and three assists in 38 games ... second on the squad with 62 penalty minutes ... scored RIT's first goal of the season, 2:54 into the game in the season opener against Colgate ... also scored goals in separate games against Holy Cross ... was plus-3 with an assist in an 8-0 win over Canisius ... scored five points (2-3-5) in 26 Atlantic Hockey Association contests ... missed 10 games due to injury ... recorded a point in six games ... RIT was 5-1-0 in those contests ... earned AHA All-Academic Team honors.
- **2008-09:** Led RIT with 61 penalty minutes in 28 games ... scored two goals and added three assists ... recorded four points (2-2-4) in 19 AHA games ... won 66 of 123 face-offs (53.7 percent) ... made his collegiate debut against Bowling Green ... recorded his first collegiate point, an assist in the home opener against Clarkson ... scored his first collegiate goal early in the second period of a 6-2 victory over Mercyhurst ... added a goal in a 5-3 win over the Lakers the following evening ... RIT was 4-1-0 when he scored a point.
- ▶ **Before RIT:** Played for the Green Bay Gamblers of the United States Hockey League (USHL) ... scored nine goals and added nine assists to go along with 141 penalty minutes in 57 games in 2007-08 ... tallied nine goals and racked up 200 penalty minutes in 52 contests in 2006-07 ... played for current RIT Assistant Coach Dave Insalaco and was a teammate of current Tigers Cameron Burt and Chris Saracino in Green Bay.
- ▶ **Personal:** Biomedical sciences major ... attended Salisbury Composite High School ... born Feb. 2, 1987, in Edmonton, Alberta ... son of David and Susan McReynolds ... has one brother, Hayden, and two sisters, Michelle and Madison ... enjoys playing Call of Duty, hiking, and golfing ... favorite NHL player is former Detroit Red Wing legend Steve Yzerman ... favorite NHL team is the Edmonton Oilers ... favorite actor is Matt Damon ... ideal meal is sushi and french fries ... favorite movie is *Inception* ... favorite music group is City and Color ... would like to vacation in Rio de Janeiro, Brazil ... would like to be working in the medical field in 10 years ... favorite TV show is Scrubs ... would have Ryan Reynolds play him in a biopic.

Career Highs

Goals: 1, eight times, most recently Jan. 1, 2011 vs. Merrimack Assists: 2, Oct. 9, 2010 at Nebraska-Omaha Points: 2, Twice, most recently Nov. 13, 2010 vs. UCONN Plus/Minus: +3, twice, most recently Nov. 13, 2010 vs. UCONN Shots: 5, twice, most recently March 19, 2011 vs. AFA Penalty Minutes: 19, March 14, 2009 vs. Holy Cross

"Taylor's game continues to get better in all situations. He has been used primarily as a penalty killer and brings a much needed physical role to our team. Taylor gives our team a lot of confidence." — Coach Wilson

Adam Hartley

Forward, Junior, 6-3, 200, West Vancouver, British Columbia (Business Management)



			- /		100	113/ 118
Season Statist	ics					
Year	GP	G	Α	Pts.	PIM	
2009-10	41	8	10	18	34	
2010-11	36	11	14	25	37	
Career	77	19	24	43	71	

Atlantic Hockey	Atlantic Hockey Season Statistics									
Year	GP	G	Α	Pts.	PIM					
2009-10	28	6	7	13	26					
2010-11	26	7	11	18	29					
Career	54	13	18	31	55					

Career vs. Atlantic						
Team	GP	G	Α	Pts.	PIM	
Air Force	8	2	2	4	12	
AIC	5	1	1	2	2	
Army	6	0	1	1	0	
Bentley	4	1	2	3	4	
Canisius	6	1	5	6	19	
Connecticut	9	2	4	6	6	
Holy Cross	6	0	1	1	2	
Mercyhurst	5	3	1	4	4	
Niagara	3	0	0	0	6	
Robert Morris	3	0	2	2	0	
Sacred Heart	7	3	2	5	4	



- **2010-11:** Appeared in 36 games ... fifth on the team in scoring with 25 points (11-14-25) ... recorded career-highs in all three categories ... named the RIT Male Athlete of the Week, Nov. 1 ... earned Mutual of Omaha Stampede All-Tournament Team honors ... tallied two separate five-game point-scoring streaks, Oct. 29 to Nov. 13 and Jan. 29 to Feb. 13 ... scored the game-winning power-play goal with 2:53 left in overtime, lifting RIT to a dramatic, 1-0 win over Air Force ... scored a career-high two power-play goals, including the game-winner with 5:46 left in regulation, lifting the Tigers to a 5-3 win at No. 14 Cornell ... dished out two assists, including the primary helper on Adam Mitchell's overtime game-winner and was plus-2 in a 3-2 win over Robert Morris ... opened the season with 14 points (7-7-14) over his first 13 games ... led RIT with 308 face-off wins and a .560 face-off winning percentage ... second on the team with seven power-play goals ... tallied 18 points (7-11-18) in 26 AHA contests ... had seven multiple-point outings ... Tigers were 11-3-4 when he recorded a point.
- ▶ **2009-10:** Played in all 41 games ... second among all Tiger rookies with eight goals, 18 points, and a plus-15 ... recorded seven points (3-4-7) during a four-game point-scoring streak, Feb. 26 to March 13 ... two-time AHA Rookie of the Week, March 1 and March 15 ... tallied a career-best three points (1-2-3) in a 5-4 win over Canisius ... tallied three game-winning goals, tied for second most on the squad ... scored his first collegiate goal in his second game against St. Lawrence ... made his collegiate debut in the season opener against Colgate ... scored two power-play goals, both of which were game-winners ... won 57.8 percent (218-of-377) of face-offs taken, second best on the squad ... recorded 13 points (6-7-13) and was plus-10 in 28 AHA contests ... Tigers were 10-4-0 in those contests ... tallied three multiple-point efforts ... earned AHA All-Academic Team honors.
- **Before RIT:** Played for the Surrey Eagles of the British Columbia Hockey League (BCHL) ... led Surrey with 28 goals, 35 assists, and 63 points in 2008-09 ... sixth in the league with 14 power-play goals and 13th overall with 63 points ... recorded 135 points (59-76-135) in 178 games over parts of four seasons in the BCHL ... was the Pacific International Junior Hockey League (PIJHL) Rookie of the Year and leading scorer in 2005-06.
- ▶ **Personal:** Business management major ... attended West Vancouver Secondary School ... born April 4, 1988, in St. Lucia ... son of Errol and Patricia Hartley ... has one brother, Adrien, and two sisters, Nicky and Lori ... favorite NHL player is Chris Tanev of the Vancouver Canucks ... favorite athlete is tennis standout Roger Federer ... enjoys Moe's Southwestern Grill ... favorite TV show is *Entourage* ... favorite movie is *Forrest Gump* ... favorite food is chicken ... would like to vacation in Thailand... favorite actor is Will Smith ... enjoys the music of Deadmau 5 ... pet peeve is people being impolite.

Career Highs

Goals: 2, Oct. 30, 2010 at Cornell

Assists: 2, four times, most recently, Jan. 15, 2011 vs. Bentley

Points: 3, Feb. 27, 2007 vs. Canisius

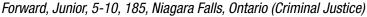
Plus/Minus: +2, 4 times, most recently Oct. 29, 2010 vs. Robert Morris

Shots: 6, Nov. 13, 2010 vs. UCONN

Penalty Minutes: 15, Dec. 17, 2010 vs. Canisius

"Adam is a very skilled forward who sometimes lacks consistency. We look forward to Adam putting his whole game together and should be one of the top forwards in our league." — Coach Wilson

Bryan Potts





ocason otalistics						
Year	GP	G	Α	Pts.	PIM	
2009-10	15	1	0	1	2	Ī
2010-11	14	3	3	6	4	
Career	29	4	3	7	6	

Atlantic Hockey Season Statistics								
Year	GP	G	Α	Pts.	PIM			
2009-10	11	1	0	1	2			
2010-11	7	2	2	4	0			
Career	18	3	2	5	2			

Career vs. Atlantic Hockey Opponents										
Team	GP	G	Α	Pts.	PIM					
Air Force	3	0	0	0	2					
AIC	5	1	1	2	0					
Army	2	0	0	0	0					
Bentley	0	0	0	0	0					
Canisius	1	0	0	0	0					
Connecticut	4	1	0	1	0					
Holy Cross	1	0	0	0	0					
Mercyhurst	1	0	0	0	0					
Niagara	2	0	1	1	0					
Robert Morris	1	2	1	3	0					
Sacred Heart	2	0	0	0	0					
Market Street	100		400			ACCUSE.				



- ▶ **2010-11:** Appeared in 14 contests ... played in RIT's final seven games ... recorded six points on three goals and three assists ... recorded career-highs of two goals and three points with five shots on goal at Robert Morris ... had six points over a five-game stretch, Feb. 19 to March 12 ... scored the gamewinning goal and was plus-2 in RIT's 5-0 win over American International in game one of the Atlantic Hockey Association quarterfinals ... added an assist in the following game, a 5-1 win over the Yellow Jackets ... also drew an assist in a 3-3 tie at Niagara ... tallied four points (2-2-4) in seven AHA contests ... Tigers were 2-1-1 when he recorded a point.
- ▶ **2009-10:** Appeared in 15 contests ... made his collegiate debut against St. Lawrence ... scored his first collegiate goal and was plus-2 in a 7-0 win over Connecticut ... that goal turned out to be the game-winner ... fired 19 shots on goal ... earned AHA All-Academic Team honors.
- **Before RIT:** Played for the Markham Waxers of the Ontario Provincial Junior Hockey League (OPJHL) ... tied for the OPJHL lead with 48 goals in 2008-09 ... added 26 assists for 74 points in just 51 games, leading Markham to a 36-15-2 mark ... fifth in the league with eight game winning goals and sixth with 16 power-play tallies ... recorded four hat-tricks, including a five-goal outburst against St. Michael's on Jan. 10 ... was a junior teammate of former Tiger defenseman Chris Tanev.
- ▶ **Personal:** Criminal justice major ... attended Niagara Falls-St. Michael's High School ... born July 27, 1989, in Niagara Falls, Ontario ... son of Dave and Karen Potts ... has one brother, Matthew, and two sisters, Amanda and Sarah ... enjoys playing tennis, golf, and basketball ... best hockey moment was going to the Frozen Four in 2010 ... favorite NHL player is Sidney Crosby of the Pittsburgh Penguins ... favorite team is the Toronto Maple Leafs ... favorite food is a rack of ribs ... favorite movie is *Inception* ... favorite TV show is *The* Simpsons ... would like to meet former Canadian Prime Minister Pierre Trudeau ... favorite music groups are Oasis and The Killers ... favorite actor is Leonardo DiCaprio ... would like to have Kevin Dillon play him in a biopic.

Career Highs

Goals: 2, Feb. 19, 2011 at Robert Morris

Assists: 1, three times, most recently March 12, 2011 vs. American International Points: 3, Feb. 19, 2011 at Robert Morris

Plus/Minus: +2, twice, most recently March 11, 2011 vs. American International

Shots: 5, Feb. 19, 2011 at Robert Morris

Penalty Minutes: 2, three times, most recently Oct. 30, 2010 at Cornell

"Bryan really showed what he is capable of during the second half of last season. He is a very skilled player who has a history of scoring goals in bunches. We hope he will build off last year's late season success.." — Coach Wilson

Jeff Smith

Forward, Junior, 6-0, 180, Spokane, Wash. (Biomedical Sciences)



Season Statistics								
Year	GP	G	Α	Pts.	PIM			
2009-10	22	2	5	7	17			
2010-11	18	3	1	4	6			
Career	40	5	6	11	23			

Atlantic Hockey Season Statistics									
Year	GP	G	Α	Pts.	PIM				
2009-10	14	1	3	4	15				
2010-11	11	2	0	2	6				
Career	25	3	3	6	21				

C	areer vs. Atlantic H	łockey Op	ponents			
Te	eam	GP	G	Α	Pts.	PIM
Air	r Force	5	1	1	2	2
Al	C	2	0	0	0	0
Ar	my	1	0	0	0	15
Be	ntley	0	0	0	0	0
Ca	ınisius	4	1	0	1	0
Co	nnecticut	7	0	2	2	4
Ho	ly Cross	3	0	0	0	0
Me	ercyhurst	1	0	0	0	0
Ni	agara	1	0	0	0	0
Ro	bert Morris	0	0	0	0	0
Sa	cred Heart	4	2	1	3	2



- **2010-11:** Appeared in 18 games ... tallied three goals and an assist ... tied a career-high with two points on a goal and an assist in RIT's 5-3 win at No. 14 Cornell ... scored the game-winning goal and tied a career-high with three shots on goal in a 6-1 win over Sacred Heart ... scored a goal in a 5-5 tie against Air Force ... recorded two goals and was plus-4 in 11 Atlantic Hockey Association contests ... Tigers were 2-0-1 when he recorded a point.
- ▶ **2009-10:** Appeared in 22 games, recording two goals and adding five assists for seven points ... made his collegiate debut in the season opener against Colgate ... tallied an assist in his second contest against Clarkson ... recorded an assist in four straight games, Oct. 17 to Oct. 31 ... scored his first collegiate goal in an 8-0 win over Canisius ... recorded his first multiple- point game with a goal and an assist and was plus-3 in the AHA Championship win over Sacred Heart ... tallied a goal and three assists in 14 AHA contests ... earned AHA All-Academic Team honors.
- ▶ **Before RIT:** Played for the Tri-City Storm of the United States Hockey League in 2008-09, recording 18 points in 44 games ... played for the Salmon Arm Silverbacks of the British Columbia Hockey League in 2007-08 ... tallied 28 goals and 25 assists for 53 points in 56 games, earning team Rookie of the Year honors ... also played for Shattuck-St. Mary's, a prestigious prep school in Minnesota that has produced NHL stars such as 2009 Stanley Cup Champion Sidney Crosby, Zach Parise, and Jonathan Toews ... scored the game-winning goal for Shattuck-St. Mary's in the 2007 USA Hockey Tier 1 Under-18 Championship.
- ▶ **Personal:** Biomedical sciences major ... attended Shattuck-St. Mary's Prep School ... born Oct. 20, 1988 in Spokane, Wash. ... son of Steve and Mary Smith ... has two sisters, Alicia and Stephanie ... hobbies include fly-fishing, tennis, and bowling ... would choose actor Ed Westwick to play him in a biopic ... favorite NHL player is Chris Tanev of the Vancouver Canucks ... favorite NHL team is the Vancouver Canucks ... favorite meal is steak and sushi ... would like to play pro hockey or be a dentist in 10 years ... favorite movie is *Green Street* Hooligans ... favorite music group is The Warriors ... would like to be able to fly if he had superhero powers ... would like to vacation in Hawaii ... favorite class at RIT is Cell Biology ... favorite television shows are It's Always Sunny in Philadelphia and Sons of Anarchy.

Career Highs

Goals: 1, five times, most recently Feb. 5, 2011 vs. Air Force Assists: 1, six times, most recently Oct. 30, 2010 at Cornell Points: 2, twice, most recently Oct. 30, 2010 at Cornell Plus/Minus: +3, March 20, 2010 vs. Sacred Heart Shots: 3, twice, most recently, Nov. 26, 2010 vs. Sacred Heart Penalty Minutes: 17, Feb. 13, 2010 at Army

"We look forward to having Jeff make a bigger impact on our team this season. Jeff is a very good skating forward who works hard every time he is on the ice and contribute with some timely goals."

Coach Wilson

Mike Colavecchia





Atlantic Hockey Season Statistics								
Year	GP	G	Α	Pts.	PIM			
2010-11	27	5	13	18	53			
Career	27	5	13	18	53			

Career vs. Atlar	Career vs. Atlantic Hockey Opponents									
Team	GP	G	Α	Pts.	PIM					
Air Force	4	1	3	4	0					
AIC	3	0	3	3	19					
Army	2	1	1	2	4					
Bentley	2	0	0	0	0					
Canisius	3	0	1	1	2					
Connecticut	3	1	2	3	2					
Holy Cross	2	1	1	2	2					
Mercyhurst	3	0	1	1	2					
Niagara	3	1	1	2	16					
Robert Morris	3	0	0	0	4					
Sacred Heart	2	0	0	0	2					



- **2010-11:** Appeared in 35 contests ... finished with 19 points (6-13-19) and was plus-6 ... made his collegiate debut in the season opening game against St. Cloud State ... scored his first collegiate goal in front of a sold out Blue Cross Arena against UMass Lowell ... scored a goal and added an assist, while playing at a plus-3 in a 5-3 win over Connecticut ... had a career-best two assists against American International ... enjoyed a four-game assist and point-scoring streak (2-4-6), Nov. 7 to Nov. 19 ... tallied a goal and an assist at Air Force and Army ... scored a power-play goal against Niagara ... recorded 18 points (5-13-18) and was plus-9 in 27 AHA contests ... enjoyed four multiple-point games ... Tigers were 8-4-3 when he recorded a point ... won 160-of-316 face-offs taken (50.6 percent).
- ▶ **Before RIT:** Played last season with the Lindsay Muskies of the Central Canadian Hockey League (CCHL) ... recorded 14 goals and 22 assists for 36 points, while playing at a plus-15 in just 25 regular season games last year ... added eight points (1-7-8) in six playoff games ... recorded at least three points five times, including four goals and an assist in a win over Hamilton on Feb. 5 ... opened the year with 18 points over his first 10 games ... played for Team Canada East at the 2009 World Junior A Challenge ... also played juniors for the Markham Waxers, Aurora Tigers, and Toronto Dixie Beehives ... was a junior teammate of current Tiger Mark Cornacchia and former Tiger Chris Tanev in Markham.
- Personal: Business management major ... attended St. Michael's Collegiate High School ... born Feb. 9, 1990, in Richmond Hill, Ontario ... son of Bruno Colavecchia and Vincenza Grossi ... has one sister, Christina ... enjoys playing golf ... favorite actors are Al Pacino, Vince Vaughn, and Jeremy Piven ... favorite meal is grilled steak and lobster, baked potato, and salad ... favorite NHL player are Bobby Orr and Sidney Crosby ... favorite team is the Montreal Canadiens ... would most like to visit the Bahamas ... favorite movies are *The Godfather, Wedding Crashers*, and 300 ... favorite TV shows are *Entourage* and *Californication* ... favorite music performers are Eminem and Brad Paisley ... pet peeve is waiting in long lines ... historic person he would most like to meet is Marilyn Monroe ... would like to have a superhero power of flying ... favorite hockey moment was scoring his first collegiate goal in front of a sold-out crowd at Blue Cross Arena.

Career Highs

Goals: 1, six times, most recently Feb. 25, 2011 vs. Niagara
Assists: 2, Dec. 4, 2010 at American International
Points: 2, three times, most recently Dec. 4, 2010 at American International
Plus/Minus: +3, Nov. 13, 2010 vs. UCONN
Shots: 4, three times, most recently, March 19, 2011 vs. Air Force
Penalty Minutes: 19, Dec. 4, 2010 at American International

"Mike had a great first season and we look forward to him making an impact on our team this year." — *Coach Wilson*



Atlantic Hockey Season Statistics									
Year	GP	G	Α	Pts.	PIM				
2010-11	24	1	1	2	28				
Career	24	1	1	2	28				

Career vs. Atlantic Hockey Opponents									
Team	GP	G	Α	Pts.	PIM				
Air Force	4	0	0	0	0				
AIC	3	1	0	1	2				
Army	2	0	0	0	2				
Bentley	2	0	0	0	4				
Canisius	3	0	0	0	6				
Connecticut	3	0	1	1	2				
Holy Cross	2	0	0	0	4				
Mercyhurst	2	0	0	0	2				
Niagara	3	0	0	0	6				
Robert Morris	2	1	0	1	2				
Sacred Heart	2	0	0	0	0				



Defense, Sophomore, 6-1, 210, Dallas, Texas (Business)

Nolan Descoteaux

- ▶ 2010-11: Appeared in 35 games ... made his collegiate debut in the season opener against St. Cloud State ... recorded three points on two goals and an assist ... scored his first collegiate goal in the first period of a 3-2 overtime win against Robert Morris ... scored a goal and was plus-2 in game one of the Atlantic Hockey Quarterfinal against American International ... dished out his first collegiate assist in a 6-2 win over Connecticut ... recorded 36 penalty minutes ... appeared in 24 AHA contests ... Tigers were 3-0-0 when he recorded a point.
- ▶ **Before RIT:** Played the 2008-09 and 2009-10 seasons with the South Shore Kings of the Eastern Junior Hockey League (EJHL) ... played in 39 games for the Kings in 2009-10, recording 13 goals and 26 assists for 39 points in 39 games ... added seven points (1-6-7) in four playoff games ... helped lead the Kings to the 2010 Eastern Junior Hockey League Southern Division Championship ... two-time EJHL Defensive Player of the Week ... opened the season with 14 points over his first seven games ... tallied 35 points (10-25-35) in 45 games for South Shore in 2008-09 ... scored 13 power-play goals over the last two years.
- ▶ **Personal:** Business major ... attended Jesuit College Prep School and Milton Academy ... born Oct. 16, 1989, in Dallas, Texas ... son of Doug and Gemma Descoteaux ... has one sister, Alese ... hobbies include playing tennis ... would like to vacation in Greece ... favorite TV shows are *Suits* and *Franklin & Bash* ... enjoys the music of Billy Currington and Blake Shelton ... ideal meal is pork tenderloin, rice, and sweet potatoes ... would choose Charlie Sheen to play him in a biopic ... favorite movie is *Inside Man* ... favorite NHL player is Stephane Robidas of the Dallas Stars ... favorite team is the Dallas Stars ... would like to have a superhero power of being invisible ... best personal hockey moment was scoring against American International in the AHA quarterfinals last season ... would like to meet Warren Buffett.

Career Highs

Goals: 1, Twice, most recently March 11, 2011 vs. American International Assists: 1, Twice, most recently Jan. 8, 2011 at Army

Points: 1, three times, most recently March 11, 2011 vs. American International

Plus/Minus: +2, March 11, 2011 vs. American International

Shots: 5, March 11, 2011 vs. American International

Penalty Minutes: 4, three times, most recently Feb. 25, 2011 vs. Niagara

"Nolan had a good first year and received plenty of ice time. We expect Nolan to make a big jump from last season to this year. He will be pushed by the other six returning defensemen for ice time." — *Coach Wilson*

Ben Lynch

Forward, Sophomore, 5-10, 175, Blaine, Minn. (Business Management)





Season Statistics						
Year	GP	G	Α	Pts.	PIM	
2010-11	37	7	23	30	10	
Career	37	7	23	30	10	

Atlantic Hockey Season Statistics									
Year	GP	G	Α	Pts.	PIM				
2010-11	27	5	20	25	8				
Career	27	5	20	25	8				

Career vs. Atlantic Hockey Opponents										
Team	GP	G	Α	Pts.	PIM					
Air Force	4	1	1	2	0					
AIC	4	1	1	2	0					
Army	2	1	0	1	0					
Bentley	2	0	2	2	0					
Canisius	3	0	5	5	2					
Connecticut	3	1	3	4	0					
Holy Cross	2	2	2	4	0					
Mercyhurst	3	0	2	2	2					
Niagara	3	1	1	2	0					
Robert Morris	3	0	3	3	2					
Sacred Heart	2	0	1	1	2					



▶ **2010-11:** Appeared in 37 games ... named the Craig Lauzon Award winner, given to RIT's Rookie of the Year ... finished third on the team in scoring with 30 points (7-23-30) ... second on RIT with 23 assists ... finished plus-13 ... tallied 25 points (5-20-25) and was plus-14 in 27 AHA contests ... third among all Atlantic Hockey rookies in scoring ... tied for 13th nationally among all firstyear players in points ... ended the season with 20 points (7-13-20) over his final 17 games ... named the AHA Rookie of the Week twice, Dec. 20 and Jan. 24 ... RIT Male Athlete of the Week, Jan. 24 ... made his collegiate debut in the season opener against St. Cloud State ... recorded his first collegiate point, an assist, against Nebraska-Omaha ... scored his first collegiate goal in a 5-2 win at Army ... tallied a season-best two goals in a 3-3 tie at Holy Cross ... had two assists in a game six times ... scored one power-play goal at Holy Cross ... fired a seasonbest six shots, was plus-2, and had two assists in a 6-2 win over Connecticut ... won 112 face-offs ... recorded a nine-game point-scoring streak (4-8-12), Feb. 5 to March 18 ... tallied eight multiple-point contests ... Tigers were 14-3-5 when he recorded a point ... earned AHA All-Academic Team honors.

- ▶ **Before RIT:** Played for the Lincoln Stars of the United States Hockey League (USHL) ... was Lincoln's second leading scorer with 15 goals, 17 assists, and 32 points in 2009-10 ... recorded five power-play goals and three gamewinning tallies ... played the previous two seasons for Cedar Rapids of the USHL ... recorded 85 points (37-48-85) in 178 games over three seasons in the USHL ... team captain for Blaine High School in 2006-07 ... earned All-Minnesota State honorable mention accolades in 2005-06 and 2006-07.
- **Personal:** Business management major ... attended Blaine High School ... born May 24, 1989, in Minneapolis, Minn. ... son of Tom and Lynda Lynch ... has one brother, Andy ... hobbies include fishing, golf, and playing video games ... favorite NHL player is Zach Parise of the New Jersey Devils ... favorite NHL team is the Minnesota Wild ... favorite TV show is Two and a Half Men ... historic person he would most like to meet is Herb Brooks ... favorite food is prime rib and crab legs ... would most like to visit Alaska ... favorite movie is *Dumb and Dumber* ... would like to be a professional fisherman ... favorite actor is Charlie Sheen ... best hockey moment was advancing to the Minnesota State High School Tournament ... pet peeve is bad drivers.

Career Highs

Goals: 2, Jan. 22, 2011 at Holy Cross

Assists: 2, six times, most recently Feb. 19, 2011 at Robert Morris

Points: 2, eight times, most recently Feb. 19, 2011 at Robert Morris

Plus/Minus: +2, four times, most recently Jan. 21, 2011 at Holy Cross

Shots: 6, Nov. 12, 2010 vs. Connecticut

Penalty Minutes: 2, five times, most recently Dec. 17, 2010 vs. Canisius

"Ben had a great first year and was one of the top rookies in our league. We look forward to seeing Ben contribute and will be a key player in our team's success this season." - Coach Wilson

Adam Mitchell

Forward, Sophomore, 6-3, 200, Crofton, Md. (Business Management)





Ca	reer	36	11	6	17	40					
Atla	Atlantic Hockey Season Statistics										
Yea	ır	GP	G .	A	Pts.	PIM					
	ar 0-11	GP 27	G .	A 1	Pts. 16	PIM 34					

Career vs. Atlantic						
Team	GP	G	Α	Pts.	PIM	
Air Force	3	0	1	1	2	
AIC	4	2	1	3	0	
Army	2	0	0	0	0	
Bentley	2	0	0	0	5	
Canisius	3	1	1	2	2	
Connecticut	3	3	1	4	4	
Holy Cross	2	1	1	2	2	
Mercyhurst	3	1	0	1	0	
Niagara	3	1	1	2	15	
Robert Morris	3	2	0	2	4	
Sacred Heart	2	0	0	0	0	



- **2010-11:** Appeared in 36 games ... tied for third on the team with 11 goals ... one of two Tigers to score at least 10 goals in Atlantic Hockey Association play ... tied for the team lead with three game-winning goals ... tallied 16 points (10-6-16) and was plus-5 in 27 AHA contests ... made his collegiate debut in the season opener against St. Cloud State ... recorded his first collegiate goal in overtime, leading RIT to a 3-2 win over Robert Morris in the AHA opener ... had a goal in three straight games, Nov. 12 to Nov. 19 ... scored a season-best two goals in a 6-2 win over Connecticut ... the next night he scored a goal and dished out his first collegiate assist, and was plus-3 in a 5-3 win over the Huskies ... had six goals and two assists over an eight-game stretch, Nov. 12 to Dec. $10 \dots$ scored the game-winning tally in a 6-0 win over Canisius \dots scored two power-play goals ... tallied three multiple-point contests ... Tigers were 11-3-0 when he recorded a point.
- **Before RIT:** Played for the Baystate Breakers of the Eastern Junior Hockey League (EJHL) ... led the squad and was fourth in the EJHL with 30 goals in 2009-10 ... added 17 assists for 47 points ... among the league leaders with eight power-play tallies and five game-winning goals ... team captain ... recorded three hat-tricks, including a four-goal effort in a win over Valley on Sept. 20 ... recorded 41 points (20-21-41) in 41 games for Baystate in 2008-09 ... led the squad with six game-winning goals ... previously played for the Texas Tornado of the North American Hockey League (NAHL).
- **Personal:** Business management major ... attended South River High School ... born May 9, 1990, in Semi Valley, Calif. ... son of Scott and Rita Mitchell ... has one sister, Kristina ... hobbies include playing the guitar ... favorite TV show is Californication ... would like to vacation in Australia ... favorite movie is *Good Will Hunting* ... would like to be playing professional hockey in 10 years ... favorite actor is Ben Stiller ... favorite music group is the Dave Matthews Band ... would like to have the superhero power of seeing in slow motion ... favorite meal is crab legs ... favorite NHL player is Alexander Ovechkin of the Washington Capitals ... favorite team is the Washington Capitals ... would choose Brad Pitt to play him in a biopic ... best personal hockey moment was scoring the overtime game-winning goal against Robert Morris last season.

Career Highs

Goals: 2, Nov. 12, 2010 vs. Connecticut

Assists: 1, six times, most recently, Feb. 25, 2011 vs. Niagara

Points: 2, three times, most recently, Jan. 21, 2011 at Holy Cross Plus/Minus: +3, Nov. 13, 2010 vs. Connecticut


Shots: 6, Dec. 17, 2010 vs. Cansius

Penalty Minutes: 15, Nov. 19, 2010 at Niagara

"Adam had a very good first year and reminds me a lot of Tyler Brenner. Adam's size and skill will help him become the offensive player that we are expecting of him." — Coach Wilson

Greg Noyes





Atlantic Hockey Season Statistics										
Year	GP	G	Α	Pts.	PIM					
2010-11	27	3	12	15	8					
Career	27	3	12	15	8					

Career vs. Atlantic Hockey Opponents									
Team	GP	G	Α	Pts.	PIM				
Air Force	4	1	0	1	6				
AIC	4	0	1	1	0				
Army	2	0	1	1	0				
Bentley	2	0	1	1	0				
Canisius	3	1	5	6	0				
Connecticut	3	0	1	1	0				
Holy Cross	2	0	1	1	0				
Mercyhurst	3	1	2	3	4				
Niagara	3	0	0	0	0				
Robert Morris	3	0	1	1	0				
Sacred Heart	2	0	0	0	2				



- **2010-11:** Appeared in 36 games ... second on the team with a plus-19 rating ... recorded 17 points (3-14-17) ... tallied 15 points (3-12-15) and was plus-14 in 27 Atlantic Hockey Association contests ... named the AHA Rookie of the Week, Feb. 14 ... made his collegiate debut against Nebraska-Omaha ... recorded his first collegiate goal at Air Force ... dished out his first assist in a 6-2 win over Connecticut ... recorded a season-best three points (1-2-3) in a 6-0 win over Canisius ... scored the game-winning power-play goal in the third period of a 4-2 win over Mercyhurst ... had a goal and 12 assists over an 14-game stretch, Dec. 17 to Feb. 13 ... scored the game-winning tally in a 6-0 win over Canisius ... scored two power-play goals ... added five power-play assists ... was plus-3 in a 6-1 win over Sacred Heart ... tallied three multiple-point contests ... Tigers were 9-2-2 when he recorded a point ... earned AHA All-Academic Team honors.
- ▶ **Before RIT:** Played the 2009-10 season with the Salmon Arm Silverbacks of the British Columbia Hockey League (BCHL) ... led all defensemen in the British Columbia Hockey League with 22 goals and 13 power-play tallies in 2009-10 ... added 33 assists for 55 points in 60 games, leading Salmon Arm to 29 wins ... scored four game-winning goals ... tallied 16 points in 39 games for Salmon Arm in 2008-09 ... also played two seasons for the St. Mary's Lincolns of the Greater Ontario Junior Hockey League (GOJHL) ... recorded 42 points (10-32-42) in 44 games for the Lincolns in 2007-08.
- ▶ **Personal:** Packaging science major ... attended Medway High School ... born May 26, 1990, in London, Ontario ... son of Brian and Marianne Noves ... has one brother, Mike, and one sister, Jenni ... hobbies include golf and playing Xbox ... favorite movie is Billy Madison ... would choose a superhero power of telekinesis ... favorite video game is *Call of Duty* ... pet peeve is when people answer a question with a question ... would like to vacation in the Dominican Republic ... favorite NHL player is Tomas Kaberle of the Toronto Maple Leafs ... favorite team is the Toronto Maple Leafs ... would choose Will Ferrell to play himself in a biopic ... favorite food is chicken ... would like to be a K9 officer ... favorite musical performer is Tim McGraw.

Career Highs

Goals: 1, three times, most recently, Feb. 13, 2011 at Canisius Assists: 2, three times, most recently, Feb. 13, 2011 at Canisius

Points: 3, Feb. 13, 2011 at Canisius

Plus/Minus: +3, Nov. 26, 2010 vs. Sacred Heart


Shots: 3, twice, most recently Feb. 25, 2011 vs. Niagara

Penalty Minutes: 4, twice, most recently March 19, 2011 vs. Air Force

"Greg really improved from our first game to our final game last season. His poise and smarts with the puck really make the game a lot easier for our forwards. Greg should be a dominant offensive defenseman in our league." — Coach Wilson

Eliot Raibl

Defense, Sophomore, 5-11, 185, Vancouver, British Columbia (Business Management)





Atlantic Hockey Season Statistics									
Year	GP	G	Α	Pts.	PIM				
2010-11	14	0	3	3	2				
Career	14	0	3	3	2				

	Career vs. Atlantic						
	Team	GP	G	Α	Pts.	PIM	
	Air Force	0	0	0	0	0	
	AIC	1	0	0	0	0	
	Army	2	0	0	0	2	
	Bentley	2	0	0	0	0	
	Canisius	1	0	0	0	0	
	Connecticut	1	0	0	0	0	
	Holy Cross	0	0	0	0	0	
	Mercyhurst	1	0	1	1	0	
	Niagara	1	0	0	0	0	
	Robert Morris	2	0	2	2	0	
	Sacred Heart	2	0	0	0	0	
-				-		1961	



- **2010-11:** Appeared in 19 games, recording three assists ... made his collegiate debut in the season opener against St. Cloud State ... recorded his first collegiate point, an assist, in a 4-2 win at Mercyhurst ... dished out a season-best two assists, and was plus-2 in a 4-3 win over Robert Morris at the CONSOL Energy Center in Pittsburgh, Pa. ... was plus-2 in a 5-3 win over Connecticut ... fired four shots at Rensselaer ... appeared in 14 Atlantic Hockey Association contests ... Tigers were 2-0-0 when he recorded a point ... earned AHA All-Academic Team honors..
- ▶ **Before RIT:** Played the 2008-09 and 2009-10 seasons with the Quesnel Millionaires of the British Columbia Hockey League (BCHL) ... team captain ... played in 60 games for the Millionaires in 2009-10, recording seven goals and 39 assists for 46 points ... led Quesnel to the second round of the BCHL playoffs, recording six points in 12 games ... tallied 25 points (9-16-25) in 46 games during the 2008-09 season ... also played for the Surrey Eagles and Alberni Valley Bulldogs of the BCHL ... recorded 104 points (22-82-104) over four seasons in the BCHL
- ▶ **Personal:** Business management major ... attended St. Georges High School ... born March 28, 1989, in Vancouver, British Columbia ... son of Daryl Raibl and Lorraine Cunningham ... hobbies include playing golf ... favorite TV shows are Entourage, Jersey Shore, and Friday Night Lights ... favorite meal is steak, caesar salad, and pasta ... favorite actress is Emmanuelle Chriqui ... favorite NHL player is Mike Green of the Washington Capitals ... favorite NHL team is the Vancouver Canucks ... favorite movies are *Inception* and *Gladiator* ... enjoys the music of Avicii and Jay Z ... favorite video game is Call of Duty ... favorite RIT class is Macroeconomics ... would like to vacation in Barcelona, Spain, or Greece.

Career Highs

Goals: 0

Assists: 2, Dec. 30, 2010 vs. Robert Morris

Points: 2, Dec. 30, 2010 vs. Robert Morris

Plus/Minus: +2, twice, most recently Dec. 30, 2010 vs. Robert Morris

Shots: 4, Oct. 22, 2010 at Rensselaer

Penalty Minutes: 2, twice, most recently Oct. 30, 2010 at Cornell

"Eilot is a young defenseman who saw significant ice time last year. We expect him to make big strides this season." — Coach Wilson

Josh Watson

Freshman Profiles

Goaltender, Sophomore, 6-2, 185, Lititz, Pa. (Business)





Season Statis	stics						
Year	GP	MIN	GA	SVS	SV%	GAA	RECORD
2010-11	4	167	14	100	.877	5.04	0-3-0
Career	4	167	14	100	.877	5.04	0-3-0

Atlantic Hockey Season Statistics											
Year	GP	MIN	GA	SVS	SV%	GAA	RECORD				
2010-11	1	7	0	2	1.000	0.00	0-0-0				
Career	1	7	0	2	1.00	0.00	0-0-0				

Career vs. Atla	ntic Hockey	y Opponer	nts				
Team	GP	MIN	GA	SVS	SV%	GAA	RECORD
Air Force	0	0	0	0	1.000	0.00	0-0-0
AIC	1	7	0	2	1.000	0.00	0-0-0
Army	0	0	0	0	1.000	0.00	0-0-0
Bentley	0	0	0	0	1.000	0.00	0-0-0
Canisius	0	0	0	0	1.000	0.00	0-0-0
Connecticut	0	0	0	0	1.000	0.00	0-0-0
Holy Cross	0	0	0	0	1.000	0.00	0-0-0
Mercyhurst	0	0	0	0	1.000	0.00	0-0-0
Niagara	0	0	0	0	1.000	0.00	0-0-0
Robert Morris	0	0	0	0	1.000	0.00	0-0-0
Sacred Heart	0	0	0	0	1.000	0.00	0-0-0
					100		




- ▶ 2010-11: Appeared in four contests ... made three starts, all against teams who qualified for the 2011 NCAA Division I National Tournament ... made his collegiate debut, stopping 36 shots against Nebraska-Omaha at the Mutual of Omaha Tournament ... made 17 saves against No. 18 Union ... stopped a season-high 45 shots against No. 15 Merrimack ... stopped the only two shots he faced against Atlantic Hockey Association foe American International ... Tigers allowed eight power-play goals in 20 chances during his three starts ... earned AHA All-Academic Team honors.
- ▶ **Before RIT:** Played for the Powell River Kings of the British Columbia Hockey League (BCHL) in 2009-10 ... led Powell River to within one win of the 2010 Fred Page Cup, earning playoff MVP honors ... went 21-12-1 with a 2.27 goals against average, .919 save percentage, and two shutouts during the regular season ... finished with league leading totals of 15 wins, four shutouts, and a .927 save percentage and was second with a 1.92 goals against average in the 2010 postseason ... was the Powell River Kings Armitage Player of the Year in 2009-10 ... also played for the New England Falcons of the Eastern Junior Hockey League, earning Player of the Year honors for the squad in 2007-08.
- ▶ Personal: Business major ... attended Warwick High School ... born Aug. 7, 1990, in Burlington, Vt. ... son of Jeff and Barb Watson ... has one brother, Jake ... hobbies include golf ... favorite TV show is *Burn Notice* ... favorite meal is chicken parmesean ... best hockey moment was coming back from a 3-1 series deficit to defeat Alberni Valley in the BCHL Coastal Conference Finals in 2009-10 ... favorite NHL players are Tim Thomas of the Boston Bruins and Marc-Andre Fleury of the Pittsburgh Penguins ... favorite NHL team is the Philadelphia Flyers ... favorite actress is Jessica Biel ... would like to own a real estate buisness in the future ... favorite movie is *Miracle* ... enjoys the music of the Zac Brown Band ... would like to vacation in Fiji ... historic figure he would like to meet is Abraham Lincoln ... favorite RIT class is Small Business Management.

Career Highs


Saves: 45, Jan, 1, 2011 vs. Merrimack **Shutouts:** 0

"Josh played in what might have been our most difficult games last year and responded very well. We feel that Josh will be a very good goalie in this league as is his ice time increases. Josh will be competing for playing time with both Shane and Jordan." — *Coach Wilson*



- ▶ **Before RIT:** Played for the Georgetown Raiders and Streetsville Derbys of the Ontario Junior Hockey League (OJHL) in 2010-11... tallied 23 points on six goals and 17 assists in 48 games between the two squads ... recorded a careerhigh four points (1-3-4) in a win over Dixie on Nov. 14, 2010 ... tallied 39 points (8-31-39) in 96 games over two seasons in the OJHL.
- Personal: Biomedical sciences major ... attended Burlington Central High School ... born May 9, 1992, in Burlington, Ontario ... son of Duncan and Lynn Brownell ... has one brother, Kevin, who plays Division I lacrosse at Robert Morris ... his hobbies include lacrosse and wakeboarding ... favorite TV show is How I Met Your Mother ... favorite movie is Happy Gilmore ... favorite meal is steak and baked potatoes ... favorite song is Summer Nights by Rascal Flatts ... Favorite music group is Wiz Khalifa ... favorite video game is Call of Duty ... favorite NHL team is Toronto Maple Leafs ... favorite NHL player is Shae Weber ... best personal moment in hockey was his first goal in juniors ... two TV stations he could not live without are HBO and Movies on Demand ... favorite website is www.youtube.com ... pet peeve is bad drivers... vacation spot he would most like to visit is the Bahamas ... would like to meet Chuck Norris ... dream job would be an orthopedic surgeon.

"Stu will be fighting for ice time with our seven returning defensemen. Stu has tremendous size, skating ability, and moves the puck very well." — *Coach Wilson*



- Hockey League ... led the BCHL with 44 goals and was sixth overall with 80 points in 2010-11 ... won the Vern Dye Trophy as the Coastal Conference Most Valuable Player ... 2010-11 Coastal Conference All-Star ... led Powell River to the best record in the BCHL and a trip to the Fred Page Cup championship series ... added 12 power-play goals and 11 game-winning goals ... recorded 71 goals and 62 assists for 133 points in 107 games over two seasons with Powell River ... was a teammate at Powell River with current RIT goaltender Josh Watson in 2009-10 ... led the Greater Ontario Junior Hockey League in scoring with 109 points in 2008-09 ... led the Brantford Golden Eagles to the 2009 Junior B Cherrey Cup and Sutherland Cup titles.
- ▶ Personal: Marketing major ... attended St. John's Collegiate High School ... born July 26, 1990, in Brantford, Ontario ... son of Mike and Kelley Garbowsky ... has one sister, Kierstyn ... enjoys playing golf, videogames and fishing ... favorite TV show is *Entourage* ... favorite movie is *Dumb and Dumber* ... favorite actor is Will Ferrell ... favorite meal is steak and mashed potatoes ... favorite music group is The Tragically Hip ... favorite NHL team is the Anaheim Ducks ... favorite NHL player is Milan Lucic of the Boston Bruins ... best moment in hockey was winning the Sutherland Cup ... favorite website is www. twitter.com ... would like to vacation in Mexico ... historic figure that he would like to meet is Winston Churchill.

"Matt enjoyed a terrific season in the BCHL. We look forward to him making an impact and helping our team offensively and defensively. He is an extremely well rounded player who can play in all situations." — *Coach Wilson*

Freshman Profiles




- ▶ **Before RIT:** Played the 2010-11 season with the Surrey Eagles of the British Columbia Hockey League (BCHL) ... led the league with 15 power-play goals and was third overall in scoring with 89 points (36-53-89) ... earned the Bob Fenton Trophy as the Coastal Conference Most Sportsmanlike Player ... Coastal Conference All-Star ... led Surrey to 35 wins ... finished second in playoff scoring with 20 points (7-13-20) in 14 games ... recorded 48 goals and 87 assists for 135 points in 117 games over two seasons with Surrey.
- ▶ Personal: Business major ... attended Walnut Grove Secondary School ... born April 9, 1990, in Vancouver, British Columbia ... son of Rick and Katie McGowan ... enjoys golfing and playing video games ... favorite TV show is Curb Your Enthusiasm ... favorite movie is Gladiator ... favorite actor is Leonardo DiCaprio ... favorite meal is steak and brown rice ... favorite musical performer is Mac Miller ... favorite NHL team is the Pittsburgh Penguins ... favorite NHL player is Sidney Crosby of the Pittsburgh Penguins ... best personal moment in hockey was winning the Jr. B Championship ... favorite website is www.twitter.com ... pet peeve is bad drivers ... would like to vacation in Hawaii ... historic figure that he would most like to meet is Wayne Gretzky ... would like to be a sports agent.

"Brad is coming to RIT with great credentials from the BCHL. We look for him to make significant contributions as soon as he gets acclimated to the college life, both on and off the ice." — *Coach Wilson*

- Brad Reid
 Forward, Freshman, 6-2, 190, Delta, British Columbia (Business)
- ▶ **Before RIT:** Played for both the Coquitlam Express and Salmon Arm Silverbacks in the British Columbia Hockey League (BCHL) in 2010-11 ... recorded 52 points (23-29-52) in 57 games ... tallied eight power-play goals ... scored 135 career points (62-73-135) in 217 games over four seasons with five different teams in the BCHL ... played with Coquitlam, Salmon Arm, the Burnaby Express, Penticton Vees, and Victoria Grizzles ... tallied personal best totals of 27 goals, 55 points, six shorthanded goals, and three game-winning tallies with Burnaby in 2009-10 ... named Burnaby's team MVP.
- ▶ Personal: Business major ... attended South Delta High School ... born June 20, 1990, in North Vancouver, British Columbia ... son of Doug and Lisa Reid ... has two brothers, Mike, and Cam ... enjoys beach volleyball, hanging with friends, and working out ... favorite TV shows are Entourage and Curb Your Enthusiasm ... favorite movie is Friday Night Lights ... favorite actor is Vince Vaughn ... ideal meal is teriyaki chicken and rice ... favorite musical performer is Skrillex ... favorite NHL team is the Vancouver Canucks... favorite NHL player is Alexander Ovechkin of the Washington Capitals ... best personal moment in hockey is winning the North American Championship at the Quebec International Peewee Tournament ... favorite website is www.nhl.com ... would like to vacation in Spain ... historic figure he would most like to meet is Muhammad Ali.

"Brad is a strong player from the BCHL, whose size and skating ability and shot will add more offense to our team." — *Coach Wilson*



- ▶ **Before RIT:** Played for the Wellington Dukes of the Ontario Junior Hockey League (OJHL) from 2009-2011 ... led Wellington to a magical season in 2010-11, as the squad advanced to the Royal Bank Cup semifinals and won the 2011 Dudley Hewitt Cup and OJHL Championship ... finished 26-5-4 with a 2.21 goals against average, .932 save percentage, and three shutouts during the regular season ... named MVP of the 2011 OJHL playoffs, finishing 16-4, with league leading totals of 16 wins, three shutouts, a 1.71 goals against average, and a .946 save percentage ... went 21-6-1 with a .932 save percentage, and 2.18 goals against average in 2009-10.
- ▶ **Personal:** Psychology major ... attended Huron Park Secondary School ... born Feb. 22, 1991, in Stratford, Ontario ... son of Dwayne and Marylou Ruby ... has two sisters, Madalyn and Josalyn ... favorite TV show is *NHL on the Fly* ... favorite movie is *The Longest Yard* ... favorite actor is Matt Damon ... favorite food is chicken parmesan ... favorite song is *Awake and Alive* by Skillet ... favorite NHL team is Montreal Canadiens ... favorite NHL player is Carey Price of the Montreal Candiens ... best personal moment in hockey is winning MVP of the World Jr. A. Challenge ... models his game after NHL standout Cam Ward ... favorite website is www.nhl.com ... vacation spot would most like to visit is California ... non-NHL dream job is youth leader/sports psychologist.

"Jordan was a very highly touted goalie coming from juniors. As Jordan learns the speed and quickness of the college game, he will compete for ice time with Shane and Josh. We very feel good about Jordan and our goaltending situation." — Coach Wilson



- ▶ **Before RIT:** Played for the Langley Chiefs of the British Columbia Hockey League (BCHL) ... led the Chiefs to 31 wins, recording 64 points (13-51-64) in 60 games ... 2010-11 team captain ... added 14 points (3-11-14) in 10 playoff games ... recorded 61 points in 57 games during the 2009-10 season ... played four seasons in the BCHL, all with Langley, recording 159 points (37-122-159) in 224 games ... 2010-11 Langley Community Player of the Year.
- ▶ **Personal:** Business major ... attended Handsworth Secondary School ... born Nov. 10, 1990, in North Vancouver, British Columbia ... son of Tony and Deb Thompson ... has two sisters, Jessica, and Catrina ... enjoys golfing, playing video games and working out ... favorite TV show is *Game of Thrones* ... favorite movie is *Step Brothers* ... favorite actor is Danny McBride ... favorite food is tacos ... favorite song is *Levels* by Avicii ... favorite musical performer is the Dave Matthews Band ... favorite NHL player is Matt Lombardi of the Toronto Maple Leafs ... favorite NHL team is the Vancouver Canucks ... best personal moment in hockey going to Midget Nationals ... pete peeve is slow walkers ... the vacation spot he would most like to visit is St. Tropez ... historical figure he would most like to meet is Julius Caesar ... would like to be a sports agent in 10 years.

"Brandon will bring a lot of speed and character to our lineup. We think that his contributions will grow as he adjusts to the college hockey game." — *Coach Wilson*

The 2010-11 RIT men's hockey team won its fourth Atlantic Hockey regular season title in five seasons and was one goal shy of reaching the NCAA Tournament for the second straight year. The Tigers finished 19-11-8, en route to recording their fifth straight season with at least 19 wins.

The Tigers were once again among the nation's elite teams, securing a road win at nationally-ranked Cornell, while playing five teams that advanced to the 2011 NCAA Tournament. On Oct. 16, the Tigers played in front of their largest regular season crowd in program history, drawing a sellout crowd of 10,556 fans against UMass Lowell at Blue Cross Arena.

The Tigers finished in the top-20 nationally in scoring, scoring defense, power play, and penalty-killing percentages. RIT enjoyed great scoring depth, with six players scoring at least 20 points, and 16 in double figures. Five Tigers scored at least 10 goals.

In goal, sophomore Shane Madolora was the AHA Regular Season Goaltender of the Year and an Inside College Hockey (INCH) Second Team All-American. Madolora led the nation with a .935 save percentage, along with six shutouts, and was third among all Division I goaltenders with a 1.93 goals against average, both RIT single season records. He was 17-3-7 overall and 16-2-6 in AHA play.

Up front, senior Andrew Favot and junior Tyler Brenner led the way, with 43, and 41 points respectively. Favot dished out 30 assists to lead the way, while Brenner scored 26 goals, one shy of the RIT Division I team record. Favot was an All-AHA third team selection and finished his stellar RIT career with 130 points (41-89-130), second most at the Division I level. He won RIT's Dan Barrows

Fan's Choice and Art Thomas Teammate awards. Brenner was an All-AHA second team selection and was co-winner of RIT's Greg Moss Hard Hat Award. Brenner finished his RIT career with 55 goals, tied for the most at the Division I level. In late March, Brenner signed a professional contract with the Toronto Maple Leafs of the National Hockey League.

Freshman Ben Lynch recorded 20 points over his last 17 games to finish third on the team in scoring with 30 points. He was named RIT's Craig Lauzon Award Winner as the Rookie of the Year. Junior Cameron Burt struggled through injuries and a mid-season transition to playing defense to finish with 28 points on six goals and 22 assists in 33 games. Sophomore Adam Hartley scored 14 points in his first 13 games, finishing with 25 points on 11 goals and 14 assists.

Senior forwards Mike Janda and Sean Murphy finished their collegiate careers in style. Janda tallied a career-high 10 goals, and 14 points and was plus-7. Murphy, a captain, chipped in with 13 points and tallied four goals over his last five games, including two in the AHA Semifinal against Connecticut. He was an AHA All-Tournament Team selection.

Juniors Scott Knowles, a gritty forward, tallied 13 points, tying a RIT single-season Division I record with three shorthanded goals. Classmate Mark Cornacchia was one of the squad's best penalty killers, chipping in with 10 points. Fellow junior Taylor McReynolds recorded a career-high 14 points, while leading all of Division I and setting a RIT single-season record with 138 penalty minutes.

The first-year duo of Mike Colavecchia and Adam Mitchell showed flashes of brilliance during the season. Colavecchia chipped in with 19 points in 35

games, while Mitchell scored 11 goals and added six assists. Mitchell scored the overtime game-winner in RIT's first win of the season over Robert Morris. Sophomores Bryan Potts and Jeff Smith improved as the season progressed. Potts finished with six points, including a career-high effort of two goals and an assist against Robert Morris. Smith recorded a goal and an assist in RIT's win over Cornell.

RIT's defensive unit, which started the season with three first-year players in the lineup, improved greatly throughout the season to post six shutouts and allow just under two goals per game over the final 23 contests of the season.

Chris Saracino enjoyed a breakout season, tallying 20 points on five goals and 15 assists, while leading the team with a plus-28 rating to earn All-AHA second team honors. Defensive partner Greg Noyes stepped right into the lineup, recording 17 points and a plus-19 rating.

Junior captain Chris Haltigin battled through nagging injuries to finish with 14 points, while fellow junior Trevor Eckenswiller rebounded from a season-ending injury in 2009-10 to finish with a plus-14 rating along with eight assists.

Junior Daniel Spivak evolved into a rock solid, physical stay-at-home defenseman, and was rewarded by winning RIT's Greg Moss Hard Hat Award. Freshmen Nolan Descoteaux and Eliot Raibl showed plenty of improvement during the season and will be called upon to step even more in 2011-12.

In goal, Jan Ropponen picked up a pair of wins, including the victory over Cornell. Josh Watson saw action in four games, with all three starts coming against teams that made the NCAA Tournament (Nebraska-Omaha, Union, and Merrimack).

	VIX.

Photo of the sellout crowd of 10.556 fans that saw RIT host UMass Lowell at Blue Cross Arena on Oct. 16, 2010.

PLAYER	GP	G	Α	PTS	PP	SH	GW	PENALTY MIN	+/-	FACEOFFS WON	ATT	PCT	Con. GP	Con. G	Con. A	Con. PTS	Con. PIM
Andrew Favot	36	13	30	43	5	1	1	17-53	+13	208	412	.505	26	9	22	31	13-34
Tyler Brenner	37	26	15	41	11	0	3	14-39	+9	0	4	.000	26	18	11	29	9-29
Ben Lynch	37	7	23	30	1	0	0	5-10	+13	112	234	.479	27	5	20	25	4-8
Cameron Burt	33	6	22	28	1	1	2	15-52	+4	129	271	.476	23	5	16	21	14-50
Adam Hartley	36	11	14	25	7	0	2	13-37	-3	308	550	.560	26	7	11	18	9-29
Chris Saracino	37	5	15	20	3	0	0	14-44	+28	1	3	.333	27	5	11	16	11-38
Michael Colavecchia	35	6	13	19	1	0	0	19-57	+6	160	316	.506	27	5	13	18	17-53
Adam Mitchell	36	11	6	17	2	0	3	13-40	+2	29	47	.617	27	10	6	16	10-34
Greg Noyes	36	3	14	17	2	0	1	8-16	+19	0	0	.000	27	3	12	15	4-8
Mike Janda	35	10	4	14	2	0	1	11-22	+7	14	37	.378	26	8	3	11	9-18
Chris Haltigan	34	3	11	14	1	0	0	14-28	+1	1	1	1.000	23	3	5	8	10-20
Taylor McReynolds	35	3	11	14	0	0	0	39-138	+4	63	138	.457	24	2	7	9	27-92
Sean Murphy	37	7	6	13	0	1	3	10-20	+3	28	70	.400	27	4	5	9	5-10
Scott Knowles	35	6	7	13	0	3	1	6-12	+6	12	33	.364	24	4	6	10	2-4
Mark Cornacchia	35	3	7	10	0	1	0	4-8	+3	237	490	.484	26	2	5	7	4-8
Trevor Eckenswiller	28	0	8	8	0	0	0	13-26	+14	0	1	.000	19	0	6	6	7-14
Bryan Potts	14	3	3	6	0	0	1	2-4	+2	2	2	1.000	7	2	2	4	0-0
Jeff Smith	18	3	1	4	0	0	0	3-6	+1	19	50	.380	11	2	0	2	3-6
Nolan Descoteaux	35	2	1	3	0	0	0	18-36	-2	0	0	.000	24	1	1	2	14-28
Eliot Raibl	19	0	3	3	0	0	0	3-6	-6	0	0	.000	14	0	3	3	1-2
Daniel Spivak	36	0	2	2	0	0	0	26-63	+6	1	1	1.000	25	0	2	2	15-41
Shane Madolora	28	0	1	1	0	0	0	1-2	0	0	0	.000	22	0	1	1	1-2
RIT Tigers	38	128	217	345	36	7	19	273-729	+130	1324	2660	.498	27	95	168	263	192-534
Opponents	38	99	159	258	35	7	11	256-711	-147	1336	2660	.502	27	64	104	168	186-549

GOALIE (Overall)	GP	W	L	T	W/L PCT.	MIN	SOG	SV	Save PCT.	GA	AVG.	S0
Shane Madolora	28	17	3	7	.759	1675:28	835	781	.935	54	1.93	6
Jan Ropponen	8	2	5	1	.313	474:13	257	230	.895	27	3.42	0
Josh Watson	4	0	3	0	.000	166:32	114	100	.877	14	5.04	0
Empty Net	24	0	0	0	.000	9:09	4	0	.000	4	-	0
RIT	38	19	11	8	.605	2325:22	1210	1111	.918	99	2.55	6
Opponent	38	11	19	8	.395	2325:22	1302	1174	.902	128	3.30	1
GOALIE (Conference)	GP	W	L	T	W/L PCT.	MIN	SOG	SV	Save PCT.	GA	AVG.	SO
Shane Madolora	22	14	2	6	.773	1352:19	674	630	.935	44	1.95	5
Jan Ropponen	5	1	3	1	.300	294:42	162	144	.889	18	3.66	0
Josh Watson	1	0	0	0	.000	7:19	2	2	1.000	0	.000	0
Empty Net	16	0	0	0	.000	6:02	2	0	.000	2	-	0
RIT	27	15	5	7	.685	1660:22	840	776	.924	64	2.31	5
Opponent	27	5	15	7	.315	1660:22	961	866	.901	95	3.43	0

	PERIOD	1	2	3	OT	Total
Y PERIOD	RIT	47	38	41	2	128
GOALS BY	OPPONENT	25	39	35	0	99
IN GOAL	RIT	429	419	427	27	1302
SHOTS ON GOAL	OPPONENT	380	425	383	22	1210
Ove	rall Record			1	9-11-8	
Con	ference Re	cord		1	5-5-7	

TEAM	POWER PLAY	PENALT KILL
RIT	36/189 - 19.0%	178/213 - 83.6%
OPPONENT	35/213 - 16.4%	153/189 - 81.0%

2010-11 By the Numbers

▶ 2010-11 Season Results

Date	Opponent	Score	Overall Rec.	Conf. Rec.
Sat., Oct. 2	WILFRIED LAURIER (EX)	W, 3-1	0-0-0	0-0-0
Fri., Oct. 8	& No. 4 St. Cloud State	L, 1-3	0-1-0	0-0-0
Sat., Oct. 9	& Nebraska-Omaha	L, 3-5	0-2-0	0-0-0
Sat., Oct. 16	^ UMass Lowell	T, 4-4 (OT)	0-2-1	0-0-0
Fri., Oct. 22	Rensselaer	L, 1-4	0-3-1	0-0-0
Sat., Oct. 23	No. 18 Union	L, 2-7	0-4-1	0-0-0
Fri., Oct. 29	* No. 20 ROBERT MORRIS	W, 3-2 (OT)	1-4-1	1-0-0
Sat., Oct. 30	No. 14 Cornell	W, 5-3	2-4-1	1-0-0
Sun., Nov. 7	* Air Force	L, 3-4	2-5-1	1-1-0
Fri., Nov. 12	* UCONN	W, 6-2	3-5-1	2-1-0
Sat., Nov. 13	* UCONN	W, 5-3	4-5-1	3-1-0
Fri., Nov. 19	* Niagara	L, 1-4	4-6-1	3-2-0
Fri., Nov. 26	* SACRED HEART	W, 6-1	5-6-1	4-2-0
Sat., Nov. 27	* SACRED HEART	T, 3-3 (OT)	5-6-2	4-2-1
Fri., Dec. 3	* AIC	W, 4-0	6-6-2	5-2-1
Sat., Dec. 4	* AIC	L, 2-6	6-7-2	5-3-1
Fri., Dec. 10	* Mercyhurst	W, 4-2	7-7-2	6-3-1
Sat., Dec. 11	* Mercyhurst	W, 4-2	8-7-2	7-3-1
Fri., Dec. 17	* CANISIUS	W, 4-1	9-7-2	8-3-1
Thu., Dec. 30	\$ Robert Morris	W, 4-3	10-7-2	9-3-1
Sat., Jan. 1	No. 17 MERRIMACK	L, 3-5	10-8-2	9-3-1
Fri., Jan. 7	* Army	T, 1-1 (OT)	10-8-3	9-3-2
Sat., Jan. 8	* Army	W, 5-2	11-8-3	10-3-2
Fri., Jan. 14	* BENTLEY	W, 4-1	12-8-3	11-3-2
Sat., Jan. 15	* BENTLEY	T, 3-3 (OT)	12-8-4	11-3-3
Fri., Jan. 21	* Holy Cross	W, 4-0	13-8-4	12-3-3
Sat., Jan. 22	* Holy Cross	T, 3-3 (OT)	13-8-5	12-3-4
Sat., Jan. 29	* MERCYHURST	T, 3-3 (OT)	13-8-6	12-3-5
Fri., Feb. 4	* AIR FORCE	W, 1-0 (OT)	14-8-6	13-3-5
Sat., Feb. 5	* AIR FORCE	T, 5-5 (OT)	14-8-7	13-3-6
Fri., Feb. 11	* CANISIUS	W, 3-0	15-8-7	14-3-6
Sun., Feb. 13	* Canisius	W, 6-0	16-8-7	15-3-6
Sat., Feb. 19	* Robert Morris	L, 3-5	16-9-7	15-4-6
Fri., Feb. 25	* NIAGARA	L, 2-5	16-10-7	15-5-6
Sat., Feb. 26	* Niagara	T, 3-3 (OT)	16-10-8	15-5-7
Fri., Mar. 11	# AIC	W, 5-0	17-10-8	15-5-7
Sat., Mar. 12	# AIC	W, 5-1	18-10-8	15-5-7
Fri., Mar. 18	% UCONN	W, 4-2	19-10-8	15-5-7
Sat., Mar. 19	@ Air Force	L, 0-1	19-11-8	15-5-7

- & Denotes Maverick Stampede (Omaha, Neb.)
- ^ Denotes Game played at Blue Cross Arena
- * Denotes Atlantic Hockey Association Games
- \$ Denotes Game played at CONSOL Energy Center (Pittsburgh, Pa.)
- # Denotes Atlantic Hockey Association Quarterfinal Playoff Games
- % Denotes Atlantic Hockey Association Semifinal Game at Blue Cross Arena
- @ Denotes Atlantic Hockey Association Championship Game at Blue Cross Arena Home games in BOLD and CAPS

▶ 2010-11 Record

	W-L-T
Overall	19-11-8
Conference	15-5-7
Home	10-2-4
Away	8-7-3
Neutral	1-2-1
Overtime	2-0-8
After First Period	
When Leading	13-3-2
When Trailing	2-3-1
When Tied	4-5-5
After Second Period	
When Leading	15-2-4
When Trailing	1-9-3
When Tied	3-0-1
When Scoring/Allowing	
< 3 Goals	1-7-1/16-1-1
3 Goals	2-4-5/3-1-5
4 Goals	8-0-1/0-3-1
5+ Goals	8-0-1/0-6-1
Series Gm 1/2	8-1-1/4-1-5
After Win/Loss	8-6-4/4-3-3
After Tie	7-1-1
Scoring/Allowing SHG	6-0-1/3-2-2
Scoring/Allowing 1st Goal	14-4-4/5-7-4
Out-shooting Opponent	14-4-3
Out-shot by Opponent	5-6-5
Shots even	0-1-0
1-goal games	3-2-0
2-goal games	5-4-0
3-goal games	4-3-0
4+-goal games	7-2-0
October	2-4-1
November	3-2-1
December	5-1-0
January	3-1-4
February	3-2-2
March	3-1-0
Thursday	1-0-0
Friday	11-4-1
Saturday	5-5-7

► Team—G Goals	vs. Connecticut	11/12/10	
Cours	vs. Sacred Heart	11/26/10	
	at Canisius	2/13/11	
Assists	vs. Connecticut	11/12/10	
	at Canisius	2/13/11	
Points	vs. Connecticut	11/12/10	
	at Canisius	2/13/11	
Shots	vs. AIC	3/12/11	
PP Goals	at Canisius	2/13/11	
SH Goals	Seven Times		
PIMS	vs. Sacred Heart	11/27/10	
► Team-P	eriod		
Goals	vs. Sacred Heart	11/26/10	5 (
Assists	vs. Sacred Heart	11/26/10	9 (
Points	vs. Sacred Heart	11/26/10	14 (
PP Goals	Five Times		
SH Goals	Seven times		
PIMS	vs. Connecticut	11/12/10	36 (
Most Shots	vs. AIC	3/12/11	23 (
Individua	I-Game		
Goals	15 Times		
Assists	Andrew Favot	11/12/10	
	Andrew Favot	11/26/10	
	Tyler Brenner	2/19/11	
Points	10 Times		
Shots	Tyler Brenner	10/16/10	
	Tyler Brenner	11/12/10	
PP Goals	Tyler Brenner	10/23/10	
	Adam Hartley	10/30/10	
	Tyler Brenner	2/13/11	
SH Goals	Seven Times		
Individua			
Goals	Four Times		
Assists	Andrew Favot	11/26/10	3 (
Points	Andrew Favot	11/26/10	3 (
	Andrew Favot	12/17/10	3 (
	Greg Noyes	2/13/11	3 (
DD C 1	Tyler Brenner	12/17/10	3 (
PP Goals	Tyler Brenner	10/23/10	2 (
SH Goals	Seven Times		
Goaltend Shots	•	1/1/11	
	Josh Watson Shane Madolora	1/1/11	
	Shane Madolora	1/8/11	
Saves	onane madolora		
Saves			
Saves	ling — Period Shane Madolora	1/8/11	19 (

Individual Superlatives	
Most goals, season:	26, Tyler Brenner
Most goals, game:	2, 15 Times
Most assists, season:	30, Andrew Favot
Most assists, game:	3, Andrew Favot, 11/12/10 vs. Connecticut
	3, Andrew Favot, 11/26/10 vs. Sacred Heart
	3, Tyler Brenner, 2/19/11 at Robert Morris
Most points, season:	43, Andrew Favot
Most points, game:	3, 10 Times
Most game-winning goals:	3, Tyler Brenner
	3, Adam Mitchell
	3, Sean Murphy
Most power-play goals:	11, Tyler Brenner
Most shorthanded goals:	3, Scott Knowles
Most penalty minutes, season:	138, Taylor McReynolds
Most saves, game:	46, Shane Madolora, 1/8/11 at Army
Most wins, season:	17, Shane Madolora

► Team Superlatives

Most goals scored, game:

Most shutouts, season:

Most goals scored, period:
Fewest goals scored, game:
Most goals allowed, game:
Most goals allowed, period:
Fewest goals allowed, game:
Most shots on goal, game:
Most shots on goal, period:
Fewest shots on goal, game:
Fewest shots on goal, period:
Most shots on goal allowed, game:
Most shots on goal allowed, period:
Fewest shots on goal allowed, game:
Fewest shots on goal allowed, period:
Most power-play goals scored, game:
Most nower-play goals allowed game

Most power-play goals allowed, game: Most shorthanded goals scored, game: Most shorthanded goals allowed, game: Most penalty minutes, game: Fewest penalty minutes, game:

Most penalty minutes, opp., game: Fewest penalty minutes opp., game:

Longest winning streak: Longest unbeaten streak:

6, 11/12/10 vs. Connecticut
6, 11/26/10 vs. Sacred Heart

6, 2/13/11 at Canisius

6, Shane Madolora

5, 11/26/10 vs. Sacred Heart (1) 0, 3/19/11 vs. Air Force 7, 10/23/10 at Union 3, 10 Times, last vs. Niagara 2/16/11 Six Times, last vs. AIC 3/11/11 51, 3/12/11 vs. AIC 23, 3/12/11 vs. AIC (2) 16, 1/1/11 vs. Merrimack

2, 11/7/10 at Air Force (2) 50, 1/1/11 vs. Merrimack 19, 1/8/11 at Army (1) 16, 12/3/10 at AIC

3, 12/3/10 at AIC (2) 3, 1/15/11 vs. Bentley (3) 3, 2/13/11 at Canisius

3, Six Times, last vs. Air Force 2/5/11 1, Seven Times, last vs. Connecticut 3/18/11 1, Seven Times, last vs. AIC 3/12/11

49, 11/27/10 vs. Sacred Heart 6, 10/29/10 vs. Robert Morris 6, 12/11/10 at Mercyhurst 6, 2/25/11 vs. Niagara 53, 1/14/11 vs. Bentley 4, 10/8/10 vs. St. Cloud State

4, 2/4/11 vs. Air Force 4, 12/10/10 to 12/20/10 11, 1/7/11 to 2/13/11 (6-0-5)

Tigers in the Pros

► Green B. Williams Award

The award is named in memory of Green B. Williams III, a native of Amherst, Mass., who majored in business administration and was a goaltender at RIT from 1973 to 1977. While at RIT, Williams received the RIT Hockey Outstanding Senior Award in 1977 and the Coaches Award for Outstanding Contribution to the RIT hockey team in 1976.

Six years after graduation, Williams joined the Air Force and was training to be a pilot. On March 21, 1984, with a month left in pilot training and eight days shy of his 28th birthday, Williams was killed in a mid-air collision during a training exercise. The award is given to the player with the best grade-point average on the team.

Williams Award Winners

***************************************	21/10/10/10/10/10/10
2002-03	Darren Doherty
2003-04	Brian Payant
2004-05	Brian Payant
2005-06	Stephen Burns
2006-07	Stephen Burns
2007-08	Stephen Burns
2008-09	Anton Kharin
2009-10	Mark Cornacchia
2010-11	Chris Haltigin
	Scott Knowles

Craig Lauzon Award

The Craig Lauzon award is presented every year to a newcomer who joins the program and makes an immediate impact, exemplifying positive leadership and strong character the way former Tiger Craig Lauzon did.

Lauzon Award Winners 1991-92 Jason Supryka

	, I /
1992-93	Jasen Wise
1995-96	Kyle Edwards
1996-97	Patrick Staerker
1997-98	Jerry Galway
1998-99	Derek Hahn
1999-00	Tyler Euverman
2000-01	Ryan Fairbarn
	Mike Tarantino
2001-02	Jason Chafe
2002-03	Darren Doherty
2003-04	Tristan Fairbarn
2004-05	Simon Lambert
2005-06	Jocelyn Guimond
2006-07	Al Mazur
2007-08	Andrew Favot
	Sean Murphy
2008-09	Tyler Brenner
2009-10	Chris Tanev
2010-11	Ben Lynch

Dan Barrows Award

Each year, Corner Crew fans select a hockey player who leaves them sitting on the edge of their seats night in and night out. The award is named after Dan Barrows, an original member of the Corner Crew, who was one of the biggest hockey supporters in Rochester. He served as the official statistician of Section V for three decades.

Dan Barrows Award Winners 1987-88 Steve Mirabile

1988-89 Jim Regan

	,
1989-90	Chris Palmer
1990-91	Steve Mirabile
1991-92	Tom Masaschi
1992-93	Jay Murphy
1993-94	Todd Dougherty
1994-95	Chris Maybury
1995-96	Jamie Morris
1996-97	Steve Toll
1997-98	Jamie Morris
1998-99	Patrick Staerker
1999-00	Tyler Euverman
2000-01	Jon Day
2001-02	Jerry Galway
2002-03	David Bagley

2002-03 David Bagley 2003-04 Mike Tarantino 2004-05 Brian Payant 2005-06 Jocelyn Guimond

2006-07 Ricky Walton 2007-08 Simon Lambert 2008-09 Brennan Sarazin 2009-10 Dan Ringwald

Art Thomas Award

2010-11 Andrew Favot

The Art Thomas Award is given to a player who possesses the unique blend of outstanding leadership while deriving total respect and trust from his teammates. Thomas was diagnosed with Hodgkins disease as a sophomore and battled through to survive and help lead RIT to the NCAA Championship game in 1996.

Art Thomas Award Winners

1997-98	Matt Thomas
1998-99	Kyle Edwards
1999-00	Patrick Staerker
2000-01	Jerry Galway
	Derek Hahn
2001-02	Jerry Galway
2002-03	Sam Hill
2003-04	Mike Tarantino
2004-05	Jason Chafe
	Michael Tucciarone
2005-06	Marc Hyman
2006-07	Brad Harris
2007-08	Simon Lambert
2008-09	Brennan Sarazin
2009-10	Dan Ringwald
2010-11	Andrew Favot

Tim Cordick Award

The Tim Cordick Award, established in 2009-10, is given to the squad's best defenseman in honor of Cordick, a former blueliner who gave his heart and soul to the squad and also worked with underprivileged children.

Tim Cordick Award Winners

2009-10 Dan Ringwald 2010-11 Chris Saracino

► Greg Moss Hard Hat Award

The Greg Moss Hard Hat Award was named in honor of former Senior Associate Director for Athletics and Recreation Greg Moss. The award is given to a player who performs at a high level and does it with very little fanfare. Moss helped the RIT athletics and recreation department perform at a high level for three decades.

Greg Moss Hard Hat Award Winners

0,00	
2005-06	Steve Farrer
2006-07	Ricky Walton
2007-08	Simon Lambert
	Bobby Raymond
	Brennan Sarazin
2008-09	Bobby Raymond
2009-10	Taylor McReynolds
2010-1	1 Tyler Brenner
	Daniel Spivak

Louis Spiotti Coaches Award

The Louis Spiotti Coaches Award award is given to the player who best embodies RIT hockey, as chosen by the Tiger coaching staff. Spiotti is the executive director for Athletics at RIT and has been integral in RIT's maintaining a high level of excellence at the Division I and III levels.

Louis Spiotti Coaches Award Winners

2009-10	Jared DeMichiel
	Brennan Sarazin
	Dan Ringwald
2008-09	Bobby Raymond
	Simon Lambert
2007-08	Matt Harris
2006-07	Brad Harris
2005-06	Darren Donerty

Dr. Albert J. Simone Distinguished Service Award

The Dr. Albert J. Simone Distinguished Service Award was established in 2007 to honor a person or persons who have made a positive impact on the RIT Hockey Program. Simone, RIT president from 1992 to 2007, spearheaded RIT's move to Division I.

Dr. Albert J. Simone Distinguished Service Award Winners

siica sei vic	c nwai a willicis
2006-07	Randy Bloechl, Chris Lerch,
	Ed Trefzger
2007-08	Mark Lessard
2008-09	Stu Hughes
2009-10	Jim Goff
2010-11	Julie Kurdziel

When RIT made the move to Division I in 2005, it was rare to hear about RIT hockey standouts continuing their dream on the ice after wowing the Ritter Arena faithful. Since 2007, 21 Tigers have moved on to play in the professional ranks. These Tigers are living their dream of playing pro hockey, spread out all over the globe, from Quebec to Italy, Germany to Slovenia, Belgium to Texas.

In April 2010, Chris Tanev was a freshman defenseman playing a key role in RIT's legendary run to the Frozen Four. Just 14 months later, Tanev had signed a professional contract with the Vancouver Canucks, becoming RIT's first player to skate in the NHL. He played in 29 regular season games and games five, six, and seven of the Stanley Cup Finals. The 21-year-old defenseman drew praise from several national media outlets in the hockey world for his poise and strong play. Tanev will look to earn a full-time spot with the Canucks for the 2011-12 season.

After the 2011 season, Tyler Brenner signed with the Toronto Maple Leafs and will look to make an immediate impact. Bobby Raymond, a 2009 graduate, was part of the 2011 Calder Cup Champion Binghamton Senators.

Steve Pinizzotto was the first Tiger to leave school early, signing a contract with the Washington Capitals in 2007, after his sophomore season. Pinizzotto played a key role in leading the Hershey Bears of the American Hockey League to back-to-back Calder Cup Championships in 2009 and 2010. In July 2011, he signed with the Vancouver Canucks.

Several RIT alumni, such as 2008 Hobey Baker Finalist Simon Lambert, Justin Hofstetter, Matt Crowell, and Stephen Burns currently play in Europe. Numerous players, including Jared DeMichiel, Dan Ringwald, and Andrew Favot, play in the ECHL, trying to fulfill a lifelong dream.

Tanev, Pinizzotto, Raymond, DeMichiel, and Brenner were invited to NHL Training Camps in 2011.

"It's exciting knowing that their dreams of playing in the NHL and receiving interest from NHL teams is that much more attainable now," says RIT Head Coach Wayne Wilson. "We've gone from a program where there was very little recognition in the pro ranks to now having guys that have a chance to make a name for themselves five, six, or even 10 years down the road at the highest level. Our players consider themselves Tigers for life and have a committed sense of pride in what they accomplished at RIT."

As an assistant coach at Bowling Green, Wilson (1988-99) mentored several players who have enjoyed excellent careers in the NHL, including Norris Trophy winner and three-time All-Star defenseman Rob Blake, while he was an assistant coach at Bowling Green University. Wilson also coached former NHL players Dan Bylsma (2009 Stanley Cup Champion Head Coach of the Pittsburgh Penguins), Todd Reirden (Pittsburgh Penguins Assistant Coach), Kevin Dahl, Nelson Emerson, Mike Johnson, Ken Klee, Peter Ratchuk, Paul Ysebart, and former Rochester American and Buffalo Sabre Brian Holzinger.



Chris Tanev played in 29 games with the Vancouver Canucks in 2010-11, plus games five, six, and seven of the Stanley Cup Finals. He will look to play a greater role in 2011-12.

Tyler Brenner signed with the Toronto Maple Leafs in 2011 and will look to make an impact right away.



Steve Pinizzotto was called up to the Washington Capitals on March 24, 2009, but did not play. He will begin 2011 training camp with the Vancouver Canucks.

Bobby Raymond helped lead the Binghamton Senators of the AHL to the 2011 Calder Cup. He was invited to the Ottawa Senators Training Camp.

Strength and Conditioning

RIT Facilities

The primary goal of the RIT Tiger Strength and Conditioning team is to provide a safe and effective environment for the student-athletes where they can reach their full fitness potential.

RIT Head Strength and Conditioning Coach Tim Insko's philosophy is to relentlessly push the pace of the workouts to maximize an individual's mental and physical development within a cohesive team atmosphere.


"Everything we do in the weight room has the ultimate purpose of winning on the ice," said Insko.

Insko uses a research-based approach to address common injuries in a sport while developing explosiveness and core stability.


"My belief is that a well-trained, mentally tough athlete will always beat talent alone," said Insko.

► Tiger Power Den

The Tiger Power Den is a 3,000-square-foot facility that was designed to breed success. The newly remodeled, modern facility is an optimal environment for all RIT student-athletes.











Frank Ritter Memorial Ice Arena





Hale Recreational Pool





George H. Clark Gymnasium

Varsity Track and Field





Tiger Power Den



Tennis Center



Judson Competition Pool



Gordon Field House Indoor Track



Wiedman Fitness Center

The Tigers would like to thank the following corporate sponsors





















Follow all the action at

www.ritathletics.com

Follow RIT Athletics on Twitter at twitter.com/RITsports



Watch us on YouTube at the RITAthletics channel





LANDSMAN

ROCnow



AM M&T Bank

CHRISTA







Rochester Institute of Technology | www.ritathletics.com | 2011-12 Men's Ice Hockey | RIT Hockey: A Tradition of Excellence



RIT At A Glance

FOUNDED IN 1829, Rochester Institute of Technology is a privately endowed, coeducational university with nine colleges emphasizing career education and experiential learning.

THE CAMPUS occupies 1,300 acres in suburban Rochester, the third-largest city in New York state. RIT also has international campuses in Eastern Europe and Dubai.

THE RIT STUDENT BODY consists of approximately 14,225 undergraduate and 2,980 graduate students. Enrolled students represent all 50 states and more than 100 countries.

RIT is an internationally recognized leader in preparing deaf and hard-of-hearing students for successful careers in professional and technical fields. The university provides unparalleled access and support services for the more than 1,300 deaf and hard-of-hearing students who live, study, and work with hearing students on the RIT campus.

RIT's ACADEMIC CALENDAR currently operates within a quarter system with the typical academic year consisting of fall, winter, and spring quarter. Effective September 2013, RIT will convert its academic calendar to a semester system with the typical academic year including fall and spring semesters.

RIT ALUMNI number over 110,000 worldwide.

COOPERATIVE EDUCATION provides paid career-related work experience in many degree programs. RIT has the fourth-oldest and one of the largest cooperative education programs in the world, annually placing more than 3,500 students in more than 5,500 co-op assignments with nearly 2,000 employers across the United States and overseas.

COLLEGES: College of Applied Science and Technology (School of Engineering Technology, School of International Hospitality and Service Innovation); E. Philip Saunders College of Business; B. Thomas Golisano College of Computing and Information Sciences; Kate Gleason College of Engineering; College of Health Sciences and Technology; College of Imaging Arts and Sciences (School for American Crafts, School of Art, School of Design, School of Film and Animation, School of Photographic Arts and Sciences, School of Print Media); College of Liberal Arts; National Technical Institute for the Deaf; College of Science. Other degree-granting academic units: Center for Multidisciplinary Studies; Golisano Institute for Sustainability.

DEGREES: RIT offers associate degree programs: AS, AOS, AAS; bachelor's degree programs: bachelor of fine arts (BFA) and bachelor of science (BS); master's degree programs: master of architecture (M.Arch.), master of business administration (MBA), master of engineering (ME), master of fine arts (MFA), master of science (MS), and master of science for teachers (MST). Doctoral (Ph.D.) programs are offered in astrophysical sciences and technology, color science, computing and information sciences, imaging science, microsystems engineering, and sustainability.

WALLACE LIBRARY is a multimedia center offering a vast array of resource materials. The library provides access to more than 250 electronic databases, 36,000 electronic journals, and 75,000 e-books. Resource materials also include more than 12,000 audio, film, and video titles and more than 500,000 books and print journals.

HOUSING: Many of RIT's full-time students live in RIT residence halls, apartments, or townhouses on campus. On-campus fraternities, sororities, and special-interest houses are also available. Freshmen are guaranteed housing.

STUDENT ACTIVITIES: Major social events and activities are sponsored by the College Activities Board, Residence Halls Association, sororities, fraternities, and special-interest clubs of many kinds. There are more than 200 clubs and student organizations on campus.

RIT offers a wide variety of activities for students at all levels of ability. More than 50 percent of our undergraduate students participate in intramural sports ranging from flag football to golf and indoor soccer. Facilities include the Gordon Field House, featuring two swimming pools, a fitness center, indoor track and an event venue with seating for 8,500; the Hale-Andrews Student Life Center, with five multipurpose courts, eight racquetball courts, and a dance/aerobics studio; the Ritter Ice Arena; outdoor tennis courts; an all-weather track; and athletic fields.

VISITS TO CAMPUS are encouraged and may be arranged in advance by calling 585-475-6631. Deaf and hard-of-hearing students may arrange campus visits by calling 585-475-6700 (voice/TTY), or toll free in the U.S. and Canada at 866-644-6843 (voice/TTY), or by videophone at 585-743-1366.

HOME PAGE: www.rit.edu E-MAIL: admissions@rit.edu

UNIVERSITY COLORS: Orange and brown UNIVERSITY MASCOT: Bengal tiger "Ritchie" UNIVERSITY ATHLETIC TEAMS: Tigers



Greater Rochester International Jazz Festival

High-tech industry, entertainment, history and culture, sports and recreation—you'll find it all in Rochester. The Genesee River—one of the few north-flowing rivers in the world—cuts through the center of the city, where it tumbles 96 feet at High Falls before flowing into Lake Ontario.

The Greater Rochester area is home to more than 1 million people, making it the third-largest metropolitan area in New York state. There are more than a dozen colleges and universities located in the area, where more than 60,000 undergraduate and graduate students call Rochester "home." RIT's 1,300-acre campus is located in the suburb of Henrietta, about six miles from downtown.

First settled in the early 1800s, Rochester quickly became the largest flour-producing city in the world. Today, the community is frequently labeled the "World's Imaging Center," due in part to the corporate influence of Eastman Kodak, Xerox, and Bausch & Lomb. The area is also home to high-profile companies like Wegmans Food Markets, Paychex, and Constellation Brands. Residents can see several high-profile off-Broadway shows at Geva Theatre or the Auditorium Theater, or attend one of the city's several weekend festivals such as Corn Hill or Park Avenue. Good suburban public schools, affordable housing, and ease of commute are also some


of the reasons Rochester was ranked by *Expansion Management* magazine as having the best quality of life among the top 50 metro areas in the United States. *Places Rated Almanac* ranked Rochester as the sixth best place to live in America. These are among a number of national rankings that you will find on Rochester, ranging from *U.S. News & World Report* to *Popular Science*.

► Explore the Finger Lakes and Lake Ontario From the wine country of the Finger Lakes (nearly

100 wineries) to the shores of Lake Ontario, Greater Rochester has a rich and vibrant character. You will find historic architecture, festivals, and plenty of shopping, dining, and entertainment options throughout the region. If you love the outdoors, there are parks, beaches, golf courses, ski resorts, mountains, gorges, lakes, and streams to provide opportunities for recreation and sightseeing. RIT is also a proud partner of the New York Wine & Culinary Center, located in nearby Canandaigua.

A sports town during any season, Rochester is home to several professional sports teams, including the Red Wings (baseball), Americans (ice hockey), Knighthawks (indoor lacrosse), and the Rhinos (soccer). Each summer, the Buffalo Bills training camp comes to town. Rochester is also home to an annual major tournament on the LPGA tour at Locust Hill Country Club, the LPGA Championship. World-ranked Oak Hill Country Club also hosted the 2008 PGA Senior Championship and will host the 2013 PGA Championship. In addition, the fabled course has been the site of many other major golf championships, including the 1989 U.S. Open and 1995 Ryder Cup.

If that is not enough, you can always cheer on the Tigers, where RIT is home to 24 varsity teams. Visit www.ritathletics.com to learn more.



Rochester is home to the historic George Eastman House, one of the area's top tourist attractions.



Geva Theatre, the area's premier performing arts center



Frontier Field, home to the Red Wings



City of Rochester skyline



Park Point at RIT



George Eastman Quad



Global Village

Academic & Athletic Success

Atlantic Hockey at a Glance



Scott Knowles



Trevor Eckenswiller



Mike Demose



Mike McInally



Sarah Dagg

For more than a century, the standard for intercollegiate athletics has been established at Rochester Institute of Technology, where student-athletes excel both in the classroom and in competition

U.S. News & World Report has named RIT one of the leading comprehensive universities in the north in terms of academic reputation for more than two decades. RIT's student-athletes are no exception.

Last year, student-athletes posted an impressive 3.22 grade-point average on a 4.0 scale, exceeding the university average of 3.05. During the spring quarter, an unprecedented 74 athletes recorded perfect 4.0 GPAs. The men's hockey team held the second highest grade-point average among all RIT men's athletics teams at 3.23. Scott Knowles (marketing) and Trevor Eckenswiller (biomedical sciences) recorded the two highest grade-point averages on the men's hockey team in 2010-11.

Today, RIT offers 24 varsity sports, including men's and women's cross country, men's and women's crew, men's and women's soccer, women's tennis, and women's volleyball in the fall. Winter competition includes men's and women's basketball, men's and women's ice hockey, men's and women's swimming, men's and women's indoor track, and wrestling. Spring competition features baseball, men's and women's crew, men's and women's lacrosse, softball, men's tennis, and men's and women's outdoor track.

Each year, more than 550 student-athletes compete on RIT athletics teams. Ten percent of these athletes are deaf or hard-of-hearing students enrolled in the National Technical Institute for the Deaf, one of RIT's nine colleges.

With the exception of men's ice hockey, which will be playing its seventh season as a Division I program, RIT is a Division III institution that joined the NCAA in 1958. The Tigers compete in the Atlantic Hockey Association and Eastern Collegiate Athletic Conference (ECAC), and this season, the Division III programs join the Liberty League.

Numerous student-athletes have been honored for their excellent work not only on the field, but in the classroom. This past season, men's track and field and wrestling standouts **Mike Dempsey** and **Mike McInally** shared the Male Senior Athlete of the Year, while **Sarah Dagg** of the women's hockey team garnered the Female Athlete of the Year Award.

In just two seasons at RIT, Dempsey rewrote the record book in the pole vault, earning four All-American honors. In 2010, Dempsey earned national runner-up honors at 2010 NCAA Division III Indoor and Outdoor Track and Field Championships. He was named the Empire 8 Conference and United States Track and Field and Cross Country Coaches Association (USTFCCCA) Atlantic Region Field Athlete of the Year. In 2011, Dempsey placed fifth at the NCAA Indoor Championships, and seventh at the Outdoor Championships, earning All-American honors in each. He holds the school record in both the indoor and outdoor pole vault with identical leaps of 5.16 meters. Dempsey, a 2011 Capital One/Co-SIDA Academic All-American, was a seven-time Empire 8 and five-time RIT Male Athlete of the Week.

McInally is one of the most decorated wrestlers in RIT's storied history. A two-time national runner-up and four-

time participant in the NCAA Championships, McInally finished his career at RIT with a 141-20 record, including a 56-2 record in dual meets. After finishing 68-14 with a pair of NCAA Championship appearances over his first two seasons, McInally broke out as a junior in 2008-09, winning his first 31 matches at 125 lbs., before finishing 35-2, earning national runner-up honors. After missing all but one match in 2009-10 due to a serious neck injury, he came back strong in 2010-11, winning his first 20 matches at 133 lbs. en route to his second national runner-up honor, finishing 37-4. McInally's 141 wins and 56 dual victories are the second most in program history. He is a 10-time RIT Male Athlete, two-time ECWC Rookie and four-time ECWC Player of the Week, and won 10 tournament titles in his four seasons.

Dagg was named the Laura Hurd Award Winner as the Division III National Women's Ice Hockey Player of the Year in 2011. A three-year captain, Dagg led RIT to by far its greatest season in program history, as the Tigers finished as the national runner-up. The Tigers were the No. 1 team in the nation for a majority of the season, finishing 26-2-2, while winning their first ECAC West Championship. Dagg finished with 18 goals and 24 assists in 30 games, fourth-best nationally, en route to earning 2011 ECAC West Player of the Year and All-ECAC West first team honors. In addition, Dagg was named a RBK AHCA All-American for the third straight year and earned USCHO.com first team honors. Dagg enjoyed a storybook four-year career at RIT, leading the Tigers to an 85-17-7 mark, while becoming the program's all-time leading scorer with 154 points (63-91-154) in 109 games. After scoring 27 points as a freshman, she led the Tigers in scoring with 40 points (16-24-40), as RIT finished 21-3-2 in 2008-09 and was ranked as high as No. 2 nationally. She was named an All-ECAC West second team selection and an RBK AHCA second team All-American. In 2009-10, Dagg set a career-high with 45 points (17-28-45) and was an RBK AHCA first team All-American, and earned All-ECAC West first team honors.

Lou Spiotti Jr., Executive Director for the Center of Intercollegiate Athletics, believes that the student-athletes' remarkable cumulative GPA is a testament to their hard work not only the playing field, but the classroom as well.

"The RIT student-athletes epitomize the Greek ideal of 'sound body, sound mind," said Spiotti. "The discipline and work ethic required to succeed in athletics are transferable skills. Our athletes succeed in many aspects of their lives because they understand and embrace the world of competition and achievement both on the field of play and in the classroom. They push themselves to reach for higher levels of success. I believe that for them to be as good as they have demonstrated takes focus, discipline, goal setting, good health and stamina, and excellent time management skills. All these things and more help them not only to progress through their college years, but also to excel. Thus, we have our student-athletes achieving a 3.22 overall grade-point average, which is significantly higher than the general student population."

A new chapter in the history of college hockey was ushered into existence when the Atlantic Hockey Association was created on June 30, 2003, by nine charter members. The sixth Division I men's ice hockey conference arose when the founding members—American International, Bentley, Canisius, Connecticut, Holy Cross, Mercyhurst, Quinnipiac, Sacred Heart, and the United States Military Academy (Army)—required an organization that represented their specific needs. The group of nine broke away from their former conference affiliation, the Metro Atlantic Athletic Conference, and formed a conference specific to the sport of ice hockey.

Robert DeGregorio, former commissioner of Hockey East, was named the conference's first commissioner and played an integral role in the development of the league as play between the nine squads began in the fall of 2003. As the season unfolded, the fledgling conference made its mark in college hockey with victories over non-conference opponents, along with an exciting chase to claim the first-ever regular season title. Holy Cross secured the title, and followed up that feat by capturing the tournament championship, sending the Crusaders to the NCAA Tournament for the first time in the program's, and the league's, history.

Since the 2006-07 season, AHA's conference championship has been held at Blue Cross Arena in downtown Rochester.

RIT, in its first season as a member of the conference, won the regular season title but was unable to participate in the Atlantic Hockey Tournament due to NCAA regulations. An all-service academy championship ensued, as Air Force defeated Army to earn a berth into the 2007 NCAA Tournament.

During the 2007-08 season, five teams entered the final two weekends of the regular season with a chance to secure the top seed. Army earned the top seed, but it was Air Force that defeated Mercyhurst in double overtime to claim its second straight conference title.

In 2008-09, Air Force and RIT split the regular season title, both with what was then an AHA record-setting total of 42 points. For the third straight season, the Falcons won the conference tournament blanking Mercyhurst.

RIT set conference records with 22 wins and 45 points, rolling to the 2009-10 AHA regular season title. It was no different in the postseason, as RIT outscored its foes 18-5 in winning its four playoff games, including a 6-1 win over Sacred Heart in the championship game.

Last season, RIT won its fourth regular season title in the last five seasons, setting up a champion-ship contest against Air Force. The Tigers would out-shoot Air Force 40-24, but could not solve Jason Torf, who was perfect in goal for the Falcons. Jacques Lamoureux scored the game's lone goal on a

power-play late in the second period to lift Air Force to its fourth AHA Championship in five years with a 1-0 win.

Success in the classroom is as important as success on the ice among the member institutions of Atlantic Hockey. A total of 140 student-athletes were named to the 2009-10 Atlantic Hockey All-Academic squad in recognition of their outstanding scholastic achievement. Atlantic Hockey athletes have also contributed their time off the ice to numerous charitable organizations as a way of saying thanks to their many supporters.

Currently, Atlantic Hockey spans a total of five states: four in the northeast and one western state, reaching from the Atlantic Ocean to the banks of the Great Lakes and out to the Colorado Rocky Mountains. Robert Morris and Niagara will join the conference for the 2010-11 season. Members reside in Connecticut (University of Connecticut, Quinnipiac, Sacred Heart), Massachusetts (American International, Bentley, Holy Cross), New York (Army, Canisius, Niagara, RIT), Pennsylvania (Mercyhurst, Robert Morris), and Colorado (Air Force).

For more information, visit the Atlantic Hockey Association website online at www.atlantichockeyonline.com.

Fri., March 16, Semifinals—4:05 p.m. and 7:35 p.m., Sat. March 17, Championship—7:05 p.m. Tickets will be available at the arena box office, online at Ticketmaster.com, Ticketmaster charge by phone at (585) 232-1900, or any Ticketmaster ticket center.



National anthem before the Atlantic Hockey Semifinal contest between Air Force and RIT at the Blue Cross Arena on March 15, 2008.

Atlantic Hockey Year in Review

Tigers in the Community

▶ 2010-11 Atlantic Hockey Association Final Standings

RIT#	15-5-7	.685	37	95	64	19-11-8	.605	128	99
Air Force*	14-7-6	.630	34	106	85	20-12-6	.605	137	115
Holy Cross	14-8-5	.611	33	97	73	17-16-5	.513	128	118
Niagara	15-10-2	.593	32	99	92	18-13-4	.571	124	120
Robert Morris	13-9-5	.574	31	89	72	18-12-5	.586	107	97
Connecticut	13-12-2	.519	28	87	90	15-18-4	.459	114	133
Mercyhurst	12-13-2	.481	26	98	80	15-18-4	.459	131	112
Canisius	10-12-5	.463	25	76	83	13-19-6	.421	110	135
Army	10-13-4	.444	24	69	84	11-20-4	.371	86	115
Bentley	9-13-5	.426	23	70	88	10-18-6	.382	86	117
Sacred Heart	5-16-6	.296	16	75	112	6-25-6	.243	95	173
AIC	7-19-1	.278	15	75	113	8-24-1	.258	85	140
Adlantia II.a alaas Daasalaa C	C1								

- # Atlantic Hockey Regular Season Champion
- * Atlantic Hockey Tournament Champion

► Post-Season Awards

Award	Player - Team
Player of the Year	Paul Zanette - Niagara
Rookie of the Year	Taylor Holstrom - Mercyhurst
Coach of the Year	Paul Pearl - Holy Cross
Best Defensive Forward	Rob Linsmayer - Holy Cross
Best Defensemen	Denny Urban - Robert Morris
Individual Sportsmanship Award	Furman South - Robert Morris
Team Sportsmanship Award	Air Force
Regular Season Scoring Trophy	Paul Zanette - Niagara
Regular Season Goaltending Award	Shane Madolora - RIT

▶ Goaltending Leaders

1)	Shane Madolora - RIT	22	22	1352:41	1.95	14	2	6	5	1	44	630	.935
2)	Adam Roy - HC	16	15	943:46	2.10	9	3	3	2	1	33	376	.919
3)	Brooks Ostergard - RMU	21	19	1185:55	2.53	11	7	2	0	2	50	573	.920
4)	Joe Calvi - BEN	16	14	854:37	2.74	4	5	3	0	2	39	393	.910
5)	Ryan Leets - ARMY	11	11	653:00	2.76	3	5	3	0	0	30	354	.922
6)	Chris Noonan - NIA	13	12	652:24	2.76	6	3	1	1	2	30	297	.908
7)	Ryan Zapolski - MH	25	25	1497:14	2.77	11	12	2	2	2	69	826	.923
8)	Jason Torf - AFA	24	24	1315:00	3.10	11	6	3	0	3	68	607	.899
9)	Cody Campbell - NIA	11	9	571:39	3.15	4	5	1	0	5	30	278	.903
10)	Jay Clark - ARMY	17	16	988:20	3.22	7	8	1	0	1	53	451	.895

Pl. Name (School)

#4 Air Force 1

► First Team All-Conference

Name	Yr	Pos	School
Paul Zanette	Sr.	F	Niagara
Bryan Haczyk	Sr.	F	Niagara
Nathan Longpre	Sr.	F	Robert Morri
Denny Urban	Sr.	D	Robert Morri
Scott Mathis	Jr.	D	Air Force
Shane Madolora	So.	G	RIT

► Second Team All-Conference

Name	Yr	Pos	School
Jacques Lamoureaux	Sr.	F	Air Force
Cory Conacher	Sr.	F	Canisius
Tyler Brenner	Jr.	F	RIT
Marcel Alvarez	Jr.	D	Army
Chris Saracino	So.	D	RIT [*]
Ryan Zapolski	Sr.	G	Mercyhurst

► Third Team All-Conference

Name	Yr	Pos	School
Cody Omilusik	Sr.	F	Army
Scott Pitt	Sr.	F	Mercyhurst
Andrew Favot	Sr.	F	RIT
Jeff Terminesi	Sr.	D	Mercyhurst
Tim Kirby	Jr.	D	Air Force
Ryan Annesley	Sr.	D	Niagara
Brooks Ostergard	Jr.	G	Robert Morr

► All-RookieTeam

Name	Pos	School
Cole Schneider	F	Connecticut
Taylor Holstrom	F	Mercyhurst
Ryan Rashid	F	Niagara
Adam McKenzie	D	Air Force
Jeffrey Reppucci	D	Holy Cross
Jason Torf	G	Air Force

Scoring Leaders—Points			
Pl.	Name (School)	Points	
1)	Paul Zanette (Niagara)	43	
2)	Bryan Haczyk (Niagara)	38	
3)	Jacques Lamoureax (Air Force)	36	
4)	Nathan Longpre (Robert Morris)	35	
5)	Denny Urban (Robert Morris)	32	
6)	Derrick Burnett (Air Force)	31	
	Andrew Favot (RIT)	31	
8)	Cory Conacher (Canisius)	30	
	Scott Pitt (Mercyhurst)	30	
10)	Tyler Brenner (RIT)	29	

► Scoring Leaders — Goals

1)	Bryan Haczyk (Niagara)	25		
2)	Paul Zanette (Niagara)	21		
3)	Tyler Brenner (RIT)	18		
	Jacques Lamoureax (Air Force)	18		
	Cody Conacher (Air Force)	18		
6)	Cody Omilusik (Army)	16		
7)	Matt Gingera (Sacred Heart)	15		
8)	Everett Sheen (Holy Cross)	14		
	Scott Pitt (Mercyhurst)	14		
10)	Scott Arnold (Niagara)	13		
	Andrew Olson (Connecticut)	13		
► Scoring Leaders – Assists				
Pl.	<u> </u>	Assists		
1)	Denny Urban (Robert Morris)	27		
2)	Derrck Burnett (Air Force)	23		

1)	Denny Urban (Robert Morris)	27
2)	Derrck Burnett (Air Force)	23
	Nathan Longpre (Robert Morris)	23
4)	Andrew Favot (RIT)	22
	Paul Zanette (Niagara)	22
6)	Taylor Holstrom (Mercyhurst)	21
7)	Giancarlo Iuorio (Niagara)	20
	Danny Colvin (Army)	20
	Ben Lynch (RIT)	20
	*	



Play-in Games, March 5, 201	1 (single game)
#7 Mercyhurst 5	#5 Robert Morris 1
#8 Canisius 6	#4 Niagara 3
#12 AIC 6	#9 Army 3
#11 Sacred Heart 6	#10 Bentley 3
Quarterfinals, March 11-12-1	3, 2011 (Best of 3)
#1 RIT 2	#12 AIC 0
#2 Air Force 2	#11 Sacred Heart 0
#3 Holy Cross 2	#8 Canisius 1
#6 Connecticut 2	#7 Mercyhurst 0
Semifinals, March 18, 2011,	Blue Cross Arena
#1 RIT 4	#6 Connecticut 2
#2 Air Force 3	#3 Holy Cross 2
Championship, March 19, 201	1, Blue Cross Arena
#1 RIT 0	#2 Air Force 1
0044NOAA F+ D'1 C'E	



RIT players and coaches are extremely active in the Rochester community, working with several causes over the last few seasons. On Jan. 30, 2010, RIT fans traded orange apparel for pink over the weekend and in the process raised \$21,248 to fight cancer. Zeta Tau Alpha sorority teamed up with the RIT men's and women's hockey teams in the "Pink Rink" event, where Ritter Arena transformed into a sea of pink. Pink Tiger jerseys were auctioned off and proceeds reached \$9,248. Jersey proceeds went to Rochester General Hospital's Lipson Cancer Center. Zeta Tau Alpha also raised more than \$12,000 from T-shirt sales. Those sales benefited the Susan G. Komen Cancer Foundation. Last season, the Tigers raised \$7,000 through the sale of special black jerseys to support the late Craig Charron of the Rochester Americans in his fight against cancer.











RIT's 2010 Frozen Four Run

2011-12 Opponent Profiles









RIT was the only team in Division I to win both its conference regular season and conference championships. The Tigers set AHA records with 22 wins and 45 points en route to capturing their third regular season title in four seasons. The Tigers continued their success into the Atlantic Hockey Tournament, sweeping Connecticut in the quarterfinals before shutting out Canisius 4-0 in the semifinals, and trouncing Sacred Heart 6-1 in the championship game on March 20.

From there, it was on to the NCAA East Regional in Albany, where RIT upset No. 2 overall seed Denver 2-1, and advanced to the Frozen Four after defeating No. 12 New Hampshire 6-2 in the regional final.



RIT's storybook season ended in the Frozen Four semifinal to national runner-up Wisconsin in front of a program record crowd of 34,954 fans. The Tigers finished the season ranked No. 10 in the *USA Today/USA Hockey Magazine* national poll, and were ranked as high as ninth.

RIT set school records with 28 wins, and a 12-game winning streak. After starting 0-5, RIT rolled to a 28-7-1 mark over its final 36 games.

The Tigers finished fifth nationally in goals per game (3.54) and fourth in scoring defense (2.20), a school record. RIT was fourth nationally in scoring margin (1.34). RIT was the only team to be in the top five nationally in all three categories.













Air Force Academy

All I dide Academy
Location
Founded
Enrollment4,400
Nickname Falcons
Colors Blue and Silver
Rink Cadet Ice Arena
Capacity2,502
ConferenceAtlantic Hockey Association
Head CoachFrank Serratore
Career Record/Season 283-331-53/19th
Assistant CoachesMike Corbett
Capt. Andy Berg
2009-10 Record20-12-6 (14-7-6 AHA)
Post-season Won AHA Championship
Advanced to NCAA First Round
Series record Air Force leads 14-13-3
First meeting Nov, 30, 1990, at Air Force
Last meeting March 19, 2011, in Rochester *
RIT vs. opponent in 2010-11 1-2-1
Last RIT home win Feb. 4, 2011, 1-0 (OT)
Last RIT road win Jan. 6, 2009, 3-2 (OT)
Last Air Force home win Nov. 7, 2010, 4-3
Last Air Force road win Feb. 28, 2009, 3-1
Last tie Feb. 5, 2011, 5-5 (OT)
RIT Current streak vs. team Lost 1
Website goairforcefalcons.com
Hockey SID Dave Toller
Office Phone (719) 333-3478
E-maildave.toller@usafa.edu
Pressbox Phone (719) 472-1554
* Game was played at the Blue Cross Arena

2011-12 Meetings

Fri., Nov. 11, Ritter Arena	7:05 լ	ρ.m.
Fri., Feb. 3, Colorado Springs, Colo 1	0:05 j	p.m.
Sat., Feb. 4, Colorado Springs, Colo	9:05 j	p.m.



► American International College

LocationSpringfield, Mass.
Founded
Enrollment
Nickname Yellow Jackets
Colors Black, White, and Gold
Rink Olympia Ice Center
Capacity
Conference Atlantic Hockey Association
Head Coach
Career Record/Season 272-483-56/28th
Assistant Coaches Mike Field
Casey Balog
2010-11 Record8-24-1 (7-19-1 AHA)
Post-season Lost in AHA Quarterfinals
Series record RIT leads 17-3-1
First meetingJan. 26, 1986, at AIC
Last meeting March 12, 2011, at RIT
RIT vs. opponent in 2010-113-1-0
Last RIT home win March 12, 2011, 5-1
Last RIT road win Dec. 3, 2010, 4-0
Last AIC home win Dec. 4, 2010, 6-2
Last AIC road win Feb. 2, 2008, 3-1
Last tie Jan. 11, 1992, 4-4 (OT)
RIT Current streak vs. team Won 2
Website www.aicyellowjackets.com
Hockey SID Katie Elle
Office Phone (413) 654-1425
E-mailkatelyn.elie@aic.edu
Pressbox Phone (413) 205-3930
0044 40 88 - 15

▶ 2011-12 Meetings

Fri., Dec. 9, Ritter Arena
Sat., Dec. 10, Ritter Arena7:05 p.m.



Army

► Army
Location West Point, N.Y.
Founded
Enrollment
Nickname Black Knight
Colors Black, Gold, and Gra
Rink Tate Rin
Capacity
Conference Atlantic Hockey Associatio
Head CoachBrian Rile
Career Record/Season 94-122-36/8t
Assistant Coach Trevor Larg
2010-11 Record11-20-4 (10-13-4 AHA
Post-season Lost in AHA First Roun
Series record RIT leads 8-2-
First meetingDec. 29, 2006, at Arm
Last meeting Jan. 8, 2011, at Arm
RIT vs. opponent in 2010-11 1-0-
Last RIT home win
Last RIT road win Jan. 8, 2011, 5-
Last Army home win Dec. 29, 2006, 2-
Last Army road win Nov. 14, 2008, 5-
Last tie Jan. 7, 2011, 1-1 (OT
RIT Current streak vs. team $\ldots\ldots$. Won
Websitewww.goARMYsports.com
Hockey SID Ryan Yanosha
Office Phone (845) 938-719
E-mailRyan.Yanoshak@usma.ed
Pressbox Phone (845) 938-511

2011-12 Meetings

Fri., Nov. 4, Ritter Arena		.n
Sat., Nov. 5, Ritter Arena	7:05 p	.n



► Bentley University

Bentley University
LocationWaltham, Mass.
Founded
Enrollment3,958
NicknameFalcons
ColorsBlue and Gold
Rink John A. Ryan Skating Arena
Capacity1,200
Conference Atlantic Hockey Association
Head Coach Ryan Soderquist
Career Record/Season 109-172-34/9th
Assistant Coaches
Ben Murphy
2010-11 Record10-18-6 (9-13-5 AHA)
Post-season Lost in AHA First Round
Series record
First meeting
Last meeting Jan. 30, 2010 at RIT
RIT vs. opponent in 2010-111-0-1
Last RIT home winJan. 14, 2011, 4-1
Last RIT road win Jan. 3, 2009, 4-2
Last Bentley home win Feb. 24, 2007, 7-6
Last Bentley road winJan. 30, 2010, 5-4
Last tie Jan. 15, 2011, 3-3 (OT)
RIT Current streak vs. team Tied 1
Websitewww.bentley.edu/athletics/
Hockey SID Kyle Mack
Office Phone (781) 891-2417
E-mailkmack@bentley.edu
Pressbox Phone (646) 387-2427

2011-12 Meetings

Fri.,	Jan.	20,	Waltham,	Mass		 	.7:05	p.:
Sat	Ian	21	Waltham	Mass			7.05	n i



► Canisius College

LocationBuffalo, N.Y.
Founded
Enrollment3,490
NicknameGolden Griffins
ColorsBlue and Gold
Rink Buffalo State Sports Arena
Capacity
Conference Atlantic Hockey Association
Head Coach Dave Smith
Career Record/Season
Assistant Coaches
Scott Gray
2010-11 Record13-19-6 (10-12-5 AHA)
Post-season Lost in AHA Quarterfinal
Series record
First meetingJan. 10, 1974, at Canisius
Last meeting Feb. 13, 2011, at Canisius
RIT vs. opponent in 2010-113-0-0
Last RIT home winFeb.11, 2011, 3-0
Last RIT road win Jan. 13, 2011, 6-0
Last Canisius home win Feb. 10, 2008, 5-4
Last Canisius road win Feb. 2, 2007, 4-1
Last tie Feb. 2, 1996, 2-2 (OT)
RIT Current streak vs. team Won 8
Websitewww.gogriffs.com
Hockey SID Jason Veniskey
Office Phone (716) 888-3767
E-mailveniskej@canisius.edu
Pressbox Phone (716) 615-5316

▶ 2011-12 Meetings

•	
Thu., Oct. 20, Buffalo, N.Y	7:05 p.m
Thu., Feb. 9, Buffalo, N.Y	7:05 p.m
Sat., Feb. 11, Ritter Arena	7:05 p.m



University of Connecticut

University of Connecticut
LocationStorrs, Conn.
Founded
Enrollment
NicknameHuskies
ColorsFlag Blue and White
RinkMark Edward Freitas Ice Forum
Capacity2,000
Conference Atlantic Hockey
Head Coach Bruce Marshall
Career Record/Season 316-354-64/24th
Assistant CoachesDavid Berard
Josh Robinson
2009-10 Record15-18-4 (13-12-2 AHA)
Post-season Lost in AHA Quarterfinals
Series record RIT leads 17-6-1
First meeting Nov. 8, 1985, at RIT
Last meeting
RIT vs. opponent in 2010-113-0-0
Last RIT home win Nov. 13, 2010, 5-3
Last RIT road winJan. 15, 2010, 4-0
Last Connecticut home win Jan. 16, 2010, 2-1
Last Connecticut road win Jan. 19, 2007, 4-3
Last tie Jan. 26, 2008, 1-1 (ot)
RIT Current streak vs. team Won 5
Websitewww.UConnHuskies.com
Hockey SID Matt Lee
Office Phone (860) 486-1498
E-mailmatthew.2.lee@uconn.edu
Pressbox Phone (860) 486-6745
* Game played at Blue Cross Arena, RIT, 4-2

2011-12 Meetings

Fri., Dec. 2, Storrs, Conn	:05 p	o.m
Sat., Dec. 3, Storrs, Conn	:05 p	o.m



► Ferris State University

Ferris State University
Location Big Rapids, Mich.
Founded
Enrollment
Nickname Bulldogs
Colors Crimson and Gold
RinkEwigleben Ice Arena
Capacity2,493
Conference
Head CoachBob Daniels
Career Record/Season 308-350-74/20th
Associate Head Coach Drew Famulak
Assistant Coach Mark Kaufman
2010-11 Record 18-16-5 (12-12-4 CCHA)
Post-season Lost in CCHA Quarterfinal
Series record First meeting
First meetingnone
Last meeting none
RIT vs. opponent in 2010-110-0-0
Last RIT home winnone
Last RIT road winnone
Last Cornell home winnone
Last Cornell road winnone
Last tie none
RIT Current streak vs. team none
Website: www.ferrisstatebulldogs.com
Hockey SID Katie Carito
Office Phone (231) 591-2336
E-mail caritok@ferris.edu
Pressbox Phone (231) 591-2397
* Game played at Blue Cross Arena

2011-12 Meeting

Fri., Dec. 30, Burlington, Vt. 4 p.m.



► College of the Holy Cross

Location
Founded
Enrollment
NicknameCrusader
Colors Royal Purpl
Rink Hart Cente
Capacity1,60
Conference Atlantic Hocke
Head CoachPaul Pear
Career Record/Season 243-242-59/17tl
Assistant Coaches Brian Akashia
Jason Smit
Rob Godfre
2010-11 Record17-16-5 (14-8-5 AHA
Post-season Lost in AHA Semifina
Series record RIT leads 20-6-
First meeting Dec. 18, 1972, at Holy Cros
Last meeting Jan. 22, 2011, at Holy Cros
RIT vs. opponent in 2010-111-0-
Last RIT home winJan. 9, 2010, 2-
Last RIT road winJan. 21, 2011, 4-
Last Holy Cross home win Nov. 27, 1981, 4-
Last Holy Cross road win March 13, 2009, 5-
Last tie Jan. 22, 2011, 3-3 (OT
RIT Current streak vs. team Tied
Websitewww.goholycross.com
Hockey SID Jim Wrobe
Office Phone (508) 793-258
E-mailjwrobel@holycross.ed
Pressbox Phone(508) 793-397
0044 40 Mastings

2011-12 Meetings

Fri., Nov. 18, Ritter Arena	7:05 p.m
Sat., Nov. 19, Ritter Arena	7:05 p.m



Lake Superior State University

Location Sault Ste. Marie, Mic
Founded
Enrollment
NicknameLake
Colors Royal Blue and Go
Rink
Capacity4,00
Conference
Head CoachJim Roqu
Career Record/Season 85-108-39/7
Assistant Coach Tim Christia
2010-11 Record 13-17-9 (8-12-8 CCHA
Post-season Lost in CCHA Quarterfin
Series recordFirst meeting
First meetingnoi
Last meeting
RIT vs. opponent in 2010-110-0
Last RIT home winnoi
Last RIT road win
Last Mercyhurst home win
Last Mercyhurst road win noi
noi
Last tie
RIT Current streak vs. teamnoi
Websitewww.lssulakers.com/landing/ind
Hockey SIDDianna Alle
Office Phone (906) 635-260
E-maildallen@lssu.ec
Pressbox Phone (906) 635-284
Game played at Blue Cross Arena

▶ 2011-12 Meeting

Thu., Dec. 29, Burlington, Vt. 4 p.m.



Mercyhurst College

wiercynurst oonege
Location Erie, Pa.
Founded
Enrollment
NicknameLakers
Colors Green, Blue, and White
Rink Mercyhurst Ice Center
Capacity
Conference Atlantic Hockey
Head CoachRick Gotkin
Career Record/Season
Assistant CoachesBobby Ferraris
Peter Aubry
Neil Graham
2010-11 Record15-18-4 (12-13-2 AHA)
Post-season Lost in AHA Quarterfinal
Series record
First meeting Nov. 13, 1988, at Mercyhurst
Last meeting Jan. 29, 2011, at RIT
RIT vs. opponent in 2010-112-0-1
Last RIT home win Dec. 13, 2008, 5-3
Last RIT road win Dec. 11, 2010, 4-2
Last Mercyhurst home win Feb. 5, 2006, 4-3
Last Mercyhurst road win Nov. 16, 2007, 6-3
March 20, 2009, 5-4 (ot) *
Last tie Jan. 29, 2011, 3-3 (ot)
RIT Current streak vs. team Tied 1
Website hurstathletics.com
Hockey SIDDavid Leisering
Office Phone (814) 824-3338
E-mail dleisering@mercyhurst.edu
Pressbox Phone (814) 824-2525
* Game played at Blue Cross Arena

▶ 2011-12 Meetings

<u> </u>	
Fri., Oct. 28, Erie, Pa	7:05 p.m
Fri., Jan. 27, Ritter Arena	7:05 p.m
Sat., Jan. 28, Ritter Arena	7:05 p.m



► Niagara University

i i i i i i i i i i i i i i i i i i i
LocationNiagara University, N.Y.
Founded
Enrollment3,853
NicknamePurple Eagles
ColorsPurple and White
Rink
Capacity2,100
Conference Atlantic Hockey
Head CoachDave Burkholder
Career Record/Season 174-154-36/11th
Assistant Coaches Tim Madsen
Pat Oliveto
Jay McKee
2010-11 Record18-13-4 (15-10-2 AHA)
Post-season Lost in AHA First Round
Series recordNiagara leads 8-2-4
First meeting Nov. 2, 1996, at RIT
Last meeting Feb. 26, 2011, at Niagara
RIT vs. opponent in 2010-110-2-1
Last RIT home win Feb. 8, 1997, 4-3
Last RIT road winnone
Last Niagara home win Nov. 19, 2010, 4-1
Last Niagara road win Feb. 25, 2011, 5-2
Last tie Feb. 26, 2011, 3-3 (ot)
RIT Current streak vs. team Tied 1
Websitewww.PurpleEagles.com
Hockey SID Chris Smith
Office Phone
E-mailcsmith@niagara.edu
Pressbox Phone (716) 286-8794
▶ 2011-12 Meetings

2011-12 Meetings

Sat., Oct. 8, Ritter Arena7:05	p.m
Fri., Feb. 24, Niagara University, N.Y 7:05	p.m
Sat., Feb. 25, Ritter Arena	p.m



► Rensselaer Polytechnic Institute

rionecolaci i ciyicomile memale
LocationTroy, N.Y.
Founded
Enrollment5,367
Nickname Engineers
ColorsCherry and White
Rink Houston Field House
Capacity4,800
Conference ECACHL
Head Coach Seth Appert
Career Record/Season 69-98-23/6th
Assistant CoachesBryan Vines
Nolan Graham
2010-11 Record20-13-5 (11-9-2 ECAC)
Post-season Lost in ECAC First Round
Advanced to NCAA Regional Semifinal
Series record RPI leads 4-1-0
First meeting Jan. 18, 1982, at RPI
Last meeting Oct. 22, 2010, at RPI
RIT vs. opponent in 2010-11 0-1-0
Last RIT home win none
Last RIT road win Nov. 1, 1986, 7-6
Last RPI home win Oct. 22, 2010, 4-1
Last RPI road winnone
Last tie none
RIT Current streak vs. team Lost 2
Websitewww.rpiathletics.com
Hockey SID Kevin Beattie
Office Phone (518) 276-2187
E-mail beattk@rpi.edu
Pressbox Phone (518) 276-2661
2011-12 Montings

▶ 2011-12 Meetings

ri	Nov.	25.	Ritter A	Arena								7:05	n.	m
11.,	TYOV.	40,	ICILICI 1	riciia	٠.	٠.	٠.	٠	٠.	٠	• • •	.05	Р.	111



► Robert Morris University

nobert words offiversity
LocationMoon Township, Pa
Founded
Enrollment5,000
Nickname Colonials
Colors Blue, White, and Red
Rink RMU Island Sports Center
Capacity1,100
Conference Atlantic Hockey
Head CoachDerek Schooley
Career Record/Season 83-114-32/8th
Assistant Coaches Matt Workman
2010-11 Record
Post-season Lost in AHA First Round
Series record Tied 2-2-1
First meeting Nov. 12, 2005, at Robert Morris
Last meeting Feb. 19, 2005, at Robert Morris
RIT vs. opponent in 2010-112-1-0
Last RIT home win Oct. 29, 2010, 3-2 (OT)
Last RIT road win Dec. 30, 2010, 4-3
Last Robert Morris home win Feb. 19, 2011, 5-3
Last Robert Morris road win none
Last tie
RIT Current streak vs. team Lost 1
Websitewww.rmucolonials.com
Hockey SID Brian Deutsch
Office Phone (412) 397-4953
E-mailsidga01@rmu.edu
Pressbox Phone (412) 865-4907
* Game played at the Consol Energy Center
1/

> 2011-12 Meetings

Sat. Dec. 17, Moon Township, Pa	7:05 p.m.
Fri., Feb. 17, Ritter Arena	7:05 p.m.
Sat., Feb. 18, Ritter Arena	.7:05 p.m.



► Sacred Heart University

LocationFairfield, Conn.
Founded
Enrollment
Nickname Pioneers
Colors Red and White
Rink Milford Ice Pavilion
Capacity
Conference Atlantic Hockey
Head Coach
Career Record/Season
Assistant Coaches Lou Santini
Dan Muse
Marc Feda
2010-11 Record6-25-6 (5-16-6 AHA)
Post-season Lost in AHA Quarterfinal
Series record RIT leads 10-4-2
First meeting Nov. 27, 2005, at Sacred Heart
Last meeting Nov. 27, 2010, at RIT
RIT vs. opponent in 2010-11 1-0-1
Last RIT home win
Last RIT road win Feb. 5, 2010, 5-2
Last Sacred Heart home win Feb. 6, 2010, 5-4
Last Sacred Heart road win Feb. 6, 2009, 6-4
Last tie Nov. 27, 2010, 3-3 (ot)
RIT Current streak vs. team Tied 1
Websitesacredheartpioneers.com
Hockey SID Randy Brochur
Office Phone (203) 365-4464
E-mailbrochur@sacredheart.edu
Pressbox Phone (203) 913-4898
1000

2011-12 Meetings

Sat., Jan. 14, Bridgeport, Conn. * 4:05 p.m
Sun., Jan. 15, Bridgeport, Conn. * 12:05 p.m
* Game played at Harbor Yard at Bridgeport



St. Lawrence University

Location Canton, N.
Founded
Enrollment
Nickname Sain
ColorsScarlett and Brow
Rink Appleton Arei
Capacity3,00
Conference ECACH
Head CoachJoe Mars
Career Record/Season
Associate Head Coach Mike Hurlb
Assistant Coach
2010-11 Record 13-22-5 (6-15-1 ECACH
Post-season Lost in ECAC Quarterfin
Series record St. Lawrence leads 7-1
First meetingOct. 29, 1982, at St. Lawren
Last meeting Oct. 16, 2009, at St. Lawren
RIT vs. opponent in 2010-110-0
Last RIT home win Oct. 28, 2005, 3
Last RIT road win nor
Last St. Lawrence home win Oct. 16, 2009, 3
Last St. Lawrence road win Oct. 29, 2005, 6
Oct. 18, 2009, 2-
Last tie nor
RIT Current streak vs. team Lost
Website www.stlawu.edu/athletics/spor
Hockey SID Wally Johnson
Office Phone (315) 229-558
E-mailwjohnson@stlawu.ec
Pressbox Phone (315) 229-73
Game played at Blue Cross Arena

▶ 2011-12 Meeting

Sat., Oct. 15, Blue Cross Arena......7:05 p.m.

2011-12 Opponent Profiles



▶ Union College

▶ 2011-12 Meeting

•
Location Schnectady, N.Y.
Founded
Enrollment2,20
Nickname Dutchme
ColorsGarnet and Whit
Rink Frank L. Mezza Rin
Capacity2,22
Conference ECACH
Head Coach Rick Bennet
Career Record/Season First season
Associate Head Coach Joe Dumai
Assistant Coach Jason Tap
2010-11 Record26-10-4 (17-3-2 ECACHL
Post-season Lost in ECAC Quarterfinal
Advanced to NCAA East Regional Semifina
Series record RIT leads 12-5-
First meeting
Last meeting Oct. 23, 2010, at Union
RIT vs. opponent in 2010-110-1-
Last RIT home win Feb. 26, 1991, 6-
Last RIT road win Feb. 4, 1989, 6-
Last Union home win Oct. 23, 2010, 7-
Last Union road win Dec. 2, 2005, 3-
Last tie Oct. 14, 2006, 2-2 (ot
RIT Current streak vs. team Lost
Websitewww.unionathletics.com
Hockey SID Jeff Weinstein
Office Phone (518) 388-637
E-mailweinstej@union.ed
Pressbox Phone (518) 388-872

Sat., Oct. 22, Ritter Arena7:05 p.m.



University of Wisconsin

ocationMadison, Wis.
ounded
nrollment
NicknameBadgers
Colors Cardinal and White
tinkKohl Center
Capacity
Conference
Iead CoachMike Eaves
Career Record/Season 192-138-42/10th
Assistant CoachesBill Butters
Gary Shuchuk
010-11 Record21-16-4 (12-13-3 WCHA)
ost-season Lost in WCHA First Round
eries record Wisconsin leads 1-0-0
one meeting April 8, 2011, at Detroit, Mich. *
IT vs. opponent in 2010-110-0-0
ast RIT home winnone
ast RIT road winnone
ast Wisconsin home winnone
ast Wisconsin road winnone
ast tie none
ATT Current streak vs. team Lost 1
Vebsitewww.unionathletics.com
Hockey SID Paul Capobianco
Office Phone (608) 263-1983
-mailphc@athletics.wisc.edu
ressbox Phone (608) 265-4336
2010 Frozen Four Semifinal, Detroit, Mich., won
y Wisconsin, 8-1
0044 40 Mastinus

2011-12 Meetings

Fri., Jan. 6, Madison, Wis 8 p.m
Sat., Jan. 7, Madison, Wis 8 p.m



Brian Payant played three seasons for the Tigers from 2003-06 and was a two-time winner of the Green B. Williams Award for academic excellence.



Division I Team Records/Weekly Honors

In 1961, Director of Athletics L.A. Alexander Jr. wrote a letter to the Athletic Committee recommending that the committee approve the establishment of an intercollegiate hockey team at Rochester Institute of Technology. The measure was approved four years later in 1965.

The hockey club was founded in the fall of 1959. It was given a budget of \$1,020 to purchase the initial equipment to outfit 16 players. At that time, the team participated in the Monroe County Amateur Hockey Association, playing 13 games against three other league teams. The players paid \$195 out of their own pockets for these games and coached themselves along the way, as they didn't have the money to hire a head coach.

The next year, with a budget of just \$927, the season was composed entirely of away games, because the league was dissolved due to a lack of ice time at the Rochester War Memorial. With the help of Alexander, games were played against Hamilton JV, Colgate freshmen, Ithaca, Cornell freshmen, the University of Rochester, the University of Toronto, and the local hockey club "The Rockets."

In 1961-62, the budget was increased to \$1,113.20 with the help of the RIT Student Council. There were 14 games played on home ice, which at the time was the Rochester War Memorial. Those interested in playing on the team exceeded 45 men. This is the first year they had actual guidance, as James E. Musker became the volunteer coach. With the new NCAA rules, the school was required to purchase helmets for the team at a cost of \$62.50.

Although hockey had never been played at the Ritter-Clark Rink (as it was previously called), it can be said that the facility was built with hockey in mind. This is verified by two important factors: a) the rink was built to hockey specifications as to length and width of ice surface, and b) inserts were provided in the concrete floor to accommodate hockey goals. In 1961, backed by the Student Association and President Marvin Pozefsky, renovations were made to the Ritter-Clark Rink so that the RIT men's ice hockey team could call it their own.

In 1962, the team formed a league with other teams in the area that faced similar problems, either with money, ice time, or scholarships. The league was known as the Finger Lakes Collegiate Hockey League (FLCHL). It consisted of six schools: RIT, SUNY Brockport, Hobart, Ithaca, the University of Rochester, and Syracuse University.

Two years later, in 1964, RIT men's ice hockey became an official varsity sport. In 1972-73, the team became a member of the ECAC Division III. The ECAC was composed of two divisions, East and West. RIT played under the East Division.

In 1980, the RIT men's hockey program made a giant step forward by moving to the Division II level of play. This meant playing a challenging

25-game schedule featuring 16 matches against Division II teams. RIT also began playing in the New York State College Hockey League (NYSCHL), comprised solely of Division II schools. The league folded in 1985-86.

The 1982-83 season marked a milestone in the program, as the Tigers won their first NCAA Championship in Division II. In the two-game quarterfinal series, RIT defeated Mankato State and went on to beat Lowell 4-1 in the semifinals, advancing them to the championship game, where they defeated Bemidji State, 4-2.

The next year RIT moved to the Division III level. The Tigers repeated again as champions in 1984-85, this time at the Division III level, defeating Bemidji State once again, by a score of 5-1.

In 1988-89 the ECAC Division III formed two more divisions, adding a North and a South Division. With this change, RIT moved to the ECAC West and continued its status as a powerhouse in that division, winning seven conference titles in 17 seasons, including four straight, from 1998 to 2002.

The Tigers have made multiple trips to the big show—14, in fact. In 1988-89, RIT tied the first game in the two-game series against Wisconsin-Stevens Point, but ended its postseason play in the second game of the series, losing 3-2. In 1995-96, RIT made it to the championship game, losing 3-2 to Middlebury. In 2000-01, the team was ranked No. 1 in the nation the entire season and undefeated until losing the championship contest to SUNY Plattsburgh.

Several RIT players have earned national recognition for their play on the ice, as All-Conference, or All-Americans. In 1997, Steve Toll was named the Division III National Player of the Year. In 2001, Jerry Galway also earned that hallowed honor.

On Dec. 15, 2004, RIT President Albert Simone and Director of Athletics Lou Spiotti annouced that the Tigers would be moving to the Division I level starting with the 2005-06 season. RIT became a full-fledged member of the Atlantic Hockey Association in 2006-07.

In 2006-07, RIT's second year as a Division I program and first as a member of Atlantic Hockey, the Tigers won the conference's regular season title. They finished the season with a 20-7-1 conference mark and won 21 games overall. The 21 wins against Division I competition were an improvement of 17 over its first season.

On March 7-8, 2008, the Tigers played their first postseason games as a Division I program, defeating Holy Cross both nights in overtime by scores of 5-4 in the Atlantic Hockey Association quarterfinals. That season, Simon Lambert made history by becoming RIT's first finalist for the Hobey Baker Award, Division I college hockey's most prestigious individual honor.

In 2008-09, RIT set a Division I school record by winning 23 games, and was victorious in 11 straight contests. The Tigers advanced to the AHA semifinals and were second nationally in goals per game (3.89).


In 2009-10, the Tigers made history by not only winning their first AHA Championship, but then shocking the nation by upsetting No. 2 Denver and No. 12 New Hampshire to win the NCAA East Regional and advancing to the Frozen Four in just its fifth season as a Division I squad. Head Coach Wayne Wilson was named winner of the Spencer Penrose Award as the National Coach of the Year. Wilson, who also won the Edward JeremiahAward as Division III Coach of the Year in 2001, became the first coach to earn the national coach of the year honor at both levels.

RIT was the only team in Division I to win both its conference regular season and conference championships. At the Frozen Four in Detroit, Mich., RIT played in front of a school-record 34,954 fans. The Tigers were nationally ranked for the first time as a Division I program, and finished the season No. 10 in the USA Today/USA Hockey Magazine national poll, after climbing as high as ninth.

RIT set school records with 28 wins, and a 12-game winning streak.

Last season, the Tigers enjoyed another tremendous season, winning the AHA regular season title for the fourth time in five years, and were one goal shy of their second consecutive trip to the NCAA Tournament. Associate Head Coach Brian Hills won the Terry Flanagan Award as the nation's top assistant coach.

RIT has proven to be a top team at the Division I level, just as it was at the Division II and III levels. What history will the Tigers make in 2011-12?



Former RIT President Albert Simone made the announcement that RIT would move to Division I on Dec. 15, 2004, a day that would change the program.

Won/Lost Season:	28-12-1 (.695)	2009-10
Most Wins, Season:	28	2009-10
Most Consecutive Wins:	12	Feb. 12, 2009 - April 8, 2010
Most Consecutive Home Wins:	7	Nov. 15, 2008 - Feb. 6, 2009
Most Consecuitve Road Wins:	8	Dec. 6, 2008 - Feb. 14, 2009
Longest Home Unbeaten Streak:	12	Feb.19, 2010- Jan. 1, 2011 (11-0-1)
Longest Road Unbeaten Streak:	9	Dec. 6, 2008 - Oct. 16, 2009
Most Losses, Season:	24	2005-06
Most Consecutive Losses:	6	Jan. 28, 2006 - Feb. 24, 2006
Longest Home Winless Streak:	5	Oct. 22, 2005 - Dec. 9, 2005
Most Consecutive Home Losses:	5	Oct. 22, 2005 - Dec. 9, 2005
Most Consecutive Road Losses:	7	Jan. 28, 2006 - Oct. 14, 2006
Longest Road Winless Streak:	8	Jan. 28, 2006 - Oct. 27, 2006 (0-7-1)
Most Goals, Game:	9	March 15, 2009 vs. Holy Cross
	5	Oct. 20, 2006 vs. American International (2)
Most Goals, Period:	5	Jan. 10, 2009 vs. Connecticut (2)
	5	March 15, 2009 vs. Holy Cross (2) Nov. 26, 2010 vs. Sacred Heart (1)
Mark Carla Carray	5	
Most Goals, Season:	148	2008-09
Most Goals Allowed, Game:	10 5	Dec. 10, 2005 at Rensselaer
Most Goals Allowed, Period:	-	Dec. 10, 2005 at Rensselaer (2)
Most Goals Allowed, Season:	132	2005-06
Most Power-Play Goals Scored, Game:	6	Oct. 21, 2006 vs. American International (6/10)
Most Power-Play Goals Scored, Period:	4	Oct. 21, 2006 vs. American International (2)
Most Power-Play Goals Scored, Season: Fewest Power-Play Goals Scored,	50	2008-09 (50/235), 2009-10 (50/235)
Season:	36	2010-11
Most Power-Play Goals Allowed, Game:	5	Nov. 27, 2005 at Sacred Heart (5/9)
Mari Barra Blanck Carlo Alland	3	Jan. 28, 2006 at U.S. Under-18 (2)
Most Power-Play Goals Allowed, Period:	3	April 8, 2010 vs. Wisconsin (2)
renou.	3	Oct. 23, 2010 at Union (1)
Most Power-Play Goals Allowed, Season:	45	2008-09 (45/250)
Fewest Power-Play Goals Allowed Season:	31	2008-09 (31/203)
Mark Charles and Carle Carred C	2	Nov. 1, 2008 vs. Holy Cross
Most Shorthanded Goals Scored, Game:		Dec. 12, 2008 vs. Mercyhurst
Most Shorthanded Goals Scored, Season:	12	2008-09
Most Shorthanded Goals Allowed, Game:	2	Feb. 11, 2006 at Alabama-Huntsville
		Jan. 6, 2007 vs. Niagara
Most Shorthanded Goals Allowed, Season:	12	2005-06

Fewest Shorthanded Goals Scored, Season:	5	2005-06, 2007-08, 2009-10
ewest Shorthanded Goals Allowed, Season:	1	2007-08
Highest Power-Play Percentage, Season:	24.4	2006-07 (49/201)
Lowest Power-Play Percentage, Season:	16.3	2005-06 (41/252)
Highest Penalty-Killing Percentage, Season:	87.2	2006-07 (32/250)
owest Penalty-Killing Percentage, Season:	82.0	2008-09 (45/250)
Most Hat Tricks, Season:	2	2007-08, 2009-10
	14	Oct. 21, 2006 vs. American International
Most Assists, Game:	14	Jan. 10, 2009 vs. Connecticut
	14	March 15, 2009 vs. Holy Cross
Most Assists, Season:	259	2009-10
Most Points, Game:	23	March 15, 2009 vs. Holy Cross
Most Points, Season:	404	2009-10
Most Shots on Goal, Period:	25	Nov. 17, 2007 vs. Mercyhurst (2)
Most Shots on Goal, Game:	57*	March 12, 2010 vs. Connecticut (postseason overtime)
viosi Silois off Goal, Gairle.	55	Feb. 16, 2007 vs. Mercyhurst
Most Shots on Goal, Season:	1,405	2009-10
Fewest Shots on Goal, Period:	1	Dec. 3, 2005 at Union (2)
ewest Shots on Goal, Game:	13	Oct. 14, 2005 at Quinnipiac
Fewest Shots on Goal, Season:	949	2005-06
Most Shots on Goal Allowed, Period:	29	Oct. 28, 2005 vs. St. Lawrence (3)
Most Shots on Goal Allowed, Game:	68	Oct. 28, 2005 vs. St. Lawrence
Most Shots on Goal Allowed, Season:	1,260	2005-06
Fewest Shots on Goal Allowed, Period:	1	Dec. 5, 2008 vs. Air Force (1)
rewest Shots on Goal Allowed, Period.	1	March 12, 2010 vs. Connecticut (3)
ewest Shots on Goal Allowed, Game:	15	Jan. 9, 2007 vs. Canisius
Fewest Shots on Goal Allowed, Season:	1,054	2006-07
NCAA Playoff Appearances:	1	2009-10
Atlantic Hockey Playoffs Appearances:	4	2007-08, 2008-09, 2009-10, 2010-11
rozen Four Appearances:	1	2009-10
Atlantic Hockey Regular Season	4	2006-07, 2008-09, 2009-10, 2010-11
Champions: Atlantic Hockey Tournament Champions:	1	2009-10
Fastest Two Goals:	0:13	March 27, 2010 vs. New Hampshire
astest Three Goals:	1:26	Oct. 20, 2006 vs. American International
Fastest Four Goals:	4:43	Oct. 20, 2006 vs. American International
Fastest Goal (start of game):	0:13	Simon Lambert, Feb. 16, 2007 vs. Mercyhurst
astest Goal (start of garrie):	0:13	Simon Lambert, Feb. 16, 2007 vs. Mercyhurst (1)
asiosi doar (start or period).	0.13	Oliffort Editibott, 1 cb. 10, 2007 VS. Microyridist (1)

illini i imper, iveen	Dute	THE ICOURT
Brent Patry	12/4/06	Dan Ringwal
Brent Patry	1/15/07	Andrew Favo
Matt Smith	1/29/07	Tyler Brenner
Simon Lambert	10/15/07	Chris Haltigii
Brennan Sarazin	1/7/08	Cameron Bur
Simon Lambert	1/21/08	Cameron Bur
Simon Lambert	2/25/08	Chris Tanev
Matt Smith	3/10/08	Chris Tanev
Andrew Favot	12/15/08	Adam Hartley
Dan Ringwald	11/2/09	Adam Hartley
Andrew Favot	11/16/09	Chris Tanev
Stevan Matic	12/14/09	Ben Lynch
Andrew Favot	2/8/10	Greg Noyes
Cameron Burt	3/22/10	
Tyler Brenner	1/3/11	AHA Goalie/W
Ben Lynch	1/24/11	Louis Menarc
•		Louis Menarc
INCH Player/Week	Date	Jocelyn Guim
Dan Ringwald	11/2/09	Louis Menarc

Date

AHA Player/Week

Andrew Favot	1/21/08
Tyler Brenner	10/13/08
Chris Haltigin	12/15/08
Cameron Burt	2/9/09
Cameron Burt	3/29/09
Chris Tanev	11/2/09
Chris Tanev	2/1/10
Adam Hartley	3/1/10
Adam Hartley	3/15/10
Chris Tanev	3/15/10
Ben Lynch	12/20/10
Greg Noyes	2/14/11
AHA Goalie/Week	Date
Louis Menard	19/9/06
Louis Menard	10/23/06
Jocelyn Guimond	1/15/07
Louis Menard	2/12/07

Date

12/4/06

AHA Rookie/Week

Louis Menard	10/29/07	INCH Player
Louis Menard	11/26/07	Shane Mad
Louis Menard	12/3/07	
Louis Menard	11/3/08	USCHO Thr
Jared DeMichiel	12/8/08	Shane Mad
Jared DeMichiel	12/15/08	
Jared DeMichiel	11/9/09	AHA Player
Jared DeMichiel	1/11/10	Simon Lan
Jared DeMichiel	2/15/10	Simon Lan
Jared DeMichiel	2/22/10	Simon Lan
Jared DeMichiel	3/1/10	Cameron I
Jared DeMichiel	3/15/10	
Jared DeMichiel	3/29/10	AHA Goalie
Shane Madolora	12/6/10	Jared DeM
Shane Madolora	1/10/11	Shane Mad
Shane Madolora	1/24/11	
Shane Madolora	2/14/11	
Shane Madolora	3/14/11	

INCH Player/Week Shane Madolora	Date 2/14/11
USCHO Three Stars	Date
Shane Madolora	2/14/11
AHA Player/Month	Date
Simon Lambert	10/2007
Simon Lambert	1/2008
Simon Lambert	2/2008
Cameron Burt	2/2010
AHA Goalie/Month	Date
Jared DeMichiel	2/2010
Shane Madolora	1/2011

Division III Individual/Team Records

Division I Individual Records



Chris Johnstone holds RIT records for goals and points.



Mike Bournazakis



Dave Burkholder

► Division III Individual Records

Most Goals, Game:	6	Norm McEachern	1963-64 vs. Syracuse
Most Goals, Season:	39	Steve Toll	1996-97
Most Goals, Career:	114	Chris Johnstone	1981-85
Most Assists, Game:	8	Maurice Montambault	1985-86 vs. Brockport
Most Assists, Season:	52	Mike Bournazakis	2000-01
Most Assists, Career:	148	Mike Bournazakis	1999-03
Most Career Assists, Defenseman:	120	Jerry Galway	1997-99, 00-02
Most Delate Osses	0	Mike Bournazakis	2001-02 vs. Neumann
Most Points, Game:	9	Maurice Montambault	1985-86 vs. Brockport
Most Points, Season:	84	Steve Toll	1996-97
Most Points, Career:	250	Chris Johnstone	1981-85
Game Scoring Streak:	29	Scott Brown	1985-86
Most Hat Tricks, Season:	6	Steve Toll	1996-97
Most Consecutive Hat Tricks:	4	Steve Toll	Oct. 19 - Nov. 8, 1997
Most Hat Tricks, Career:	9	Chris Maybury	1992-96
Most Shutouts, Season:	7	Dave Burkholder	1983-84
Mark Objects of a Communication	40	Tyler Euverman	1999-03
Most Shutouts, Career:	12	Dave Burkholder	1980-84
Most Saves, Game:	74	Marty Reasoner	1973-74 vs. Canton
Most Saves, Season:	1,091	Mark Dougherty	1969-70
Most Saves, Career:	3,275	Jamie Morris	1996-99
Most Penalty Mins., Season:	135	Angelo Papalia	1994-95
Fastest Goal	:03	Shawn Wilkins	2000-01 vs. Brockport (from center ice faceoff)

▶ Division III Team Records

Most Consecutive Wins: 17 1983-84 Most Losses, Season: 17 1969-70 Most Consecutive Losses: 9 1973-74 Most Goals, Game: 24 Feb. 8, 2002 vs. Neumann Most Goals, Period: 24 Feb. 8, 2002 vs. Neumann (second period) Most Goals, Season: 275 1985-86 Most Goals Allowed, Game: 24 1966-67 vs. SUNY Oswego Most Assists, Season: 152 1974-75 Most Hat Tricks, Season: 13 1985-86 Most Assists, Game: 45 Feb. 8, 2002 vs. Neumann Most Assists, Season: 451 1985-86 Most Points, Game: 69 Feb. 8, 2002 vs. Neumann Most Points, Game: 69 Feb. 8, 2002 vs. Neumann Most Points, Season: 726 1985-86 1982-83, 1983-84, 1985-86, 1988-89, 1993-94, 1993-94, Times in NCAA Playoffs: 12 1995-96, 1996-97, 1997-98, 1998-99, 1999-00, 2000-01, 2001-02 2 starting in 1975-76, ending in 2004-05 ECAC Championships: 1983-84, 1985-86, 1988-89, 1993-94, 1995-96, 1998-99, 1999-00, 2000-01, 2001-02 1982-83, 1984-85 <th></th> <th></th> <th></th>			
Most Wins, Season: 31 1985-86	Wan/Last Sassan	17-0-1	1963-64
Most Consecutive Wins: 17 1983-84 Most Losses, Season: 17 1969-70 Most Consecutive Losses: 9 1973-74 Most Goals, Game: 24 Feb. 8, 2002 vs. Neumann Most Goals, Period: 24 Feb. 8, 2002 vs. Neumann (second period) Most Goals, Season: 275 1985-86 Most Goals Allowed, Game: 24 1966-67 vs. SUNY Oswego Most Goals Allowed, Season: 152 1974-75 Most Hat Tricks, Season: 13 1985-86 Most Assists, Game: 45 Feb. 8, 2002 vs. Neumann Most Assists, Season: 451 1985-86 Most Points, Game: 69 Feb. 8, 2002 vs. Neumann Most Points, Game: 69 Feb. 8, 2002 vs. Neumann Most Points, Season: 726 1985-86 1982-83, 1983-84, 1985-86, 1988-89, 1993-94, 1993-94, Times in NCAA Playoffs: 12 1995-96, 1996-97, 1997-98, 1998-99, 1999-00, 2000-01, 2001-02 2 starting in 1975-76, ending in 2004-05 ECAC Championships: 9 1983-84, 1985-86, 1988-89, 1993-94, 1995-96, 1998-99, 1999-00, 2000-01, 2001-02	WUITLUST SEASUII.	27-1-1	2000-01
Most Losses, Season: 17 1969-70 Most Consecutive Losses: 9 1973-74 Most Goals, Game: 24 Feb. 8, 2002 vs. Neumann Most Goals, Period: 24 Feb. 8, 2002 vs. Neumann (second period) Most Goals, Season: 275 1985-86 Most Goals Allowed, Game: 24 1966-67 vs. SUNY Oswego Most Goals Allowed, Season: 152 1974-75 Most Hat Tricks, Season: 13 1985-86 Most Assists, Game: 45 Feb. 8, 2002 vs. Neumann Most Points, Game: 45 Feb. 8, 2002 vs. Neumann Most Points, Game: 69 Feb. 8, 2002 vs. Neumann Most Points, Game: 69 Feb. 8, 2002 vs. Neumann Most Points, Season: 726 1985-86 1982-83, 1983-84, 1985-86, 1988-89, 1993-94, 1993-94, Times in NCAA Playoffs: 12 1995-96, 1996-97, 1997-98, 1998-99, 1999-00, 2000-01, 2001-02 2 starting in 1975-76, ending in 2004-05 ECAC Championships: 9 1983-84, 1985-86, 1988-89, 1993-94, 1995-96, 1998-99, 1999-00, 2000-01, 2001-02 1982-83, 1984-85	Most Wins, Season:	31	1985-86
Most Consecutive Losses: 9 1973-74 Most Goals, Game: 24 Feb. 8, 2002 vs. Neumann Most Goals, Period: 24 Feb. 8, 2002 vs. Neumann (second period) Most Goals, Season: 275 1985-86 Most Goals Allowed, Game: 24 1966-67 vs. SUNY Oswego Most Goals Allowed, Season: 152 1974-75 Most Hat Tricks, Season: 13 1985-86 Most Assists, Game: 45 Feb. 8, 2002 vs. Neumann Most Assists, Season: 451 1985-86 Most Points, Game: 69 Feb. 8, 2002 vs. Neumann Most Points, Game: 69 Feb. 8, 2002 vs. Neumann Most Points, Game: 1982-86 1982-86, 1988-89, 1993-94, Times in NCAA Playoffs: 12 1995-96, 1996-97, 1997-98, 1998-99, 1999-90, 2000-01, 2001-02 Times in ECAC Playoffs: 24 starting in 1975-76, ending in 2004-05 ECAC Championships: 9 1983-84, 1985-86, 1988-89, 1993-94, 1995-96, 1998-99, 1999-00, 2000-01, 2001-02 NCAA Champions: 2 1982-83, 1984-85	Most Consecutive Wins:	17	1983-84
Most Goals, Game: 24 Feb. 8, 2002 vs. Neumann Most Goals, Period: 24 Feb. 8, 2002 vs. Neumann (second period) Most Goals, Season: 275 1985-86 Most Goals Allowed, Game: 24 1966-67 vs. SUNY Oswego Most Goals Allowed, Season: 152 1974-75 Most Hat Tricks, Season: 13 1985-86 Most Assists, Game: 45 Feb. 8, 2002 vs. Neumann Most Assists, Season: 451 1985-86 Most Points, Game: 69 Feb. 8, 2002 vs. Neumann Most Points, Season: 726 1985-86 1982-83, 1983-84, 1985-86, 1988-89, 1993-94, 11995-96, 1996-97, 1997-98, 1998-99, 1999-00, 2000-01, 2001-02 Times in NCAA Playoffs: 12 1995-96, 1996-97, 1997-98, 1998-99, 1999-00, 2000-01, 2001-02 Times in ECAC Playoffs: 24 starting in 1975-76, ending in 2004-05 ECAC Championships: 9 1983-84, 1985-86, 1988-89, 1993-94, 1995-96, 1998-99, 1999-00, 2000-01, 2001-02 NCAA Champions: 2 1982-83, 1984-85	Most Losses, Season:	17	1969-70
Most Goals, Period: 24 Feb. 8, 2002 vs. Neumann (second period) Most Goals, Season: 275 1985-86 Most Goals Allowed, Game: 24 1966-67 vs. SUNY Oswego Most Goals Allowed, Season: 152 1974-75 Most Hat Tricks, Season: 13 1985-86 Most Assists, Game: 45 Feb. 8, 2002 vs. Neumann Most Points, Game: 69 Feb. 8, 2002 vs. Neumann Most Points, Game: 69 Feb. 8, 2002 vs. Neumann Most Points, Season: 726 1985-86 1982-83, 1983-84, 1985-86, 1988-89, 1993-94, 1993-94, Times in NCAA Playoffs: 12 1995-96, 1996-97, 1997-98, 1998-99, 1999-00, 2000-01, 2001-02 Times in ECAC Playoffs: 24 starting in 1975-76, ending in 2004-05 ECAC Championships: 9 1983-84, 1985-86, 1988-89, 1993-94, 1995-96, 1998-99, 1999-00, 2000-01, 2001-02 NCAA Champions: 2 1982-83, 1984-85	Most Consecutive Losses:	9	1973-74
Most Goals, Season: 275 1985-86 Most Goals Allowed, Game: 24 1966-67 vs. SUNY Oswego Most Goals Allowed, Season: 152 1974-75 Most Hat Tricks, Season: 13 1985-86 Most Assists, Game: 45 Feb. 8, 2002 vs. Neumann Most Assists, Season: 451 1985-86 Most Points, Game: 69 Feb. 8, 2002 vs. Neumann Most Points, Season: 726 1985-86 1982-83, 1983-84, 1985-86, 1988-89, 1993-94, 1993-94, Times in NCAA Playoffs: 12 1995-96, 1996-97, 1997-98, 1998-99, 1999-00, 2000-01, 2001-02 Times in ECAC Playoffs: 24 starting in 1975-76, ending in 2004-05 ECAC Championships: 9 1983-84, 1985-86, 1988-89, 1993-94, 1995-96, 1998-99, 1999-00, 2000-01, 2001-02 NCAA Champions: 2 1982-83, 1984-85	Most Goals, Game:	24	Feb. 8, 2002 vs. Neumann
Most Goals Allowed, Game: 24 1966-67 vs. SUNY Oswego Most Goals Allowed, Season: 152 1974-75 Most Hat Tricks, Season: 13 1985-86 Most Assists, Game: 45 Feb. 8, 2002 vs. Neumann Most Assists, Season: 451 1985-86 Most Points, Game: 69 Feb. 8, 2002 vs. Neumann Most Points, Season: 726 1985-86 1982-83, 1983-84, 1985-86, 1988-89, 1993-94, 1993-94, Times in NCAA Playoffs: 12 1995-96, 1996-97, 1997-98, 1998-99, 1999-00, 2000-01, 2001-02 Times in ECAC Playoffs: 24 starting in 1975-76, ending in 2004-05 ECAC Championships: 9 1983-84, 1985-86, 1988-89, 1993-94, 1995-96, 1998-99, 1999-90, 2000-01, 2001-02 NCAA Champions: 2 1982-83, 1984-85	Most Goals, Period:	24	Feb. 8, 2002 vs. Neumann (second period)
Most Goals Allowed, Season: 152 1974-75 Most Hat Tricks, Season: 13 1985-86 Most Assists, Game: 45 Feb. 8, 2002 vs. Neumann Most Assists, Season: 451 1985-86 Most Points, Game: 69 Feb. 8, 2002 vs. Neumann Most Points, Season: 726 1985-86 1982-83, 1983-84, 1985-86, 1988-89, 1993-94, 1982-83, 1983-84, 1985-86, 1988-89, 1993-94, Times in NCAA Playoffs: 12 1995-96, 1996-97, 1997-98, 1998-99, 1999-00, 2000-01, 2001-02 2000-01, 2001-02 Times in ECAC Playoffs: 24 starting in 1975-76, ending in 2004-05 ECAC Championships: 9 1983-84, 1985-86, 1988-89, 1993-94, 1995-96, 1998-99, 1999-00, 2000-01, 2001-02 NCAA Champions: 2 1982-83, 1984-85	Most Goals, Season:	275	1985-86
Most Hat Tricks, Season: 13 1985-86 Most Assists, Game: 45 Feb. 8, 2002 vs. Neumann Most Assists, Season: 451 1985-86 Most Points, Game: 69 Feb. 8, 2002 vs. Neumann Most Points, Season: 726 1985-86 1982-83, 1983-84, 1985-86, 1988-89, 1993-94, 1995-96, 1996-97, 1997-98, 1998-99, 1999-00, 2000-01, 2001-02 Times in NCAA Playoffs: 24 starting in 1975-76, ending in 2004-05 ECAC Championships: 9 1983-84, 1985-86, 1988-89, 1993-94, 1995-96, 1998-99, 1999-00, 2000-01, 2001-02 NCAA Champions: 2 1982-83, 1984-85	Most Goals Allowed, Game:	24	1966-67 vs. SUNY Oswego
Most Assists, Game: 45 Feb. 8, 2002 vs. Neumann Most Assists, Season: 451 1985-86 Most Points, Game: 69 Feb. 8, 2002 vs. Neumann Most Points, Season: 726 1985-86 1982-83, 1983-84, 1985-86, 1988-89, 1993-94, 1995-96, 1996-97, 1997-98, 1998-99, 1999-00, 2000-01, 2001-02 Times in NCAA Playoffs: 24 starting in 1975-76, ending in 2004-05 ECAC Championships: 9 1983-84, 1985-86, 1988-89, 1993-94, 1995-96, 1998-99, 1999-00, 2000-01, 2001-02 NCAA Champions: 2 1982-83, 1984-85	Most Goals Allowed, Season:	152	1974-75
Most Assists, Season: 451 1985-86 Most Points, Game: 69 Feb. 8, 2002 vs. Neumann Most Points, Season: 726 1985-86 1982-83, 1983-84, 1985-86, 1988-89, 1993-94, 1995-96, 1996-97, 1997-98, 1998-99, 1999-00, 2000-01, 2001-02 Times in ECAC Playoffs: 24 starting in 1975-76, ending in 2004-05 ECAC Championships: 9 1983-84, 1985-86, 1988-89, 1993-94, 1995-96, 1998-99, 1999-00, 2000-01, 2001-02 NCAA Champions: 2 1982-83, 1984-85	Most Hat Tricks, Season:	13	1985-86
Most Points, Game: 69 Feb. 8, 2002 vs. Neumann Most Points, Season: 726 1985-86 Interest in NCAA Playoffs: 12 1995-96, 1996-97, 1997-98, 1998-99, 1999-00, 2000-01, 2001-02 Times in ECAC Playoffs: 24 starting in 1975-76, ending in 2004-05 ECAC Championships: 9 1983-84, 1985-86, 1988-89, 1993-94, 1995-96, 1998-99, 1999-00, 2000-01, 2001-02 NCAA Champions: 2 1982-83, 1984-85	Most Assists, Game:	45	Feb. 8, 2002 vs. Neumann
Most Points, Season: 726 1985-86 Times in NCAA Playoffs: 12 1995-96, 1996-97, 1997-98, 1998-99, 1999-00, 2000-01, 2001-02 Times in ECAC Playoffs: 24 starting in 1975-76, ending in 2004-05 ECAC Championships: 9 1983-84, 1985-86, 1988-89, 1993-94, 1995-96, 1998-99, 1999-00, 2000-01, 2001-02 NCAA Champions: 2 1982-83, 1984-85	Most Assists, Season:	451	1985-86
1982-83, 1983-84, 1985-86, 1988-89, 1993-94, Times in NCAA Playoffs: 12 1995-96, 1996-97, 1997-98, 1998-99, 1999-00, 2000-01, 2001-02 Times in ECAC Playoffs: 24 starting in 1975-76, ending in 2004-05 ECAC Championships: 9 1983-84, 1985-86, 1988-89, 1993-94, 1995-96, 1998-99, 1999-00, 2000-01, 2001-02 NCAA Champions: 2 1982-83, 1984-85	Most Points, Game:	69	Feb. 8, 2002 vs. Neumann
Times in NCAA Playoffs: 12 1995-96, 1996-97, 1997-98, 1998-99, 1999-00, 2000-01, 2001-02 Times in ECAC Playoffs: 24 starting in 1975-76, ending in 2004-05 ECAC Championships: 9 1983-84, 1985-86, 1988-89, 1993-94, 1995-96, 1998-99, 1999-00, 2000-01, 2001-02 NCAA Champions: 2 1982-83, 1984-85	Most Points, Season:	726	1985-86
2000-01, 2001-02 Times in ECAC Playoffs: 24 starting in 1975-76, ending in 2004-05 ECAC Championships: 9 1983-84, 1985-86, 1988-89, 1993-94, 1995-96, 1998-99, 1999-00, 2000-01, 2001-02 NCAA Champions: 2 1982-83, 1984-85			1982-83, 1983-84, 1985-86, 1988-89, 1993-94,
Times in ECAC Playoffs: 24 starting in 1975-76, ending in 2004-05 ECAC Championships: 9 1983-84, 1985-86, 1988-89, 1993-94, 1995-96, 1998-99, 1999-00, 2000-01, 2001-02 NCAA Champions: 2 1982-83, 1984-85	Times in NCAA Playoffs:	12	1995-96, 1996-97, 1997-98, 1998-99, 1999-00,
ECAC Championships: 9 1983-84, 1985-86, 1988-89, 1993-94, 1995-96, 1998-99, 1999-00, 2000-01, 2001-02 NCAA Champions: 2 1982-83, 1984-85			2000-01, 2001-02
ECAC Championships: 9 1998-99, 1999-00, 2000-01, 2001-02 NCAA Champions: 2 1982-83, 1984-85	Times in ECAC Playoffs:	24	starting in 1975-76, ending in 2004-05
1998-99, 1999-00, 2000-01, 2001-02 NCAA Champions: 2 1982-83, 1984-85	ECAC Championships	0	1983-84, 1985-86, 1988-89, 1993-94, 1995-96,
	LONG GHAITIPHOHSHIPS.	9	1998-99, 1999-00, 2000-01, 2001-02
Fastest Three Goals: 0:18 Feb. 12, 1993 vs. St. Bonaventure	NCAA Champions:	2	1982-83, 1984-85
	Fastest Three Goals:	0:18	Feb. 12, 1993 vs. St. Bonaventure





Jocelyn Guimond tied a Division I record with 66 saves in a regulation win, 3-2 over St. Lawrence on Oct. 28, 2005.



Alan Mazur holds the RIT Division I record for most goals (27) in a career by a defenseman.



Jared DeMichiel holds several RIT Division I records. He was a remarkable 27-10-1 with a 2.09 goals against average, and was part of eight shutouts last season.

Top Division III Scorers

Division I Scoring List

	Player	Yrs.	GP	G	А	Pts.		Player	Yrs.	GP	G	А	Pts.		Player	Yrs.	GP	G	А	Pts.
1.	Chris Johnstone	81-85	129	114	136	250	45	. Todd Person	87-91	110	38	69	107		Art Thomas	95-97	63	34	35	69
2.	Peter Bournazakis	97-01	116	100	129	229	46	+Cameron Burt	08-11	109	35	70	105		Phil Roe	86-90	102	25	44	69
3.	Scott Brown	85-89	130	103	122	225	47	. Tim Cordick	86-90	116	31	73	104	91.	Jesse Newman	06-09	120	17	50	67
4.	Mike Bournazakis	99-03	111	70	144	214	48	. Maurice Montambault	83-87	97	28	74	102		Sean Murphy	07-11	144	25	42	67
5.	Pat Staerker	96-00	121	76	134	210		Tyler Brenner	08-11	108	55	47	102	93.	Wesley Blevins	96-00	115	23	43	66
6.	Chris Maybury	92-96	106	82	126	208	50	. Rick Kozlowski	78-80	44	34	65	99	94.	Maynard Howe	67-70	NA	21	44	65
7.	Dennis Lepley	65-70	79	111	92	203		Alan Mazur	06-10	137	27	72	99		Lanner Fayad	98-03	98	30	35	65
8.	Ritchie Herbert	83-87	102	88	114	202	52	. Doug Heffer	73-77	69	57	41	98	96.	Matt Crowell	06-09	104	34	30	64
9.	Ken Vokac	66-70	NA	94	102	196		B.J. Hull	82-85	83	20	78	98	97.	Andrew Sherman	92-95	63	24	39	63
10.	Bobby Trowell	81-85	122	96	90	186		Darren Doherty	02-06	110	38	60	98		Glenn Howarth	76-80	71	21	42	63
11.	Steve Toll	94-97	88	77	108	185	55	. Angelo Papalia	93-96	62	42	55	97		Tristan Fairbarn	03-07	94	24	39	63
12.	Luke Murphy	95-99	124	58	125	183	56	Len Williams	73-75	45	59	36	95	100	Steve Pinizzotto	05-07	58	22	40	62
13.	Chris Palmer	87-90	94	89	85	174	57	. Ron Howarth	79-82	64	44	50	94	101.	Sean Klaver	97-99	61	28	32	60
14.	Jay Murphy	90-94	111	74	99	173		Jason Chafe	01-05	83	26	68	94		Kelly Morel	93-97	108	13	47	60
15.	Mike Tarantino	00-04	105	69	99	168		Chad Thompson	85-89	105	39	55	94	103.	Ricky Walton	04-08	119	23	36	59
16.	Jerry Galway	97-02	118	46	118	164	60	. Kyle Edwards	95-99	117	38	55	93		Darrell Draper	04-08	109	25	34	59
17.	Scott MacNair	89-93	108	72	82	154		Jim Regan	85-89	126	45	48	93	105.	Marc Hyman	02-06	104	13	45	58
18.	John Hawkins	82-86	131	34	118	152	62	Norm Reid	71-74	67	45	46	91		Brent Patry	04-08	115	18	40	58
	Simon Lambert	04-08	125	63	89	152		Jay Hill	72-76	92	40	51	91	107.	John Lloyd	70-74	76	19	38	57
20.	Tom Birch	76-80	81	56	89	145		Brennan Sarazin	06-09	144	39	52	91		Errol McDonald	99-03	95	19	38	57
21.	Steve Mirabile	87-91	105	59	84	143	65	Roberto Orofiamma	01-05	86	39	50	89	109	Jim Hull	83-85	55	23	33	56
	Cheyne Lazar	94-98	114	53	89	142		Josh Faulkner	99-02	74	34	54	88	110.	Matt Garver	98-99	31	30	25	55
	James Cotie	85-89	121	58	84	142		David Bagley	01-03	54	33	54	87		Jasen Wise	91-94	52	24	31	55
24.	Al Vyverberg	72-76	88	49	90	139		Norm Belanger	82-85	71	39	48	87	112.	D.J. Robinson	93-97	91	27	27	54
	Randy Cheynowski	92-96	112	62	73	135	69	. Ryan Francke	01-04	70	21	64	85		Anton Kharin	06-09	101	30	24	54
	Tom Masaschi	88-92	116	48	84	132		Brett Miller	76-80	75	42	42	84	114.	Stevan Matic	06-10	133	21	32	53
	Sam Hill	99-03	104	62	68	130		Mike Meyer	72-76	94	23	61	84		Kevin Cassells	87-89	67	9	43	52
	+Andrew Favot	07-11	140	41	89	130	72	. Jeff Mercier	84-87	64	39	41	80		Kyle O'Brien	90-94	107	12	40	52
29.	Derek Hahn	98-01	80	47	81	128		Mike Heaney	90-93	75	15	65	80		+Chris Haltigin	08-11	108	19	33	52
30.	Jonathan Day	97-01	102	56	70	126		Brian Armes	98-02	92	24	56	80	118.	Steve Fukes	96-99	86	16	35	51
	Dan Ringwald	06-10	145	21	104	125		Scott Jones	96-00	115	39	41	80		Brad Harris	03-07	105	20	31	51
	Deane Sigler	71-76	97	45	77	122	76	Scott Martin	89-92	76	36	43	79	120.	Mike Jones	84-86	62	16	34	50
	John Hinrichsen	82-86	119	47	72	119		Adam French	93-96	87	18	61	79		Matt Moore	00-04	106	15	35	50
	Blaise MacDonald	81-85	127	13	106	119	78	Shawn Randall	92-96	111	36	42	78		Gump Whiteside	81-85	107	17	33	50
35.	Pete Schroeder	84-88	114	32	86	118		Don Clark	67-70	NA	36	39	75	123.	Mike Holzman	82-84	56	22	27	49
	Bill Gall	87-91	115	39	79	118		Dave Johnston	70-73	53	33	42	75	.20	Mark Costea	93-95	56	13	36	49
37	Ken Moran	87-91	93	54	63	117		Jeff Reddish	86-90	108	33	42	75		Marty Reeners	70-74	107	23	26	49
	Ryan Fairbarn	00-04	108	37	79	116	82	John Pallante	92-97	87	30	44	74	126	Ron Kerr	78-79	20	28	20	48
	Larry Shomphe	82-85	89	60	55	115		Mike Skivington	69-71	39	29	44	73	120	Pete Shima	76-80	81	19	29	48
	T.J. Perras	80-84	68	44	69	113		Chuck Samar	82-84	67	39	33	72	128	Tim Connolly	75-79	85	18	29	47
10.	Matt Smith	04-08	125	62	51	113	01	Matt Thomas	94-98	102	25	47	72		Justin Hofstetter	05-09	136	14	32	46
42	Michael Tucciarone	01-05	89	52	60	112	86	Tom Herstad	83-87	115	29	42	71		Todd Healy	80-82	50	23	22	45
	Bill Lukaszonas	70-73	61	50	60	110		Mike Burns	71-75	90	30	40	70	100.	Craig Winchester	70-73	56	8	37	45
٦٥.	Rich Brouwer	81-84	90	54	56	110		Bill Henry	67-70	56	45	24	69		Terry Lantry	72-76	92	11	34	45
	THOIT DIVUWEI	01-04	50	JH	JU	110	00	Dill Floring	01 10	30	-10	47	00		IOITY LATINIY	12-10	32	1.1	04	40

Current Tiger Players in Boldface and + Last season's Tigers in boldface

	Player	Yrs.	GP	G	А	Pts.
1.	Simon Lambert	05-08	104	55	77	132
2.	Andrew Favot	07-11	140	41	89	130
3.	Dan Ringwald	06-10	145	21	104	125
4.	+Cameron Burt	08-11	109	35	70	105
5.	Tyler Brenner	08-11	108	55	47	102
6.	Matt Smith	05-08	104	53	46	99
	Alan Mazur	06-10	137	27	72	99
8.	Brennan Sarazin	05-09	144	39	51	90
9.	Jesse Newman	05-09	120	17	50	67
	Sean Murphy	07-11	144	25	42	67
11.	Matt Crowell	06-09	104	34	30	64
12.	Steve Pinizzotto	05-07	58	22	40	62
13.	Anton Kharin	06-09	101	30	24	54
14.	Brent Patry	05-08	103	17	36	53
	Stevan Matic	06-10	133	21	32	53
16.	+Chris Haltigin	08-11	108	19	33	52
17.	Justin Hofstetter	05-09	136	14	32	46
18.	Darrell Draper	05-08	89	19	25	44
19.	Brent Alexin	06-10	116	13	30	43
	+Adam Hartley	09-11	77	19	24	43
21.	Ricky Walton	05-08	95	15	27	42
	Tyler Mazzei	07-10	92	13	29	42
	Bobby Raymond	05-09	144	13	29	42
24.	Mike Janda	07-11	113	25	12	37
25.	+Scott Knowles	08-11	94	12	24	36
26. 	+Chris Saracino	09-11	76	7	25	32
27.	+Ben Lynch	10-11	37	7	23	30
28.	Chris Tanev	09-10	41	10	18	28
29.	Darren Doherty	05-06	35	12	14	26
30.	+Mark Cornacchia	08-11	89	10	15	25
20	+Taylor McReynolds Rob Tarantino	08-11	101 54	8	17 14	25
32.	ROD TATANTINO Brad Harris	05-07 05-07	54 62	7 5	16	21 21
34.	+Trevor Eckenswiller	05-07 08-11	70	5 1	19	20
34. 35.	+Mike Colavecchia	10-11	70 35	6	13	20 19
JJ.	Tristan Fairbarn	05-07	33 48	7	12	19
37.	Marc Hyman	05-07	33	5	12	17
57.	+Adam Mitchell	10-11	36	11	6	17
	+Greg Noyes	10-11	36	3	14	17
40.	Stephen Burns	05-08	89	3	13	16
41.	Steve Farrer	05-06	33	5	7	12
42.	+Jeff Smith	09-11	40	5	6	11
43.	Tony Bifulco	05-06	24	0	9	9
44.	Darren Olsen	05-06	21	1	6	7
	+Bryan Potts	09-11	29	4	3	7
46.	Matt Harris	05-08	49	2	3	5
47.	Jared DeMichiel	07-10	66	0	4	4
				-		

Current Tiger Players in boldface and + Last season's Tigers in boldface

	Player	Yrs.	GP	G	А	Pts.
48.	+Eliot Raibl	10-11	19	0	3	3
	+Nolan Descoteaux	10-11	35	2	1	3
	Louis Menard	05-09	68	0	3	3
	+Daniel Spivak	08-11	84	0	3	3
52.	Brian Payant	05-06	12	1	1	2
53.	Riley Clark	08-09	3	0	1	1
	+Shane Madolora	09-11	33	0	1	1



Andrew Favot is second all-time at RIT in scoring at the Division I level with 130 career points. He averaged better than a point per game over his final three years.



Captain and 2009 graduate Brennan Sarazin, finished with 90 career points, including a team-high 42 during the 2008-09 season.

Division III Top-5 Records

Division I Top-10 Single Season Records

Most Goals, Se	ason	
Steve Toll	39	1996-1997
Len Williams	37	1973-1974
Chris Palmer	36	1988-1989
Chris Johnstone	32	1981-1982
Larry Shomphe	32	1984-1985
Scott Brown	32	1985-1986
Pete Bournazakis	32	2000-2001
► Most Assists, S	Sassan	
Mike Bournazakis	51	2000-2001
Luke Murphy	46	1997-1998
Steve Toll	45	1996-1997
Jerry Galway	45	2000-2001
B. J. Hull	44	1983-1984
► Most Points, S	asenn	
Steve Toll	84	1996-1997
Scott Brown	74	1985-1986
Mike Bournazakis	71	2000-2001
Chris Johnstone	67	1981-1982
Chris Palmer	67	1989-1990
Pete Bournazakis	67	2000-2001
► Most Games P	laved Se	ason
Scott Brown	37	1985-1986
John Hinrichsen	37	1985-1986
Dale Rivington	37	1985-1986
Chris Palmer	37	1988-1989
Scott Brown	37	1988-1989
Kevin Cassells	37	1988-1989
Bill Gall	37	1988-1989
Most Game-Wi	nning Go	als, Season
Chris Johnstone	6	1984-1985
Scott Brown	6	1988-1989
Chris Maybury	6	1995-1996
Steve Toll	6	1996-1997
Roberto Orofiamma	6	2002-2003
Roberto Orofiamma Most Short-Ha		
Most Short-Ha		
Most Short-Hal Larry Shomphe Scott Brown	nded Goa 5 5	als, Season
Most Short-Hal Larry Shomphe Scott Brown Chris Palmer	nded Goa 5 5 5	1984-1985 1988-1989 1989-1990
► Most Short-Ha Larry Shomphe Scott Brown Chris Palmer Steve Mirabile	nded Goa 5 5 5 4	1984-1985 1988-1989 1989-1990 1988-1989
► Most Short-Ha Larry Shomphe Scott Brown Chris Palmer Steve Mirabile Jay Murphy	5 5 5 4 4	1984-1985 1988-1989 1989-1990 1988-1989 1991-1992
Most Short-Hal Larry Shomphe Scott Brown Chris Palmer Steve Mirabile Jay Murphy Steve Toll	5 5 5 4 4	1984-1985 1988-1989 1989-1990 1988-1989 1991-1992 1996-1997
Most Short-Ha Larry Shomphe Scott Brown Chris Palmer Steve Mirabile Jay Murphy Steve Toll David Bagley	5 5 5 4 4 4	1984-1985 1988-1989 1989-1990 1988-1989 1991-1992 1996-1997 2002-2003
► Most Short-Ha Larry Shomphe Scott Brown Chris Palmer Steve Mirabile Jay Murphy Steve Toll David Bagley ► Most Power-Pl	5 5 5 4 4 4 4 4 4 9	1984-1985 1988-1989 1989-1990 1988-1989 1991-1992 1996-1997 2002-2003 Season
► Most Short-Hal Larry Shomphe Scott Brown Chris Palmer Steve Mirabile Jay Murphy Steve Toll David Bagley ► Most Power-Pl Pete Bournazakis	5 5 5 5 4 4 4 4 4 ay Goals,	1984-1985 1988-1989 1989-1990 1988-1989 1991-1992 1996-1997 2002-2003 , Season 2000-2001
► Most Short-Hal Larry Shomphe Scott Brown Chris Palmer Steve Mirabile Jay Murphy Steve Toll David Bagley ► Most Power-Pl Pete Bournazakis Scott Brown	5 5 5 5 4 4 4 4 4 2 ay Goals,	1984-1985 1988-1989 1989-1990 1988-1989 1991-1992 1996-1997 2002-2003 , Season 2000-2001 1985-1986
► Most Short-Ha Larry Shomphe Scott Brown Chris Palmer Steve Mirabile Jay Murphy Steve Toll David Bagley ► Most Power-Pl Pete Bournazakis Scott Brown Chris Johnstone	nded Goa 5 5 5 4 4 4 4 4 4 ay Goals, 17 16 15	1984-1985 1988-1989 1989-1990 1988-1989 1991-1992 1996-1997 2002-2003 , Season 2000-2001 1985-1986 1982-1983
► Most Short-Ha Larry Shomphe Scott Brown Chris Palmer Steve Mirabile Jay Murphy Steve Toll David Bagley ► Most Power-PI Pete Bournazakis Scott Brown Chris Johnstone Chris Palmer	nded Goa 5 5 5 4 4 4 4 4 ay Goals, 17 16 15	1984-1985 1988-1989 1989-1990 1988-1989 1991-1992 1996-1997 2002-2003 , Season 2000-2001 1985-1986 1982-1983 1988-1989
► Most Short-Hal Larry Shomphe Scott Brown Chris Palmer Steve Mirabile Jay Murphy Steve Toll David Bagley ► Most Power-Pl Pete Bournazakis Scott Brown Chris Johnstone Chris Palmer Chris Maybury	nded Goa 5 5 5 4 4 4 4 4 ay Goals, 17 16 15 15	1984-1985 1988-1989 1989-1990 1988-1989 1991-1992 1996-1997 2002-2003 , Season 2000-2001 1985-1986 1982-1983 1988-1989 1994-1995
► Most Short-Hal Larry Shomphe Scott Brown Chris Palmer Steve Mirabile Jay Murphy Steve Toll David Bagley ► Most Power-Pl Pete Bournazakis Scott Brown Chris Johnstone Chris Palmer Chris Maybury ► Highest Plus/N	nded Goa 5 5 5 4 4 4 4 4 ay Goals, 17 16 15 15 14	1984-1985 1988-1989 1989-1990 1988-1989 1991-1992 1996-1997 2002-2003 , Season 2000-2001 1985-1986 1982-1983 1988-1989 1994-1995
► Most Short-Hal Larry Shomphe Scott Brown Chris Palmer Steve Mirabile Jay Murphy Steve Toll David Bagley ► Most Power-PI Pete Bournazakis Scott Brown Chris Johnstone Chris Palmer Chris Maybury ► Highest Plus/N B.J. Hull	nded Goa 5 5 5 4 4 4 4 4 4 ay Goals, 17 16 15 15 14 linus, Se +60	1984-1985 1988-1989 1989-1990 1988-1989 1991-1992 1996-1997 2002-2003 , Season 2000-2001 1985-1986 1982-1983 1988-1989 1994-1995 ason 1983-1984
► Most Short-Hal Larry Shomphe Scott Brown Chris Palmer Steve Mirabile Jay Murphy Steve Toll David Bagley ► Most Power-Pl Pete Bournazakis Scott Brown Chris Johnstone Chris Palmer Chris Maybury ► Highest Plus/N B.J. Hull Brian Wenzel	nded Goa 5 5 5 4 4 4 4 4 4 ay Goals, 17 16 15 15 14 linus, Se +60 +52	1984-1985 1988-1989 1989-1990 1988-1989 1991-1992 1996-1997 2002-2003 , Season 2000-2001 1985-1986 1982-1983 1988-1989 1994-1995 ason 1983-1984 1998-1999
► Most Short-Hal Larry Shomphe Scott Brown Chris Palmer Steve Mirabile Jay Murphy Steve Toll David Bagley ► Most Power-PI Pete Bournazakis Scott Brown Chris Johnstone Chris Palmer Chris Maybury ► Highest Plus/N B.J. Hull Brian Wenzel McAllister King	nded Goa 5 5 5 4 4 4 4 4 4 4 ay Goals, 17 16 15 14 linus, Se +60 +52 +50	1984-1985 1988-1989 1989-1990 1988-1989 1991-1992 1996-1997 2002-2003 (Season 2000-2001 1985-1986 1982-1983 1988-1989 1994-1995 ason 1983-1984 1998-1999 1998-1999
► Most Short-Hal Larry Shomphe Scott Brown Chris Palmer Steve Mirabile Jay Murphy Steve Toll David Bagley ► Most Power-PI Pete Bournazakis Scott Brown Chris Johnstone Chris Palmer Chris Maybury ► Highest Plus/N B.J. Hull Brian Wenzel McAllister King Pat Staerker	nded Goa 5 5 5 4 4 4 4 4 4 ay Goals, 17 16 15 15 14 linus, Se +60 +52 +50 +50	1984-1985 1988-1989 1989-1990 1988-1989 1991-1992 1996-1997 2002-2003 , Season 2000-2001 1985-1986 1982-1983 1988-1989 1994-1995 ason 1983-1984 1998-1999 1998-1999
► Most Short-Hal Larry Shomphe Scott Brown Chris Palmer Steve Mirabile Jay Murphy Steve Toll David Bagley ► Most Power-Pl Pete Bournazakis Scott Brown Chris Johnstone Chris Palmer Chris Maybury ► Highest Plus/N B.J. Hull Brian Wenzel McAllister King Pat Staerker John Hawkins	nded Goa 5 5 5 4 4 4 4 4 4 4 4 4 4 4 4 4	1984-1985 1988-1989 1989-1990 1988-1989 1991-1992 1996-1997 2002-2003 (Season 2000-2001 1985-1986 1982-1983 1988-1989 1994-1995 ason 1983-1984 1998-1999 1998-1999 1998-1999 1983-1984
► Most Short-Hal Larry Shomphe Scott Brown Chris Palmer Steve Mirabile Jay Murphy Steve Toll David Bagley ► Most Power-Pl Pete Bournazakis Scott Brown Chris Johnstone Chris Palmer Chris Maybury ► Highest Plus/N B.J. Hull Brian Wenzel McAllister King Pat Staerker John Hawkins ► Most Penalty N	nded Goa 5 5 5 4 4 4 4 4 4 4 4 4 4 4 4 4	198-1995 1983-1984 1983-1989 1985-1986 1986-1997 2002-2003 1985-1986 1982-1983 1988-1989 1994-1995 ason 1983-1984 1998-1999 1998-1999 1983-1984 Season
► Most Short-Hal Larry Shomphe Scott Brown Chris Palmer Steve Mirabile Jay Murphy Steve Toll David Bagley ► Most Power-PI Pete Bournazakis Scott Brown Chris Johnstone Chris Palmer Chris Maybury ► Highest Plus/N B.J. Hull Brian Wenzel McAllister King Pat Staerker John Hawkins ► Most Penalty N Angelo Papalia	nded Goa 5 5 5 4 4 4 4 4 4 4 ay Goals, 17 16 15 15 14 linus, Se +60 +52 +50 +46 linutes, Se linutes, Se linutes	1984-1985 1988-1989 1989-1990 1988-1989 1991-1992 1996-1997 2002-2003 1985-1986 1982-1983 1988-1989 1994-1995 1998-1999 1998-1999 1998-1999 1983-1984 Season 1994-1995
► Most Short-Hal Larry Shomphe Scott Brown Chris Palmer Steve Mirabile Jay Murphy Steve Toll David Bagley ► Most Power-PI Pete Bournazakis Scott Brown Chris Johnstone Chris Palmer Chris Maybury ► Highest Plus/N B.J. Hull Brian Wenzel McAllister King Pat Staerker John Hawkins ► Most Penalty N Angelo Papalia Mike Heaney	nded Goa 5 5 5 4 4 4 4 4 4 4 4 4 4 4 4 4	198-1995 198-1999 198-1989 198-1990 1988-1989 1991-1992 1996-1997 2002-2003 2000-2001 1985-1986 1982-1983 1988-1989 1994-1995 1998-1999 1998-1999 1998-1999 1998-1999
► Most Short-Hal Larry Shomphe Scott Brown Chris Palmer Steve Mirabile Jay Murphy Steve Toll David Bagley ► Most Power-PI Pete Bournazakis Scott Brown Chris Johnstone Chris Palmer Chris Maybury ► Highest Plus/N B.J. Hull Brian Wenzel McAllister King Pat Staerker John Hawkins ► Most Penalty N Angelo Papalia Mike Heaney T. Dougherty	nded Goa 5 5 5 4 4 4 4 4 4 4 4 ay Goals, 17 16 15 15 14 linus, Se +60 +52 +50 +46 Hinutes, Se 135 120 103	198-1999 198-1999 198-1999 198-1986 198-1987 2002-2003 198-1986 1982-1983 1988-1989 1994-1995 1998-1999 1998-1999 1998-1999 1998-1999 1998-1999 1998-1999 1998-1999 1998-1999
► Most Short-Hal Larry Shomphe Scott Brown Chris Palmer Steve Mirabile Jay Murphy Steve Toll David Bagley ► Most Power-PI Pete Bournazakis Scott Brown Chris Johnstone Chris Palmer Chris Maybury ► Highest Plus/N B.J. Hull Brian Wenzel McAllister King Pat Staerker John Hawkins ► Most Penalty N Angelo Papalia Mike Heaney	nded Goa 5 5 5 4 4 4 4 4 4 4 4 4 4 4 4 4	198-1995 198-1999 198-1989 198-1990 1988-1989 1991-1992 1996-1997 2002-2003 2000-2001 1985-1986 1982-1983 1988-1989 1994-1995 1998-1999 1998-1999 1998-1999 1998-1999

Most Wins, Se	ason		Pete Bournazakis	46	1997-2001
Dave Burkholder	28	1983-1984	Chris Palmer	33	1987-1990
Jamie Morris	25	1995-1996	Mike Bournazakis	31	1999-2003
Tyler Euverman	25	2000-2001	Chris Johnstone	30	1981-1985
Dave Burkholder	23	1982-1983	Most Short-Ha	nded Gos	le Caroor
Jamie Morris	21	1996-1997	Steve Mirabile	10	1986-1991
Jamie Morris	21	1998-1999		9	1990-1994
Tyler Euverman	21	1999-2000	Jay Murphy Scott Brown	8	
, Mart 0 0				8	1985-1989
Most Saves, S		1006 1007	Pat Staerker		1996-2000
Jamie Morris	1,027	1996-1997	Chris Maybury	7	1992-1996
Mark Dougherty	940	1969-1970	Most Game-Wi	nnina Go	als. Career
Jamie Morris	850	1995-1996	Pete Bournazakis	15	1997-2001
Tyler Euverman	835	1999-2000	Mike Bournazakis	14	1999-2003
Dave Burkholder	801	1983-1984	Scott Brown	13	1985-1989
Lowest Goals	Anginet A	verage Season	Chris Palmer	12	1987-1991
	Ayamst A	verage, Season	Chris Maybury	11	1992-1996
(min. 1/3 time)	1.74	2001 2002	, ,	11	
Tyler Euverman	1.74	2001-2002	Jay Murphy	11	1990-1994
Dave Burkholder	2.08	1983-1984	Highest Plus/N	linus, Car	eer
Tyler Euverman	2.19	2000-2001	Jerry Galway	+140	1997-2002
Chet Hallice	2.29	1984-1985	Pat Staerker	+130	1996-2000
Jamie Morris	2.63	1998-1999	John Hawkins	+126	1982-1986
► Highest Save F	Parcentac	a Sassan	Chris Iohnstone	+120	1981-1985
Tyler Euverman	.935	2001-2002	Brian Wenzel	+111	1995-1999
,	.933				
Dave Burkholder		1983-1984	Most Games P	layed, Go	altender, Car
Tyler Euverman	.920	1999-2000	Dave Burkholder	120	1980-1984
Jamie Morris	.915	1996-1997	Jamie Morris	116	1995-1999
Chet Hallice	.913	1984-1985	Tyler Euverman	106	1999-2003
Jamie Morris	.913	1997-1998	Fred Abraham	80	1987-1991
► Most Shutouts	Season		Andy Paquin	71	1975-1979
Dave Burkholder	7	1983-1984	, -		1373 1373
Tyler Euverman	5	2001-2002	Most Wins, Ca	reer	
Dave Burkholder	3	1980-1981	Jamie Morris	87	1995-1999
Jamie Morris	3		Tyler Euverman	83	1999-2003
•		1995-1996	Dave Burkholder	82	1980-1984
Jamie Morris	3	1998-1999	Fred Abraham	48	1987-1991
Tyler Euverman	3	1999-2000	Rob Rohlfs	33	1984-1988
Most Games P	layed, Go	altender, Season	Derrick Barnett	33	1991-1994
Dave Burkholder	34	1983-1984	Mast Saves O		
Dave Burkholder	32	1981-1982	Most Saves, C		1005 1000
Dave Burkholder	32	1982-1983	Jamie Morris	3,275	1995-1999
Jamie Morris	32	1995-1996	Dave Burkholder	2,845	1980-1984
Jamie Morris	30	1996-1997	Tyler Euverman	2,704	1999-2003
Tyler Euverman	26	2000-2001	Mark Dougherty	2,180	1967-1970
•		2000-2001	Fred Abraham	1,980	1987-1991
Most Goals, Ca	areer		Lowest Goals A	Against Av	verage. Care
Chris Johnstone	114	1981-1985	(min. 1,000 minutes)	-	orago, caro
Dennis Lepley	113	1966-1970	Tyler Euverman	2.43	1999-2003
Scott Brown	103	1985-1989	Jamie Morris	2.92	1995-1999
Pete Bournazakis	100	1997-2001	Dave Burkholder	2.95	
Bobby Trowell	96	1981-1985	Chet Hallice		1980-1984
•	^			3.14	1984-1988
Most Assists,		4000 0000	George Eliopoulous	3.18	2002-2006
Mike Bournazakis	144	1999-2003	Highest Save F	Percentag	e, Career
Chris Johnstone	136	1981-1985	(min. 1,000 minutes)	_	
Pat Staerker	134	1996-2000	Tyler Euverman	.918	1999-2003
Pete Bournazakis	129	1997-2001	Iamie Morris	.909	1995-1999
Chris Maybury	126	1992-1996	George Eliopoulous	.906	2002-2006
Most Points, C	areer		Dave Burkholder	.894	1980-1984
Chris Johnstone	250	1001 1005	Derrick Barnett	.884	1991-1994
		1981-1985	Deliter Dalliell	.004	1/71-1774
Pete Bournazakis	229	1997-2001	Most Shutouts	, Career	
Scott Brown	225	1985-1989	Dave Burkholder	12	1980-1984
Mike Bournazakis	214	1999-2003	Tyler Euverman	11	1999-2003
Pat Staerker	210	1996-2000	Jamie Morris	8	1995-1999
Most Power Pl	ay Goals.	Career	Chet Hallice	4	1984-1988
Scott Brown	18	1085-1080			

1997-2001		
1987-1990	Most Goals, Se	ason
1999-2003	Matt Smith	27
1981-1985	Tyler Brenner	26
, Career	Simon Lambert	21
1986-1991	Brennan Sarazin	19
1990-1994	Simon Lambert	17
1985-1989	Simon Lambert	17
1996-2000	Matt Crowell	17
1992-1996	Matt Smith	17
s, Career	Cameron Burt	16
1997-2001	Tyler Brenner	15
1999-2003		
1985-1989	Most Assists, S	
1987-1991	Andrew Favot	33
1992-1996	Steve Pinizzotto	31
1990-1994	Dan Ringwald	31
	Cameron Burt	31
er 1005 2002	Dan Ringwald	31
1997-2002	Simon Lambert	30
1996-2000	Andrew Favot	30
1982-1986	Dan Ringwald	26
1981-1985	Simon Lambert	25
1995-1999	Alan Mazur	24
tender, Career		
1980-1984	Most Points, Se	
1995-1999	Simon Lambert	51
1999-2003	Cameron Burt	47
1987-1991	Andrew Favot	46
1975-1979	Steve Pinizzotto	44
	Andrew Favot	43
1995-1999	Simon Lambert	42
1999-2003	Brennan Sarazin	42
1980-1984	Tyler Brenner	41
1987-1991	Simon Lambert	39
1984-1988	Matt Smith	39
1991-1994		
	Most Games Pl	
1005 1000	Brent Alexin	41
1995-1999	Dan Ringwald	41
1980-1984 1999-2003	Chris Haltigin	41
1967-1970	Adam Hartley	41
1987-1991	Chris Tanev	41
	Cameron Burt	40
rage, Career	Andrew Favot	40
	Tyler Mazzei	40
1999-2003	Mark Cornacchia	39
1995-1999	Alan Mazur	39
1980-1984	Chris Saracino	39
1984-1988		
2002-2006	Most Game-Wi	nning
Career	Tyler Brenner	6
	Matt Smith	5
1999-2003	Simon Lambert	4
1995-1999	Matt Crowell	4
2002-2006	Tyler Brenner	4
1980-1984	Eleven tied with	3
1991-1994		
1980-1984		

ason		► Most Short-Han	ded G	ioals, Season
27	2007-2008	Simon Lambert	3	2006-2007
26	2010-2011	Brent Alexin	3	2008-2009
21	2007-2008	Mark Cornacchia	3	2009-2010
19	2008-2009	Scott Knowles	3	2010-2011
17	2005-2006	Rob Tarantino	2	2005-2006
17	2006-2007	Brennan Sarazin	2	2007-2008
17	2008-2009	Stevan Matic	2	2008-2009
17	2006-2007	Jesse Newman	2	2008-2009
16	2009-2010	Bobby Raymond	2	2008-2009
15	2009-2010	Brennan Sarazin	2	2008-2009
eason	1	► Most Power-Pla	y Goa	ıls, Season
33	2009-2010	Matt Smith	17	2007-2008
31	2006-2007	Matt Smith	11	2006-2007
31	2007-2008	Tyler Brenner	11	2010-2011
31	2009-2010	Simon Lambert	10	2006-2007
31	2008-2009	Tyler Brenner	9	2008-2009
30	2007-2008	Cameron Burt	9	2009-2010
30	2010-2011	Steve Pinizzotto	8	2006-2007
26	2009-2010	Andrew Favot	8	2009-2010
25	2006-2007	Six tied with	7	
24	2006-2007			
		Highest Plus/Mi	nus, S	Season
eason		Chris Tanev	+33	2009-2010
51	2007-2008	Chris Saracino	+28	2010-2011
47	2009-2010	Dan Ringwald	+22	2009-2010
46	2009-2010	Alan Mazur	+19	2006-2007
44	2006-2007	Brent Alexin	+19	2009-2010
43	2010-2011	Greg Noyes	+19	2010-2011
42	2006-2007	Andrew Favot	+14	2009-2010
42	2008-2009	Trevor Eckenswiller	+14	2010-2011
41	2010-2011	Jesse Newman	+13	2008-2009
39	2005-2006	Adam Hartley	+13	2009-2010
39	2007-2008	Tyler Mazzei	+13	2009-2010
ayed,	Season	► Most Penalty Mi	nutes	s, Season
41	2009-2010	Taylor McReynolds	138	2010-2011
41	2009-2010	Steve Pinizzotto	76	2006-2007
41	2009-2010	Darrell Draper	72	2005-2006
41	2009-2010	Darrell Draper	70	2006-2007
41	2009-2010	Alan Mazur	67	2009-2010
40	2009-2010	Stephen Burns	63	2005-2006
40	2009-2010	Daniel Spivak	63	2010-2011
40	2009-2010	Taylor McReynolds	62	2009-2010
39	2009-2010	Taylor McReynolds	61	2008-2009
39	2009-2010	Mike Colavecchia	57	2010-2011
39	2009-2010		_	
nnina	Goals, Season	Most Goaltendir Season	ng Ga	mes Played,
6	2008-2009	Jared DeMichiel	38	2009-2010
5	2007-2008	Louis Menard	33	2007-2008
4	2006-2007	Jocelyn Guimond	30	2005-2006
4	2008-2009	Shane Madolora	28	2010-2011
4	2009-2010	Jocelyn Guimond	21	2006-2007
3		, ,		
5				

Jared DeMichiel	20	2008-2009
Louis Menard	19	2008-2009
Louis Menard	15	2006-2007
George Eliopoulous	9	2005-2006
Jan Ropponen	8	2010-2011
► Most Wins, Sea	son	
Jared DeMichiel	28	2009-2010
Louis Menard	18	2007-2008
Shane Madolora	17	2010-2011
Jared DeMichiel	13	2008-2009
Louis Menard	11	2006-2007
Jocelyn Guimond	10	2006-2007
Louis Menard	10	2008-2009
Jocelyn Guimond	7	2005-2006
George Eliopoulous	2	2005-2006
Jan Ropponen	2	2010-2011
► Most Saves, Se	ason	
Jared DeMichiel	920	2009-2010
Jocelyn Guimond	911	2005-2006
Louis Menard	851	2007-2008
Shane Madolora	781	2010-2011
Jocelyn Guimond	567	2006-2007
Jared DeMichiel	505	2008-2009
Louis Menard	453	2008-2009
Louis Menard	366 230	2006-2007
Jan Ropponen George Eliopoulous	182	2010-2011 2005-2006
	Agains	t Average, Season
(min. 1/3 time) Shane Madolora	1.93	2010-2011
Jared DeMichiel	2.09	2009-2010
Jocelyn Guimond	2.48	2006-2007
Louis Menard	2.50	2006-2007
Jared DeMichiel	2.70	2008-2009
Louis Menard	2.75	2007-2008
Louis Menard	3.23	2008-2009
Jocelyn Guimond	3.36	2005-2006
► Highest Save P	ercent	tage. Season
(min. 1/3 time)		ugo, coucon
Shane Madolora	.935	2010-2011
Jocelyn Guimond	.922	2006-2007
Jared DeMichiel	.921	2009-2010
Louis Menard	.915	2006-2007
Jocelyn Guimond	.906	2005-2006
Jared DeMichiel	.905	2008-2009
Louis Menard	.902	2007-2008
Louis Menard	.885	2008-2009
► Most Shutouts,	Seaso	on
Jared DeMichiel	6	2009-2010
Shane Madolora	6	2010-2011
Jocelyn Guimond		
, ,	2	2006-2007
Louis Menard	2 1	2006-2007 2007-2008

1 2006-2007

Louis Menard

1985-1989

Scott Brown

1979-80

Division I Top-10 Career Records

All-Time Coaching Records

► Most Goals, Career

Simon Lambert	55	2005-2008
Tyler Brenner	55	2008-2011
Matt Smith	53	2005-2008
Andrew Favot	41	2007-2011
Brennan Sarazin	39	2005-2009
Cameron Burt	35	2008-2011
Matt Crowell	34	2006-2009
Anton Kharin	30	2006-2009
Alan Mazur	27	2006-2010
Mike Janda	25	2007-2011
Sean Murphy	25	2007-2011

► Most Assists, Career

Dan Ringwald	104	2006-2010
Andrew Favot	89	2007-2011
Simon Lambert	77	2005-2008
Alan Mazur	72	2006-2010
Cameron Burt	70	2008-2011
Brennan Sarazin	51	2005-2009
Jesse Newman	50	2005-2009
Tyler Brenner	47	2008-2011
Matt Smith	46	2005-2008
Sean Murphy	42	2007-2011

► Most Points, Career

132	2005-2008
130	2007-2011
125	2006-2010
105	2008-2011
102	2008-2011
99	2005-2008
99	2006-2010
90	2005-2009
67	2005-2009
67	2007-2011
	130 125 105 102 99 99 90 67

► Most Games Played, Career

Dan Ringwald	145	2006-2010
Bobby Raymond	144	2005-2009
Brennan Sarazin	144	2005-2009
Sean Murphy	144	2007-2011
Andrew Favot	140	2007-2011
Alan Mazur	137	2006-2010
Justin Hofstetter	136	2005-2009
Stevan Matic	133	2006-2010
Jesse Newman	120	2005-2009
Brent Alexin	116	2006-2010

Most Power-Play Goals, Career

Most Power-Play	Goa	iis, Caree
Matt Smith	33	2005-200
Tyler Brenner	25	2008-201
Simon Lambert	23	2005-200
Alan Mazur	22	2006-201
Andrew Favot	17	2008-201
Dan Ringwald	15	2006-201
Cameron Burt	14	2008-201
Steve Pinizzotto	12	2005-200
Matt Crowell	12	2006-200
Brent Patry	11	2005-200

► Most Short-Handed Goals, Career

Simon Lambert)	2003-2008
Brennan Sarazin	4	2005-2009
Mark Cornacchia	4	2008-2011
Rob Tarantino	3	2005-2007
Brent Alexin	3	2006-2010
Stevan Matic	3	2006-2010
Scott Knowles	3	2008-2011
Darrell Draper	2	2005-2008
Jesse Newman	2	2005-2009
Bobby Raymond	2	2005-2009
Andrew Favot	2	2007-2011

► Most Game-Winning Goals, Career

Tyler Brenner	13	2008-2011
Matt Crowell	8	2006-2009
Brennan Sarazin	8	2005-2009
Andrew Favot	8	2007-2011
Simon Lambert	7	2005-2008
Matt Smith	7	2005-2008
Sean Murphy	6	2007-2011
Adam Hartley	5	2009-2011
Cameron Burt	5	2008-2011
Ricky Walton	4	2005-2008
Dan Ringwald	4	2006-2010
_		

► Highest Plus/Minus, Career

ringinout i lawiiii	, .	Ju. 00.
Andrew Favot	+43	2007-2011
Chris Saracino	+36	2009-2011
Dan Ringwald	+34	2006-2010
Chris Tanev	+33	2009-2010
Brent Alexin	+22	2006-2010
Trevor Eckenswiller	+22	2008-2011
Scott Knowles	+22	2008-2011
Daniel Spivak	+22	2008-2011
Greg Noyes	+19	2010-2011
Chris Haltigin	+19	2008-2011

► Most Penalty Minutes. Career

INIOST LELIGITÀ INI	iiiutes	, Career
Taylor McReynolds	261	2008-2011
Brennan Sarazin	194	2005-2009
Alan Mazur	194	2006-2010
Justin Hofstetter	166	2005-2009
Darrell Draper	154	2005-2008
Stephen Burns	149	2005-2008
Andrew Favot	135	2007-2011
Tyler Mazzei	134	2007-2010
Brent Patry	132	2005-2008
Bobby Raymond	132	2005-2009

► Most Goalteding Games Played, Career

wost Goalleding	Gall	ies Playeu,
Louis Menard	68	2005-2009
Jared DeMichel	66	2006-2010
Jocelyn Guimond	51	2005-2007
Shane Madolora	33	2009-2011
Jan Ropponen	12	2008-2011
George Eliopoulos	9	2005-2006
Josh Watson	5	2010-2011

Louis Menard	1,705	2005-2009
Jared DeMichel	1,588	2006-2010
Jocelyn Guimond	1,478	2005-2007
Shane Madolora	871	2009-2011
Jan Ropponen	246	2007-2011
George Eliopoulos	182	2005-2006
Josh Watson	100	2010-2011

► Most Wins, Career

Jared DeMichiel	41	2006-2010
Louis Menard	39	2005-2009
Shane Madolora	18	2009-2011
Jocelyn Guimond	17	2005-2007
George Eliopoulous	2	2005-2006
Jan Ropponen	2	2007-2011

(min. 500 minutes)		
Shane Madolora	2.02	2009-2011
Jared DeMichiel	2.48	2006-2010
Louis Menard	2.94	2005-2009
Jocelyn Guimond	3.00	2005-2007
Jan Ropponen	3.38	2007-2011

(min. 500 minutes)		
Shane Madolora	.933	2009-2011
Jocelyn Guimond	.912	2005-2007
Jared DeMichiel	.909	2006-2010
Jan Ropponen	.898	2007-2011
Louis Menard	.897	2005-2009

jared Delvireniei	,	2000-2010
Shane Madolora	6	2009-201
Jocelyn Guimond	2	2005-2007
Louis Menard	2	2005-2009
George Eliopoulous	1	2005-2006

wost Saves,	Career
ouis Menard	1.70

ouis Menard	1,705	2005-2009
ared DeMichel	1,588	2006-2010
ocelyn Guimond	1,478	2005-2007
Shane Madolora	871	2009-2011
an Ropponen	246	2007-2011
George Eliopoulos	182	2005-2006
osh Watson	100	2010-2011

Jared DeMichiel	41	2006-2010
Louis Menard	39	2005-2009
Shane Madolora	18	2009-2011
Jocelyn Guimond	17	2005-2007
George Eliopoulous	2	2005-2006
Ian Ropponen	2	2007-2011

► Goals Against Average, Career

► Highest Save Percentage, Career

(IIIIII. 500 IIIIIIacco)		
Shane Madolora	.933	2009-2011
Jocelyn Guimond	.912	2005-2007
Jared DeMichiel	.909	2006-2010
Jan Ropponen	.898	2007-2011
Louis Menard	.897	2005-2009

► Most Shutouts, Career

7	2008-2010
6	2009-201
2	2005-2007
2	2005-2009
1	2005-2006

	W	L	T	
Jim Heffer	70	27	2	
1962-63	7	3	0	
1963-64	17	0	1	
1964-65	15	5	0	
1965-66	14	4	0	
1966-67	7	7	1	
1967-68	10	8	0	
Daryl Sullivan	131	135	3	
1968-69	17	9	1	
1969-70	9	17	0	
1970-71	7	9	0	
1971-72	11	9	0	
1972-73	14	10	1	
1973-74	11	13	0	
1974-75	9	15	0	
1975-76	12	13	0	
1976-77	6	15	0	
1977-78	8	8	1	

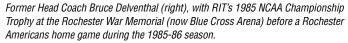
	W	L	T
Brian Mason	87	35	1
1980-81	14	10	0
1981-82	21	10	1
1982-83	23	9	0
1983-84	29	6	0
			_
Bruce Delventhal	87	39	2
1984-85	26	6	1
1985-86	31	6	0
1986-87	16	12	0
1987-88	14	15	1
Buddy Powers	26	8	2
1988-89	26	8	2
Eric Hoffberg	188	82	22
1989-90	19	8	2
1990-91	16	10	2
1991-92	12	15	2
1992-93	11	13	1
1993-94	20	8	2
1994-95	17	8	3
1995-96	25	6	1
1996-97	21	7	2
1997-98	20	4	5

	14/		T
	W	L	T
Wayne Wilson	235	114	33
1999-00	21	7	1
2000-01	27	1	1
2001-02	23	2	2
2002-03	19	4	2
2003-04	13	7	5
2004-05	13	10	1
2005-06	9	24	2
2006-07	21	11	2
2007-08	19	12	6
2008-09	23	13	2
2009-10	28	12	1
2010-11	19	11	8

RIT Coaches By Winning Percentage

RIT Coaches By	vvinning	Perce	ntage		
Coach				Pct.	
Buddy Powers	26	8	2	.750	
Jim Heffer	70	27	2	.717	
Brian Mason	87	35	1	.711	
Bruce Delventhal	87	39	2	.688	
Eric Hoffberg	188	82	22	.682	
Wayne Wilson	235	114	33	.658	
Daryl Sullivan	131	135	3	.493	







Wayne Wilson is the only coach in college hockey history to win both the Edward Jeremiah Award as national Division III Coach of the Year and the Spencer Penrose Award as Division I Coach of the Year.

Record vs. Opponents

Yearly Leaders

Opponent	W-L-T	Last Met	Last Won
Air Force	13-14-3	10-11	10-11
Alabama-Huntsville	0-9-1	05-06	
Alaska-Anchorage	1-2-0	87-88	85-86
Alaska-Fairbanks	0-3-0	87-88	
American International	17-3-1	10-11	10-11
Amherst	5-0-0	02-03	02-03
Army	8-2-4	10-11	10-11
Augsburg	1-0-0	83-84	83-84
Babson	7-2-0	03-04	88-89
Bemidji State	2-1-0	85-86	84-85
Bentley	11-4-2	10-11	10-11
Boston College	0-1-0	07-08	
Bowdoin	3-3-0	97-98	97-98
Bowling Green	0-4-0	08-09	
Brock	4-4-0	91-92	91-92
SUNY Brockport	41-31-3	01-02	01-02
Buffalo	19-18-1	86-87	86-87
Buffalo State	7-1-0	98-99	98-99
Canisius	52-14-1	10-11	90-99 10-11
	5-21-0		80-81
Canton		80-81	00-01
Champlain	0-1-0	74-75	
Clarkson	2-10-1	09-10	86-87
Colby	6-0-0	00-01	00-01
Colgate	1-7-0	09-10	85-86
Concordia	1-0-0	97-98	97-98
Connecticut	17-6-1	10-11	10-11
Connecticut Coll	1-0-0	00-01	00-01
Cornell	2-2-0	10-11	10-11
Cornell JV	3-2-0	69-70	69-70
SUNY Cortland	23-5-0	03-04	03-04
Curry	1-1-0	04-05	03-04
Denver	1-0-0	09-10	09-10
Elmira	31-30-4	04-05	04-05
Fairfield	1-0-0	94-95	94-95
Findlay	4-2-0	99-00	99-00
Fitchburg State	1-0-0	94-95	94-95
SUNY Fredonia	10-5-4	05-06	05-06
SUNY Geneseo	36-10-3	05-06	05-06
Hamilton	11-10-1	00-01	00-01
Hilton	2-0-0	63-64	63-64
Hobart	71-7-1	03-04	04-05
Holy Cross	20-6-2	10-11	10-11
Humber	2-0-0	03-04	03-04
lona	2-3-0	79-80	79-80
Ithaca	17-18-0	75-76	75-76
Johnson & Wales	2-0-0	02-03	02-03

Opponent W-L-I Met Won Kent State 3-2-0 89-90 89-90 Lafayette 2-0-0 72-73 72-73 Lake Forest 1-0-0 97-98 97-98 Lebanon Valley 4-0-0 04-05 04-05 Lehigh 10-2-0 79-80 79-80 Manhattanville 9-4-2 04-05 03-04 Mass-Amherst 1-0-0 93-94 93-94 Mass-Boston 1-0-0 92-93 92-93 Mass Lowell 1-4-1 10-11 82-83 McMaster 0-1-0 81-82 — Mercyhurst 27-13-5 10-11 10-11 Merrimack 3-3-1 10-11 85-86 Michigan-Dearborn 0-5-0 88-89 — Middlebury 2-5-0 98-99 96-97 MIT 1-0-0 71-72 71-72 Minnesota State (Mankato) 3-3-0 09-10 86-87 Monroe CC 1-0-0			Last	Last
Lafayette 2-0-0 72-73 72-73 Lake Forest 1-0-0 97-98 97-98 Lebanon Valley 4-0-0 04-05 04-05 Lehigh 10-2-0 79-80 79-80 Manhattanville 9-4-2 04-05 03-04 Mass-Amherst 1-0-0 93-94 93-94 Mass-Boston 1-0-0 92-93 92-93 Mass Lowell 1-4-1 10-11 82-83 McMaster 0-1-0 81-82 — Mercyhurst 27-13-5 10-11 10-11 Merryhurst 27-13-5 10-11 85-86 Michigan-Dearborn 0-5-0 88-89 — Middlebury 2-5-0 98-99 96-97 MIT 1-0-0 71-72 71-72 Minnesota State (Mankato) 3-3-0 09-10 86-87 Monroe CC 1-0-0 69-70 69-70 Nebraska-Omaha 2-1-0 10-11 98-99 New Hampshire <td< th=""><th>Opponent</th><th>W-L-T</th><th></th><th></th></td<>	Opponent	W-L-T		
Lake Forest 1-0-0 97-98 97-98 Lebanon Valley 4-0-0 04-05 04-05 Lehigh 10-2-0 79-80 79-80 Manhattanville 9-4-2 04-05 03-04 Mass-Amherst 1-0-0 93-94 93-94 Mass-Boston 1-0-0 92-93 92-93 Mass Lowell 1-4-1 10-11 82-83 McMaster 0-1-0 81-82 — Mercyhurst 27-13-5 10-11 10-11 Merrimack 3-3-1 10-11 85-86 Michigan-Dearborn 0-5-0 88-89 — Midlebury 2-5-0 98-99 96-97 MIT 1-0-0 71-72 71-72 Minnesota 1-0-0 07-08 07-08 Minnesota State (Mankato) 3-3-0 09-10 86-87 Monroe CC 1-0-0 69-70 69-70 Nebraska-Omaha 2-1-0 10-11 98-99 New Hampshire 1-0	Kent State	3-2-0	89-90	89-90
Lebanon Valley 4-0-0 04-05 04-05 Lehigh 10-2-0 79-80 79-80 Manhattanville 9-4-2 04-05 03-04 Mass-Amherst 1-0-0 93-94 93-94 Mass-Boston 1-0-0 92-93 92-93 Mass Lowell 1-4-1 10-11 82-83 McMaster 0-1-0 81-82 — Mercyhurst 27-13-5 10-11 10-11 Merrimack 3-3-1 10-11 85-86 Michigan-Dearborn 0-5-0 88-89 — Midlebury 2-5-0 98-99 96-97 MIT 1-0-0 71-72 71-72 Minnesota 1-0-0 07-08 07-08 Minnesota State (Mankato) 3-3-0 09-10 86-87 Monroe CC 1-0-0 69-70 69-70 Nebraska-Omaha 2-1-0 10-11 98-99 New Hampshire 1-0-0 09-10 09-10 New Hampshire 1	Lafayette	2-0-0	72-73	72-73
Lehigh 10-2-0 79-80 79-80 Manhattanville 9-4-2 04-05 03-04 Mass-Amherst 1-0-0 93-94 93-94 Mass-Boston 1-0-0 92-93 92-93 Mass Lowell 1-4-1 10-11 82-83 McMaster 0-1-0 81-82 — Mercyhurst 27-13-5 10-11 10-11 Merrimack 3-3-1 10-11 85-86 Michigan-Dearborn 0-5-0 88-89 — Middlebury 2-5-0 98-99 96-97 MIT 1-0-0 71-72 71-72 Minnesota 1-0-0 07-08 07-08 Minnesota State (Mankato) 3-3-0 09-10 86-87 Monroe CC 1-0-0 69-70 69-70 Nebraska-Omaha 2-1-0 10-11 98-99 New England 3-1-0 03-04 83-84 New Hawen 1-5-0 82-83 82-83 New Hampshire 1-0-0 </td <td>Lake Forest</td> <td>1-0-0</td> <td>97-98</td> <td>97-98</td>	Lake Forest	1-0-0	97-98	97-98
Manhattanville 9-4-2 04-05 03-04 Mass-Amherst 1-0-0 93-94 93-94 Mass-Boston 1-0-0 92-93 92-93 Mass Lowell 1-4-1 10-11 82-83 McMaster 0-1-0 81-82 — Mercyhurst 27-13-5 10-11 10-11 Merrimack 3-3-1 10-11 85-86 Michigan-Dearborn 0-5-0 88-89 — Middlebury 2-5-0 98-99 96-97 MIT 1-0-0 71-72 71-72 Minnesota 1-0-0 07-08 07-08 Minnesota State (Mankato) 3-3-0 09-10 86-87 Monroe CC 1-0-0 69-70 69-70 Nebraska-Omaha 2-1-0 10-11 98-99 New England 3-1-0 03-04 83-84 New Hawen 1-5-0 82-83 82-83 New Hampshire 1-0-0 09-10 09-10 Niagara 2-8-4 </td <td>Lebanon Valley</td> <td>4-0-0</td> <td>04-05</td> <td>04-05</td>	Lebanon Valley	4-0-0	04-05	04-05
Mass-Amherst 1-0-0 93-94 93-94 Mass-Boston 1-0-0 92-93 92-93 Mass Lowell 1-4-1 10-11 82-83 McMaster 0-1-0 81-82 — Mercyhurst 27-13-5 10-11 10-11 Merrimack 3-3-1 10-11 85-86 Michigan-Dearborn 0-5-0 88-89 — Middlebury 2-5-0 98-99 96-97 MIT 1-0-0 71-72 71-72 Minnesota 1-0-0 07-08 07-08 Minnesota State (Mankato) 3-3-0 09-10 86-87 Monroe CC 1-0-0 69-70 69-70 Nebraska-Omaha 2-1-0 10-11 98-99 New England 3-1-0 03-04 83-84 New Haven 1-5-0 82-83 82-83 New Hampshire 1-0-0 09-10 09-10 Niagara 2-8-4 10-11 96-97 North Adams State 7-2-	Lehigh	10-2-0	79-80	79-80
Mass-Boston 1-0-0 92-93 92-93 Mass Lowell 1-4-1 10-11 82-83 McMaster 0-1-0 81-82 — Mercyhurst 27-13-5 10-11 10-11 Merrimack 3-3-1 10-11 85-86 Michigan-Dearborn 0-5-0 88-89 — Middlebury 2-5-0 98-99 96-97 MIT 1-0-0 71-72 71-72 Minnesota 1-0-0 07-08 07-08 Minnesota State (Mankato) 3-3-0 09-10 86-87 Monroe CC 1-0-0 69-70 69-70 Nebraska-Omaha 2-1-0 10-11 98-99 New England 3-1-0 03-04 83-84 New Haven 1-5-0 82-83 82-83 New Hampshire 1-0-0 09-10 09-10 Niagara 2-8-4 10-11 96-97 North Adams State 7-2-0 91-92 91-92 Norwich 4-3-0 <td>Manhattanville</td> <td>9-4-2</td> <td>04-05</td> <td>03-04</td>	Manhattanville	9-4-2	04-05	03-04
Mass Lowell 1-4-1 10-11 82-83 McMaster 0-1-0 81-82 — Mercyhurst 27-13-5 10-11 10-11 Merrimack 3-3-1 10-11 85-86 Michigan-Dearborn 0-5-0 88-89 — Middlebury 2-5-0 98-99 96-97 MIT 1-0-0 71-72 71-72 Minnesota 1-0-0 07-08 07-08 Minnesota State (Mankato) 3-3-0 09-10 86-87 Monroe CC 1-0-0 69-70 69-70 Nebraska-Omaha 2-1-0 10-11 98-99 Neumann 8-0-0 04-05 04-05 New England 3-1-0 03-04 83-84 New Hawen 1-5-0 82-83 82-83 New Hampshire 1-0-0 09-10 09-10 Niagara 2-8-4 10-11 96-97 North Adams State 7-2-0 91-92 91-92 Northeastern JV 1-0-0	Mass-Amherst	1-0-0	93-94	93-94
McMaster 0-1-0 81-82 — Mercyhurst 27-13-5 10-11 10-11 Merrimack 3-3-1 10-11 85-86 Michigan-Dearborn 0-5-0 88-89 — Middlebury 2-5-0 98-99 96-97 MIT 1-0-0 71-72 71-72 Minnesota 1-0-0 07-08 07-08 Minnesota State (Mankato) 3-3-0 09-10 86-87 Monroe CC 1-0-0 69-70 69-70 Nebraska-Omaha 2-1-0 10-11 98-99 Neumann 8-0-0 04-05 04-05 New England 3-1-0 03-04 83-84 New Haven 1-5-0 82-83 82-83 New Hampshire 1-0-0 09-10 09-10 Niagara 2-8-4 10-11 96-97 North Adams State 7-2-0 91-92 91-92 Northeastern JV 1-0-0 68-69 68-69 Norwich 4-3-0 <td>Mass-Boston</td> <td>1-0-0</td> <td>92-93</td> <td>92-93</td>	Mass-Boston	1-0-0	92-93	92-93
Mercyhurst 27-13-5 10-11 10-11 Merrimack 3-3-1 10-11 85-86 Michigan-Dearborn 0-5-0 88-89 — Middlebury 2-5-0 98-99 96-97 MIT 1-0-0 71-72 71-72 Minnesota 1-0-0 07-08 07-08 Minnesota State (Mankato) 3-3-0 09-10 86-87 Monroe CC 1-0-0 69-70 69-70 Nebraska-Omaha 2-1-0 10-11 98-99 Neumann 8-0-0 04-05 04-05 New England 3-1-0 03-04 83-84 New Haven 1-5-0 82-83 82-83 New Hampshire 1-0-0 09-10 09-10 Niagara 2-8-4 10-11 96-97 North Adams State 7-2-0 91-92 91-92 Northeastern JV 1-0-0 68-69 68-69 Norwich 4-3-0 99-00 99-00 Notre Dame 2-2	Mass Lowell	1-4-1	10-11	82-83
Merrimack 3-3-1 10-11 85-86 Michigan-Dearborn 0-5-0 88-89 — Middlebury 2-5-0 98-99 96-97 MIT 1-0-0 71-72 71-72 Minnesota 1-0-0 07-08 07-08 Minnesota State (Mankato) 3-3-0 09-10 86-87 Monroe CC 1-0-0 69-70 69-70 Nebraska-Omaha 2-1-0 10-11 98-99 Neumann 8-0-0 04-05 04-05 New England 3-1-0 03-04 83-84 New Haven 1-5-0 82-83 82-83 New Hampshire 1-0-0 09-10 09-10 Niagara 2-8-4 10-11 96-97 North Adams State 7-2-0 91-92 91-92 Northeastern JV 1-0-0 68-69 68-69 Norwich 4-3-0 99-00 99-00 Notre Dame 2-2-0 89-90 89-90 Oneida 1-0-0 <td>McMaster</td> <td>0-1-0</td> <td>81-82</td> <td></td>	McMaster	0-1-0	81-82	
Michigan-Dearborn 0-5-0 88-89 — Middlebury 2-5-0 98-99 96-97 MIT 1-0-0 71-72 71-72 Minnesota 1-0-0 07-08 07-08 Minnesota State (Mankato) 3-3-0 09-10 86-87 Monroe CC 1-0-0 69-70 69-70 Nebraska-Omaha 2-1-0 10-11 98-99 Neumann 8-0-0 04-05 04-05 New England 3-1-0 03-04 83-84 New Haven 1-5-0 82-83 82-83 New Hampshire 1-0-0 09-10 09-10 Niagara 2-8-4 10-11 96-97 North Adams State 7-2-0 91-92 91-92 Northeastern JV 1-0-0 68-69 68-69 Norwich 4-3-0 99-00 99-00 Notre Dame 2-2-0 89-90 89-90 Oneida 1-0-0 63-64 63-64 SUNY Oswego 35-38-4	Mercyhurst	27-13-5	10-11	10-11
Middlebury 2-5-0 98-99 96-97 MIT 1-0-0 71-72 71-72 Minnesota 1-0-0 07-08 07-08 Minnesota State (Mankato) 3-3-0 09-10 86-87 Monroe CC 1-0-0 69-70 69-70 Nebraska-Omaha 2-1-0 10-11 98-99 Neumann 8-0-0 04-05 04-05 New England 3-1-0 03-04 83-84 New Haven 1-5-0 82-83 82-83 New Hampshire 1-0-0 09-10 09-10 Niagara 2-8-4 10-11 96-97 North Adams State 7-2-0 91-92 91-92 Norwich 4-3-0 99-00 99-00 Norwich Dame 2-2-0 89-90 89-90 Oneida 1-0-0 63-64 63-64 SUNY Oswego 35-38-4 05-06 04-05 Ottawa 2-0-0 83-84 83-84 Penn 0-1-0 <t< td=""><td>Merrimack</td><td>3-3-1</td><td>10-11</td><td>85-86</td></t<>	Merrimack	3-3-1	10-11	85-86
MIT 1-0-0 71-72 71-72 Minnesota 1-0-0 07-08 07-08 Minnesota State (Mankato) 3-3-0 09-10 86-87 Monroe CC 1-0-0 69-70 69-70 Nebraska-Omaha 2-1-0 10-11 98-99 Neumann 8-0-0 04-05 04-05 New England 3-1-0 03-04 83-84 New Haven 1-5-0 82-83 82-83 New Hampshire 1-0-0 09-10 09-10 Niagara 2-8-4 10-11 96-97 North Adams State 7-2-0 91-92 91-92 Norwich 4-3-0 99-00 99-00 Norwich 4-3-0 99-00 99-00 Notre Dame 2-2-0 89-90 89-90 Oneida 1-0-0 63-64 63-64 SUNY Oswego 35-38-4 05-06 04-05 Ottawa 2-0-0 83-84 83-84 Penn 0-1-0 64-	Michigan-Dearborn	0-5-0	88-89	
Minnesota 1-0-0 07-08 07-08 Minnesota State (Mankato) 3-3-0 09-10 86-87 Monroe CC 1-0-0 69-70 69-70 Nebraska-Omaha 2-1-0 10-11 98-99 Neumann 8-0-0 04-05 04-05 New England 3-1-0 03-04 83-84 New Haven 1-5-0 82-83 82-83 New Hampshire 1-0-0 09-10 09-10 Niagara 2-8-4 10-11 96-97 North Adams State 7-2-0 91-92 91-92 Norwich 4-3-0 99-00 99-00 Norwich 4-3-0 99-00 99-00 Notre Dame 2-2-0 89-90 89-90 Oneida 1-0-0 63-64 63-64 SUNY Oswego 35-38-4 05-06 04-05 Ottawa 2-0-0 83-84 83-84 Penn 0-1-0 64-65 — SUNY Plattsburgh 13-18-3	Middlebury	2-5-0	98-99	96-97
Minnesota State (Mankato) 3-3-0 09-10 86-87 Monroe CC 1-0-0 69-70 69-70 Nebraska-Omaha 2-1-0 10-11 98-99 Neumann 8-0-0 04-05 04-05 New England 3-1-0 03-04 83-84 New Haven 1-5-0 82-83 82-83 New Hampshire 1-0-0 09-10 09-10 Niagara 2-8-4 10-11 96-97 North Adams State 7-2-0 91-92 91-92 Norwich 4-3-0 99-00 99-00 Norwich 4-3-0 99-00 99-00 Notre Dame 2-2-0 89-90 89-90 Oneida 1-0-0 63-64 63-64 SUNY Oswego 35-38-4 05-06 04-05 Ottawa 2-0-0 83-84 83-84 Penn 0-1-0 64-65 — SUNY Plattsburgh 13-18-3 04-05 02-03 Plymouth State 1-0-0	MIT	1-0-0	71-72	71-72
Monroe CC 1-0-0 69-70 69-70 Nebraska-Omaha 2-1-0 10-11 98-99 Neumann 8-0-0 04-05 04-05 New England 3-1-0 03-04 83-84 New Haven 1-5-0 82-83 82-83 New Hampshire 1-0-0 09-10 09-10 Niagara 2-8-4 10-11 96-97 North Adams State 7-2-0 91-92 91-92 Northeastern JV 1-0-0 68-69 68-69 Norwich 4-3-0 99-00 99-00 Notre Dame 2-2-0 89-90 89-90 Oneida 1-0-0 63-64 63-64 SUNY Oswego 35-38-4 05-06 04-05 Ottawa 2-0-0 83-84 83-84 Penn 0-1-0 64-65 — SUNY Plattsburgh 13-18-3 04-05 02-03 Plymouth State 1-0-0 74-75 74-75 SUNY Potsdam 31-5-1	Minnesota	1-0-0	07-08	07-08
Nebraska-Omaha 2-1-0 10-11 98-99 Neumann 8-0-0 04-05 04-05 New England 3-1-0 03-04 83-84 New Haven 1-5-0 82-83 82-83 New Hampshire 1-0-0 09-10 09-10 Niagara 2-8-4 10-11 96-97 North Adams State 7-2-0 91-92 91-92 Northeastern JV 1-0-0 68-69 68-69 Norwich 4-3-0 99-00 99-00 Notre Dame 2-2-0 89-90 89-90 Oneida 1-0-0 63-64 63-64 SUNY Oswego 35-38-4 05-06 04-05 Ottawa 2-0-0 83-84 83-84 Penn 0-1-0 64-65 — SUNY Plattsburgh 13-18-3 04-05 02-03 Plymouth State 1-0-0 74-75 74-75 SUNY Potsdam 31-5-1 03-04 03-04	Minnesota State (Mankato)	3-3-0	09-10	86-87
Neumann 8-0-0 04-05 04-05 New England 3-1-0 03-04 83-84 New Haven 1-5-0 82-83 82-83 New Hampshire 1-0-0 09-10 09-10 Niagara 2-8-4 10-11 96-97 North Adams State 7-2-0 91-92 91-92 Norwich 4-3-0 99-00 99-00 Notre Dame 2-2-0 89-90 89-90 Oneida 1-0-0 63-64 63-64 SUNY Oswego 35-38-4 05-06 04-05 Ottawa 2-0-0 83-84 83-84 Penn 0-1-0 64-65 — SUNY Plattsburgh 13-18-3 04-05 02-03 Plymouth State 1-0-0 74-75 74-75 SUNY Potsdam 31-5-1 03-04 03-04	Monroe CC	1-0-0	69-70	69-70
New England 3-1-0 03-04 83-84 New Haven 1-5-0 82-83 82-83 New Hampshire 1-0-0 09-10 09-10 Niagara 2-8-4 10-11 96-97 North Adams State 7-2-0 91-92 91-92 Northeastern JV 1-0-0 68-69 68-69 Norwich 4-3-0 99-00 99-00 Notre Dame 2-2-0 89-90 89-90 Oneida 1-0-0 63-64 63-64 SUNY Oswego 35-38-4 05-06 04-05 Ottawa 2-0-0 83-84 83-84 Penn 0-1-0 64-65 — SUNY Plattsburgh 13-18-3 04-05 02-03 Plymouth State 1-0-0 74-75 74-75 SUNY Potsdam 31-5-1 03-04 03-04	Nebraska-Omaha	2-1-0	10-11	98-99
New Haven 1-5-0 82-83 82-83 New Hampshire 1-0-0 09-10 09-10 Niagara 2-8-4 10-11 96-97 North Adams State 7-2-0 91-92 91-92 Northeastern JV 1-0-0 68-69 68-69 Norwich 4-3-0 99-00 99-00 Notre Dame 2-2-0 89-90 89-90 Oneida 1-0-0 63-64 63-64 SUNY Oswego 35-38-4 05-06 04-05 Ottawa 2-0-0 83-84 83-84 Penn 0-1-0 64-65 — SUNY Plattsburgh 13-18-3 04-05 02-03 Plymouth State 1-0-0 74-75 74-75 SUNY Potsdam 31-5-1 03-04 03-04	Neumann	8-0-0	04-05	04-05
New Hampshire 1-0-0 09-10 09-10 Niagara 2-8-4 10-11 96-97 North Adams State 7-2-0 91-92 91-92 Norwheastern JV 1-0-0 68-69 68-69 Norwich 4-3-0 99-00 99-00 Notre Dame 2-2-0 89-90 89-90 Oneida 1-0-0 63-64 63-64 SUNY Oswego 35-38-4 05-06 04-05 Ottawa 2-0-0 83-84 83-84 Penn 0-1-0 64-65 — SUNY Plattsburgh 13-18-3 04-05 02-03 Plymouth State 1-0-0 74-75 74-75 SUNY Potsdam 31-5-1 03-04 03-04	New England	3-1-0	03-04	83-84
Niagara 2-8-4 10-11 96-97 North Adams State 7-2-0 91-92 91-92 Northeastern JV 1-0-0 68-69 68-69 Norwich 4-3-0 99-00 99-00 Notre Dame 2-2-0 89-90 89-90 Oneida 1-0-0 63-64 63-64 SUNY Oswego 35-38-4 05-06 04-05 Ottawa 2-0-0 83-84 83-84 Penn 0-1-0 64-65 — SUNY Plattsburgh 13-18-3 04-05 02-03 Plymouth State 1-0-0 74-75 74-75 SUNY Potsdam 31-5-1 03-04 03-04	New Haven	1-5-0	82-83	82-83
North Adams State 7-2-0 91-92 91-92 Northeastern JV 1-0-0 68-69 68-69 Norwich 4-3-0 99-00 99-00 Notre Dame 2-2-0 89-90 89-90 Oneida 1-0-0 63-64 63-64 SUNY Oswego 35-38-4 05-06 04-05 Ottawa 2-0-0 83-84 83-84 Penn 0-1-0 64-65 — SUNY Plattsburgh 13-18-3 04-05 02-03 Plymouth State 1-0-0 74-75 74-75 SUNY Potsdam 31-5-1 03-04 03-04	New Hampshire	1-0-0	09-10	09-10
Northeastern JV 1-0-0 68-69 68-69 Norwich 4-3-0 99-00 99-00 Notre Dame 2-2-0 89-90 89-90 Oneida 1-0-0 63-64 63-64 SUNY Oswego 35-38-4 05-06 04-05 Ottawa 2-0-0 83-84 83-84 Penn 0-1-0 64-65 — SUNY Plattsburgh 13-18-3 04-05 02-03 Plymouth State 1-0-0 74-75 74-75 SUNY Potsdam 31-5-1 03-04 03-04	Niagara	2-8-4	10-11	96-97
Norwich 4-3-0 99-00 99-00 Notre Dame 2-2-0 89-90 89-90 Oneida 1-0-0 63-64 63-64 SUNY Oswego 35-38-4 05-06 04-05 Ottawa 2-0-0 83-84 83-84 Penn 0-1-0 64-65 — SUNY Plattsburgh 13-18-3 04-05 02-03 Plymouth State 1-0-0 74-75 74-75 SUNY Potsdam 31-5-1 03-04 03-04	North Adams State	7-2-0	91-92	91-92
Notre Dame 2-2-0 89-90 89-90 Oneida 1-0-0 63-64 63-64 SUNY Oswego 35-38-4 05-06 04-05 Ottawa 2-0-0 83-84 83-84 Penn 0-1-0 64-65 — SUNY Plattsburgh 13-18-3 04-05 02-03 Plymouth State 1-0-0 74-75 74-75 SUNY Potsdam 31-5-1 03-04 03-04	Northeastern JV	1-0-0	68-69	68-69
Oneida 1-0-0 63-64 63-64 SUNY Oswego 35-38-4 05-06 04-05 Ottawa 2-0-0 83-84 83-84 Penn 0-1-0 64-65 — SUNY Plattsburgh 13-18-3 04-05 02-03 Plymouth State 1-0-0 74-75 74-75 SUNY Potsdam 31-5-1 03-04 03-04	Norwich	4-3-0	99-00	99-00
SUNY Oswego 35-38-4 05-06 04-05 Ottawa 2-0-0 83-84 83-84 Penn 0-1-0 64-65 — SUNY Plattsburgh 13-18-3 04-05 02-03 Plymouth State 1-0-0 74-75 74-75 SUNY Potsdam 31-5-1 03-04 03-04	Notre Dame	2-2-0	89-90	89-90
Ottawa 2-0-0 83-84 83-84 Penn 0-1-0 64-65 — SUNY Plattsburgh 13-18-3 04-05 02-03 Plymouth State 1-0-0 74-75 74-75 SUNY Potsdam 31-5-1 03-04 03-04	Oneida	1-0-0	63-64	63-64
Penn 0-1-0 64-65 — SUNY Plattsburgh 13-18-3 04-05 02-03 Plymouth State 1-0-0 74-75 74-75 SUNY Potsdam 31-5-1 03-04 03-04	SUNY Oswego	35-38-4	05-06	04-05
SUNY Plattsburgh 13-18-3 04-05 02-03 Plymouth State 1-0-0 74-75 74-75 SUNY Potsdam 31-5-1 03-04 03-04	Ottawa	2-0-0	83-84	83-84
Plymouth State 1-0-0 74-75 74-75 SUNY Potsdam 31-5-1 03-04 03-04	Penn	0-1-0	64-65	
SUNY Potsdam 31-5-1 03-04 03-04	SUNY Plattsburgh	13-18-3	04-05	02-03
***************************************	Plymouth State	1-0-0	74-75	74-75
Queens College 1-0-0 79-80 79-80	SUNY Potsdam	31-5-1	03-04	03-04
	Queens College	1-0-0	79-80	79-80
Quinnipiac 1-3-0 06-07 06-07	Quinnipiac	1-3-0	06-07	06-07
Ramapo 3-0-1 79-80 79-80	Ramapo	3-0-1	79-80	79-80
Rensselaer (RPI) 1-4-0 10-11 86-87	Rensselaer (RPI)	1-4-0	10-11	86-87
Robert Morris 2-2-1 10-11 10-11	Robert Morris	2-2-1	10-11	10-11
Rochester 8-0-0 65-66 65-66	Rochester	8-0-0	65-66	65-66
Royal Military Academy 1-0-0 79-80 79-80	Royal Military Academy	1-0-0	79-80	79-80
Rutgers 2-0-0 73-74 73-74	Rutgers	2-0-0	73-74	73-74
Ryerson 2-0-0 93-94 93-94	Ryerson	2-0-0	93-94	93-94
Sacred Heart 10-4-2 10-11 10-11	Sacred Heart	10-4-2	10-11	10-11
St. Anselm 1-0-0 87-88 87-88	St. Anselm	1-0-0	87-88	87-88

Opponent	W-L-T	Last Met	Last Won	
St. Bonaventure	10-0-0	92-93	92-93	
St. Clair	3-0-0	06-07	06-07	
St. John Fisher	27-2-0	78-79	78-79	
St. Lawrence	1-7-0	09-10	05-06	
St. Michael's	1-0-0	03-04	03-04	
St. Norbert	3-2-1	04-05	04-05	
St. Thomas	2-0-0	84-85	84-85	
Salem State	2-0-1	94-95	92-93	
Scranton	3-0-0	93-94	93-94	
Seneca	3-3-0	99-00	99-00	
Sheridan	1-0-0	80-81	80-81	
Skidmore	1-1-0	95-96	95-96	
Southern Maine	1-0-0	94-95	94-95	
Syracuse	16-1-0	72-73	72-73	
St. Cloud St.	0-1-0	10-11		
Toronto	0-1-0	90-91		
Trinity	1-1-0	99-00	99-00	
Union	12-5-3	10-11	90-91	
U.S. National U18	5-9-1	08-09	05-06	
Utica	22-2-0	04-05	04-05	
Villanova	1-0-0	96-97	96-97	
Waterloo	1-1-0	05-06	05-06	
Wayne State	1-0-0	99-00	99-00	
Wentworth	1-1-1	04-05	04-05	
Wesleyan	1-0-0	94-95	94-95	
Western Michigan	2-0-0	08-09	08-09	
Westfield State	1-0-0	81-82	81-82	
Wilfrid Laurier	2-3-0	01-02	01-02	
Williams	9-0-0	03-04	03-04	
Wisconsin	0-1-0	09-10		
Wisconsin-Eau Claire	4-0-0	02-03	02-03	
Wisconsin-River Falls	2-0-0	00-01	00-01	
Wisconsin-Stevens Point	0-4-1	92-93		
Worcester	0-2-0	75-76		
York (Ont.)	3-0-0	09-10	09-10	
Bold indicates 2011-12 opponents				

Year	Goals	Assists	Points	Penalty Min.	PP Goals	SH Goals
1967-68	Bill Henry (21)	Dennis Lepley (30)	Dennis Lepley (47)	N/A	N/A	N/A
1968-69	Dennis Lepley (29)	Ken Vokac (24)	Dennis Lepley (48)	N/A	N/A	N/A
1969-70	Mike Skivington (14)	Mike Skivington (19) Maynard Howe (19)	Mike Skivington (33)	N/A	N/A	N/A
1970-71	Bill Lukaszonas (21)	Mike Skivington (25)	Bill Lukaszonas (40) Mike Skivington (40)	N/A	N/A	N/A
1971-72	Bill Lukaszonas (19) Norm Reid (19)	Dave Johnson (24)	Bill Lukaszonas (40)	Craig Winchester (57)	N/A	N/A
1972-73	Norm Reid (18)	Norm Reid (24)	Norm Reid (42)	N/A	N/A	N/A
1973-74	Len Williams (37)	Deane Sigler (19)	Len Williams (52)	N/A	N/A	N/A
1974-75	Doug Heffer (27)	Al Vyverberg (35)	Al Vyverberg (45)	N/A	N/A	N/A
1975-76	Al Vyverburg (21)	Jay Hill (23) Al Vyverberg (23)	Al Vyverberg (44)	N/A	N/A	N/A
1976-77	Rich Nesbit (9) Glenn Collins (9)	Tom Birch (19)	Tom Birch (26)	Jeff Knisley (54)	N/A	N/A
1977-78	Bob Hilton (14)	Tom Birch (18)	Bob Hilton (29)	Jeff Knisley (55)	N/A	N/A
1978-79	Ron Kerr (28)	Rick Kozlowski (38)	Rick Kozlowski (55)	Ed McDonald (48)	N/A	N/A
1979-80	Scott Faber (20)	Rick Kozlowski (27)	Rick Kozlowski (44) Tom Birch (44)	Brett Miller (72)	N/A	N/A
1980-81	Todd Healy (18)	T.J. Perras (23)	Ron Howarth (38)	Mike Kelly (54)	N/A	N/A
1981-82	Chris Johnstone (32)	Chris Johnstone (35)	Chris Johnstone (67)	Doug Tracy (59)	N/A	N/A
1982-83	Chris Johnstone (29)	Chris Johnstone (32)	Chris Johnstone (61)	John Hawkins (57)	Chris Johnstone (15)	Chuck Samar (2)
1983-84	Chris Johnstone (30)	B.J. Hull (44)	Chris Johnstone (66)	John Hawkins (57)	Bobby Trowell (11) Chris Johnstone (11)	Five tied with (1)
1984-85	Larry Shompe (32)	Blaise MacDonald (35)	Chris Johnstone (57)	John Hawkins (98)	Bobby Trowell (10)	Larry Shompe (5)
1985-86	Scott Brown (32)	Scott Brown (42)	Scott Brown (74)	M. Montambault (76)	Scott Brown (16)	Jim Regan (2)
1986-87	Scott Brown (20)	Ritchie Herbert (23)	Ritchie Herbert (39)	Tom Herstad (69)	Scott Brown (11)	Scott Brown (2)
1987-88	Chris Palmer (27)	Scott Brown (30)	Scott Brown (51)	Paul DePasquale (66)	Chris Palmer (11)	Steve Mirabile (2)
1988-89	Chris Palmer (36)	Scott Brown (34)	Chris Palmer (66)	Paul DePasquale (90)	Chris Palmer (15)	Scott Brown (5)
1989-90	Chris Palmer (26)	Chris Palmer (41)	Chris Palmer (67)	Pat Coyle (98)	Chris Palmer (7)	Chris Palmer (5)
1990-91	Scott Martin (20)	Bill Gall (31)	Bill Gall (45)	Bill Gall (80)	Ken Moran (6) Steve Mirabile (6)	Scott MacNair (3)
1991-92	Scott MacNair (24)	Tom Masaschi (36)	Tom Masaschi (59)	Mike Heaney (120)	Tom Masaschi (8)	Jay Murphy (4)
1992-93	Jay Murphy (22)	Scott MacNair (25)	Scott MacNair (45)	John Pallante (80) Kyle O' Brien (80)	Scott MacNair (10)	Jay Murphy (3)
1993-94	Jay Murphy (27)	Chris Maybury (40)	Jay Murphy (61)	Todd Dougherty (103)	Jay Murphy (11)	Four tied with (1)
1994-95	Chris Maybury (30)	Chris Maybury (35)	Chris Maybury (65)	Angelo Papalia (135)	Chris Maybury (14)	Chris Maybury (3)
1995-96	Chris Maybury (25) Steve Toll (25)	Chris Maybury (39)	Chris Maybury (64)	Adam French (86)	Chris Maybury (8)	Randy Cheynowski (2) Steve Toll (2)
1996-97	Steve Toll (39)	Steve Toll (45)	Steve Toll (84)	D.J. Robinson (69)	Erik Noack (11)	Steve Toll (4)
1997-98	Peter Bournazakis (24)	Luke Murphy (46)	Peter Bournazakis (61)	Jerry Galway (56)	Peter Bournazakis (8)	Patrick Staerker (3)
1998-99	Matt Garver (30)	Luke Murphy (36)	Patrick Staerker (57)	Jonathan Day (68)	Matt Garver (8) Peter Bournazakis (8)	Matt Garver (3)
1999-00	Peter Bournazakis (28)	Patrick Staerker (57)	Patrick Staerker (55)	Michael Gargiles (83)	Peter Bournazakis (13)	Scott Jones (3)
2000-01	Peter Bournazakis (32)	Mike Bournazakis (51)	Mike Bournazakis (71)	Peter Bournazakis (51) Jared Conlon (51)	Peter Bournazakis (17)	Josh Faulkner (2)
2001-02	Mike Tarantino (22)	Mike Bournazakis (51)	Mike Bournazakis (58)	Mike Walling (61)	Mike Tarantino (9)	Lanner Fayad (2)
2002-03	Sam Hill (25)	Mike Bournazakis (30)	Mike Bournazakis (46)	Ryan Francke (75)	Mike Bournazakis (11)	David Bagley (4)
2003-04	Mike Tarantino (16)	Mike Tarantino (25)	Mike Tarantino (41)	Ryan Francke (88)	Mike Tarantino (6) Ryan Fairbarn (6)	Mike Tarantino (1)
2004-05	Michael Tucciarone (12)	Jason Chafe (25)	Jason Chafe (31)	J.R. Holmes (76)	Matt Smith (8)	Simon Lambert (2)
2005-06	Simon Lambert (17)	Simon Lambert (22)	Simon Lambert (39)	Darrell Draper (72)	Simon Lambert (6)	Rob Tarantino (2)
2006-07	Simon Lambert (17) Matt Smith (17)	Steve Pinizzotto (31)	Steve Pinizzotto (44)	Steve Pinizzotto (76)	Matt Smith (11)	Simon Lambert (3)
2007-08	Matt Smith (27)	Dan Ringwald (31)	Simon Lambert (51)	Tyler Mazzei (56)	Matt Smith (17)	Brennan Sarazin (2)
2008-09	Brennan Sarazin (19)	Dan Ringwald (31)	Brennan Sarazin (42)	Taylor McReynolds (61)	Tyler Brenner (9)	Brent Alexin (3)
2009-10	Cameron Burt (16)	Andrew Favot (33)	Cameron Burt (47)	Alan Mazur (67)	Cameron Burt (9)	Mark Cornacchia (3)
2010-11	Tyler Brenner (26)	Andrew Favot (30)	Andrew Favot (43)	Taylor McReynolds (138)	Tyler Brenner (11)	Scott Knowles (3)

All-ECAC/Atlantic Hockey

All-Americans

Year	Name	Position	Team
1978-79	Ron Kerr	forward	ROY
1976-79	Chris Johnstone	forward	ROY
1901-02	Jim Larouche	defense	first
	Dave Burkholder	goalie	first
	Chris Johnstone	forward	second
1982-83	B.J. Hull	defense	ROY
1302 03	Chris Johnstone	forward	first
	Dave Burkholder	goalie	first
1983-84	Ritchie Herbert	forward	ROY
	Chris Johnstone	forward	first
	B.J. Hull	defense	first
	Dave Burkholder	goalie	first
1984-85	Chris Johnstone	forward	first
	Blaise MacDonald	defense	first
1985-86	John Hawkins	defense	POY
	Scott Brown	forward	ROY
	John Hawkins	defense	first
	Ritchie Herbert	forward	first
1986-87	Ritchie Herbert	forward	first
1987-88	Fred Abraham	goalie	ROY
	Scott Brown	forward	first
	Tim Cordick	defense	second
1988-89	Scott Brown	forward	first
	Fred Abraham	goalie	second
	Tim Cordick	defense	second
1989-90	Chris Palmer	forward	first
	Tim Cordick	defense	first
1990-91	Bill Gall	defense	first
	Steve Mirabile	forward	second
1991-92	Tom Masaschi	forward	second
1992-93	Scott MacNair	forward	POY
	Mike Heaney	defense	HM
	Derrick Barnett	goalie	HM
1993-94	Jay Murphy	forward	POY
1004.05	Kyle O'Brien	defense	first
1994-95	Steve Toll	forward	ROY
1995-96	Randy Cheynowski	forward	first
	Chris Maybury Adam French	forward defense	first first
	Jamie Morris	goalie	first
	Jamie Morris	goalie	ROY
1996-97	Steve Toll	forward	first
1850-81	Kelly Morel	defense	first
	Jamie Morris	goalie	first
	Samo MO/110	gouilo	mot

Year	Name	Position	Team
1997-98	Peter Bournazakis	forward	first
	Peter Bournazakis	forward	ROY
	Pat Staerker	forward	first
	Jamie Morris	goalie	first
1998-99	Jerry Galway	defense	first
	Pat Stearker	forward	POY
	Luke Murphy	forward	first
1999-00	Pat Staerker	forward	POY
	Mike Bournazakis	forward	ROY
	Wayne Wilson	coach	COY
2000-01	Mike Bournazakis	forward	first
	Pete Bournazakis	forward	first
	Derek Hahn	forward	first
	Jerry Galway	defense	first
	Tyler Euverman	goalie	first
	Ryan Fairbarn	defense	second
	Mike Tarantino	forward	ART
	Ryan Fairbarn	defense	ART
	Matt Moore	defense	ART
	Rob Boope	goalie	ART
	Mike Tarantino	forward	ROY
	Tyler Euverman	goalie	GOY
	Wayne Wilson	coach	COY
2001-02	Mike Bournazakis	forward	first
	Jerry Galway	defense	first
	Mike Tarantino	forward	second
	Ryan Fairbarn	defense	second
	Tyler Euverman	goalie	second
	Roberto Orofiamma	forward	ART
	Jerry Galway	defense	POY
	Wayne Wilson	coach	COY
2002-03	Mike Bournazakis	forward	first
	Ryan Francke	defense	first
	Mike Tarantino	forward	second
	Ryan Fairbarn	defense	second
	Tyler Euverman	goalie	second
	Darren Doherty	forward	ART
2003-04	Ryan Francke	defense	first
	Mike Tarantino	forward	first
	Darren Doherty	forward	second
	George Eliopolous	goalie	second
	Ryan Fairbarn	defense	second
	Michael Tucciarone	forward	HM
	Tristan Fairbarn	forward	ART
	Brad Harris	forward	ART
	Tristan Fairbarn	forward	co-ROY

Year	Name	Position	Team
2004-05	Marc Hyman	defense	first
	Jason Chafe	forward	secono
	Simon Lambert	forward	ART
	: Hockey Association		
2006-07	Alan Mazur	defense	ROY
	Louis Menard	goalie	GOY
	Simon Lambert	forward	second
	Brent Patry	defense	second
	Alan Mazur	defense	third
	Louis Menard	goalie	third
	Anton Kharin	forward	ART
	Alan Mazur	defense	ART
	Louis Menard	goalie	ART
2007-08	Simon Lambert	forward	LS
	Simon Lambert	forward	first
	Dan Ringwald	defense	first
	Bobby Raymond	defense	third
2008-09	Brennan Sarazin	forward	first
	Dan Ringwald	defense	first
	Bobby Raymond	defense	second
	Alan Mazur	defense	third
	Tyler Brenner	forward	ART
2009-10	Dan Ringwald	defense	first
	Jared DeMichiel	goalie	GOY
	Andrew Favot	forward	second
	Cameron Burt	forward	third
	Chris Tanev	defense	ART
	Dan Ringwald	defense	DOY
	Chris Tanev	defense	ROY
	Jared DeMichiel	goalie	first
	Chris Tanev	defense	third
2010-11	Shane Madolora	goalie	GOY
	Shane Madolora	goalie	first
	Tyler Brenner	forward	secon
	Chris Saracino	defense	secon
	Andrew Favot	forward	third

ROY = Rookie of the Year POY = Player of the Year GOY = Goaltender of the Year DOY = Defenseman of the Year LS = Leading Scorer Trophy HM = Honorable Mention



Dave Burkholder 1983-84, Goalie, First Team



Chris Johnstone 1983-84, Forward, First Team 1984-85, Forward, Second Team Second Team



B.J. Hull 1983-84, Defense,



Blaise MacDonald 1984-85, Defense, First Team



John Hawkins 1985-86, Defense, Second Team



Scott Brown 1988-89, Forward, First Team



Tim Cordick 1988-89, Defense, Second Team



Chris Palmer 1989-90, Forward, Second Team



Bill Gall 1990-91, Defense, First Team



Jay Murphy Chris Maybury 1993-94, Forward, 1994-95, Forward, Second Team First Team 1995-96, Forward, First Team



Adam French 1995-96, Defense, Second Team



Steve Toll 1996-97, Forward, First Team



Jamie Morris 1996-97, Goalie, Second Team



Bryan Cossette 1996-97, Defense, Second Team



Pat Staerker 1997-98, Forward, Second Team 1998-99, Forward, First Team 1999-00, Forward, Second Team 2001-02, Defense, First Team



Jerry Galway 1998-99, Defense, First Team 2000-01, Defense, First Team



Pete Bournazakis 2000-01, Forward, First Team



Tyler Euverman 2000-01, Goalie, First Team



Derek Hahn 2000-01, Center, First Team



Mike Bournazakis



Mike Tarantino 2003-04, Forward, Second Team



Dan Ringwald 2009-10, Defense, Second Team **USCHO**



Shane Madolora 2010-11, Goalie, Second Team Inside College Hockey

Tigers Ranked in Division I

Year	Div.	Round	Results
1982-83		first	*RIT 6, Mankato State 1
	П		*Mankato State 6, RIT 3
	II	semis	RIT 4, Lowell 1
		finals	RIT 4, Bemidji State 2
1983-84	983-84 III	first	*RIT 13, Oswego 2
			*RIT 10, Oswego 1
		semis	Union 5, RIT 4 (4 OTs)
		cons.	RIT 10, Augsburg 1
1984-85		first	*RIT 5, St. Thomas 4
	III		*RIT 5, St. Thomas 2
	1111	semis	RIT 3, Union 2
		finals	RIT 5, Bemidji State 1
1985-86		first	+RIT 4, Union 1
	III		+RIT 8, Union 7
	""	semis	Bemidji State 4, RIT 3 (OUT)
		cons.	RIT 6, Mankato State 0
1986-87	Ш	N/A	Did not compete
1987-88	Ш	N/A	Did not compete

^{*}Two-game, total goal series

[^]Unable to compete due to move to Division I probationary period Results in bold indicate championships.

Year	Div.	Round	Results
1988-89		first	+Oswego 7, RIT 5
			+RIT 5, Oswego 2
			+#RIT 4, Oswego 1
	Ш	semis	+RIT 6, Babson 2
			+RIT 7, Babson 5
		finals	+RIT 3, WiscStevens Pt. 3
			+WiscStevens Pt. 3, RIT 2
1989-90	III	N/A	Did not compete
1990-91	Ш	N/A	Did not compete
1991-92	Ш	N/A	Did not compete
1992-93	Ш	N/A	Did not compete
1993-94	III	first	+RIT 3, Fredonia 3
	III		+Fredonia 7, RIT 0
1994-95	Ш	N/A	Did not compete
1995-96		first	+RIT 6, Potsdam 3
	III		+RIT 5, Potsdam 3
	1111	semis	RIT 2,WiscRiver Falls 1
		finals	Middlebury 3, RIT 2
1996-97	III	first	Middlebury 6, RIT 4
	III		Middlebury 6, RIT 3
1997-98		first	+Plattsburgh 6, RIT 3
	Ш		+RIT 3, Plattsburgh 2
			+#Plattsburgh 2, RIT 0

Year	Div.	Round	Results
1998-99		fourth	RIT 7, Amherst 2
			RIT 6, Amherst 2
	III	semis	RIT 3, Middlebury 9
		cons.	RIT 2, Norwich 9
1999-00	III	first	Norwich 4, RIT 1
	III		Norwich 5, RIT 1
2000-01		first	RIT 8, Lebanon Valley 1
	III		RIT 10, Lebanon Valley 2
	III	semis	RIT 5, Wis. River Falls 2
		finals	Plattsburgh 6, RIT 2
2001-02		first	+ RIT 4, Plattsburgh 4 (ot)
	Ш		+RIT 2, Plattsburgh 2 (OT)
			+# Plattsburgh 1, RIT 0
2002-03	III	N/A	Did not compete
2003-04	III	N/A	Did not compete
2004-05	III	N/A	Did not compete
2005-06^	- 1	N/A	Did not compete
2006-07^	- 1	N/A	Did not compete
2007-08	- 1	N/A	Did not compete
2008-09	1	N/A	Did not compete
2009-10		first	RIT 2, Denver 1
	- 1	second	RIT 6, New Hampshire 2
		semis	Wisconsin 8, RIT 1

1975-76	Worcester State 11, RIT 0
1978-79	Trinity 9, RIT 6
1979-80	*RIT 8, Amherst 4
	*Bentley 7, RIT 6 (OT)
1980-81	first year in ECAC Division II,
	ineligible for playoffs
1981-82	RIT 5, Norwich 4
	North Adams State 5, RIT 3
1982-83	Middlebury 5, RIT 3
1983-84	RIT 7, Hamilton 0 - Quarterfinal
	RIT 6, Plattsburgh 2 - Semifinal
	RIT 3, Union 1 - Championship
1984-85	RIT 10, Oswego 1
	Union 7, RIT 3
1985-86	RIT 8, Union 6 - Semifinal
	RIT 9, Plattsburgh 5 - Championship
1986-87	Canisius 2, RIT 0
1987-88	RIT 5, Union 4 (2 OT)
	Elmira 8, RIT 4
1988-89	RIT 9, Cortland 3 - Quarterfinal
	RIT 9, Elmira 5 - Semifinal
	RIT 5, Union 3 - Championship
1989-90	Oswego 7, RIT 5

RIT 6, Union 3
Mercyhurst 4, RIT 1
Elmira 7, RIT 2
Did not compete
RIT 4, Canisius 3 - Semifinal
RIT 5, Elmira 2 - Championship
RIT 5, Canisius 4 (2 OT) - Semifinal
Mercyhurst 9, RIT 2 - Championship
RIT 10, Elmira 6 - Semifinal
RIT 3, Canisius 2 (OT) - Championship
RIT 3, Canisius 2 (OT) - Semifinal
Elmira 5, RIT 4 (OT) - Championship
RIT 3, Mercyhurst 0 - Semifinal
Niagara 5, RIT 2 - Championship
RIT 10, Hobart 3 - Semifinal
RIT 6, Mercyhurst 1 - Championship
RIT 6, Hobart 4 - Semifinal
RIT 3, Elmira 2 - Championship
RIT 9, Hobart 1 - Semifinal
RIT 8, Manhattanville 2 - Championship
RIT 10, Hobart 1 - Semifinal
RIT 2, Elmira 1 - Championship
RIT 6, Hobart 2 - Semifinal
Elmira 4, RIT 3 - Championship

	RIT 4, Connecticut 2 - Semifinal Air Force 1, RIT 0 - Championship
	RIT 5, American Int'l 1 - Quarterfinal Game 2
*2010-11	RIT 5, American Int'l 0 - Quarterfinal Game 1
	RIT 6, Sacred Heart 1 - Championship
	RIT 4, Canisius 0 - Semifinal
	RIT 4, Connecticut 1 - Quarterfinal Game 2
*2009-10	RIT 4, Connecticut 3 (OT) - Quarterfinal Game 1
	Mercyhurst 5, RIT 4 - Semifinal
	RIT 9, Holy Cross 5 - Quarterfinal Game 3
	RIT 6, Holy Cross 4 - Quarterfinal Game 2
*2008-09	Holy Cross 5, RIT 3 - Quarterfinal Game 1
	Air Force 5, RIT 0 - Semifinal
	RIT 5, Holy Cross 4 (OT) - Quarterfinal Game 2
*2007-08	RIT 5, Holy Cross 4 (OT) - Quarterfinal Game 1
2006-07	^ Second year in Division I
2005-06	^ First year in Division I
2004-05	Manhattanville 6, RIT 2 - Semifinal
	Hobart 3, RIT 1 - Championship
2003-04	RIT 4, Manhattanville 2 - Semifinal

^{1975-2005 -} ECAC Tournament

Games Played Against Ranked Opponents at the Division I Level

2005-06				11/9	Air Force	L, 1-2 (OT)	RV/RV	10/23	Air Force	L, 4-5	-/RV
Date	Opponent	Score	Rank*	11/10	Air Force	W, 4-3	RV/RV	10/24	Air Force	L, 2-3 (OT)	-/RV
10/28	St. Lawrence	W, 3-2	18/RV	11/23	Army	T, 2-2	RV/RV	2/5	Sacred Heart	W, 5-2	RV/-
10/29	St. Lawrence	L, 3-6	18/RV	11/24	Army	T, 1-1	RV/RV	2/6	Sacred Heart	L, 4-5	RV/-
12/2	Union	L, 2-3	RV/-	12/29	Minnesota	W, 4-3	12/12	3/26	Denver	W, 2-1	2/3
12/3	Union	L, 0-2	RV/-	12/30	Boston College	L, 0-6	14/14	3/27	New Hampshire	W, 6-2	12/12
1/6	Clarkson	L, 2-5	18/RV	1/11	Air Force	L, 2-5	RV/RV	4/8	Wisconsin	L, 1-8	5/2
1/7	Cornell	L, 1-3	8/8	1/12	Air Force	W, 4-3 (OT)	RV/RV				
1/10	Alab-Hunstville	L, 3-4	RV/-	2/16	Niagara	T, 3-3 (OT)	RV/RV	2010-11			
1/11	Alab-Hunstville	L, 3-4	RV/-	3/15	Air Force	L, 0-5	RV/-	Date	Opponent	Score	Rank
								10/8	St, Cloud State	L, 1-3	4/6
2006-07				2008-09				10/9	Nebraska-Omaha	L, 3-5	RV/RV
Date	Opponent	Score	Rank	Date	Opponent	Score	Rank	10/22	Rensselaer	L, 1-4	RV/RV
10/7	Clarkson	L, 2-4	RV/RV	10/9	Bowling Green	L, 2-4	RV/-	10/23	Union	L, 2-7	18/RV
10/14	Union	T, 2-2 (OT)	RV/-	10/17	Clarkson	L, 4-6	14/14	10/29	Robert Morris	W, 3-2 (OT)	RV/RV
10/28	Cornell	L, 3-5	13/15	11/29	UMass Lowell	L, 3-6	RV/-	10/30	Cornell	W, 5-3	14/15
1/4	Quinnipiac	W, 3-2	16/-	12/5	Air Force	L, 0-2	10/10	12/30	Robert Morris	W, 4-3	RV/RV
1/6	Niagara	L, 3-5	19/-	12/6	Air Force	W, 3-2 (OT)	10/10	1/1	Merrimack	L, 3-5	17/RV
1/12	C 1 II	TAT 4 O	RV/RV	2/27	Air Force	W, 6-4	RV/RV	2/19	Robert Morris	L, 3-5	RV/-
-,	Sacred Heart	W, 4-0	KV/KV	4/4/	All Polce	11, 0 1	1(1/1(1	2/17	1000cit ivioiiis	ш, э э	111
1/13	Sacred Heart Sacred Heart	W, 6-3	RV/RV RV/RV	2/28	Air Force	L, 1-3	RV/RV	3/19	Air Force	L, 0-1	RV/-
								3/19			

Weeks RIT Has Been Nationally Ranked at the Division I Level

2005-06 - no	ne	1/14	RV/RV	3/16	RV/-	2010-11	
		1/21	RV/RV	2009-10		Week of	Rank
2006-07		1/28	RV/RV	Week of	Rank	9/27	-/RV
Week of	Rank	2/4	RV/RV	10/5	RV/-	10/4	18/-
10/23	RV/-	2/11	RV/-	10/13	RV/-	10/11	RV/-
10/30	RV/-	2/18	RV/-	11/16	RV/RV	10/18	RV/RV
12/18	RV/RV	2/25	RV/RV	11/23	RV/RV	11/1	RV/-
		3/3	RV/RV	11/30	RV/RV	1/10	RV/-
1/2	RV/-	3/10	RV/-	12/7	RV/RV	1/17	RV/-
1/8	RV/-			12/14	RV/RV	1/24	RV/-
1/15	RV/RV	2008-09		12/21	-/RV	1/31	RV/-
1/22	RV/-	Week of	Rank	1/11	RV/RV	2/7	RV/RV
1/29	RV/-	10/6	RV/-	1/18	RV/-	2/14	RV/RV
2/5	RV/-	10/14	RV/-	1/25	RV/RV	2/21	RV/RV
2/12	RV/-	11/3	RV/-	2/1	RV/RV	2/28	RV/RV
2/19	RV/-	1/12	RV/RV	2/8	RV/RV	3/7	RV/RV
		1/19	RV/-	2/15	RV/RV	3/14	RV/RV
2007-08		1/26	RV/-	2/22	RV/RV	3/21	RV/-
Week of	Rank	2/2	RV/-	3/1	RV/RV	3/28	-/RV
10/15	RV/-	2/9	RV/-	3/8	RV/RV	4/11	RV/-
10/22	RV/-	2/16	RV/RV	3/15	RV/RV		
10/29	RV/-	2/23	RV/RV	3/22	20/RV	RV - Receivir	ng Votes
12/31	RV/-	3/2	RV/RV	3/29	-/9		-
1/7	RV/-	3/9	RV/RV	4/12	-/10		

⁺Two-game series

[#]Mini-game

^{* 2007-}present - Atlantic Hockey Association Tournament

[^] Unable to compete due to move to Division I probationary period Results in bold indicate championships.

All-Time Lettermen

All-Time Lettermen

▶ A	
Abraham, Fred (31)	1987-91
Adams, Bill (6, 10) 1977	7-78, 79-80
Anderson, Syd (18)	1969-70
Andreala, Steve (8)	1969-70
Alexin, Brent (14)	2006-10
Alm, Andy (24)	1980-81
Armes, Brian (12, 9)	1998-02
Auer, Jeff (1)	1972-75
Augustyn, Dan (25)	1991-94
▶ B	
Bagley, David (24)	2001-03
Baker, James (14)	1969-71
Barnett, Derrick (30)	1991-94
Barrett, Jon (7)	1976-77
Bauer, Greg (13)	1978-79
Bauman, Mike (26)	1985-86
Beard, Andy (8)	1991-92
Bebak, Ray (22)	1980-81
Beggs, Mark (25)	1987-88
Begoon, Jeff (14)	1973-76
Beldon, Mike (7)	1978-82
Belanger, Norm (27)	1982-85
Beliveau, Ryan (55)	1998-99
Bifulco, Tony (2)	2002-06
Birch, Tom (9)	1976-80
Bjorness, Bill (12)	1982-84
Blaise, Jim (10)	1971-72
Blanding, Lee (12)	1986-87
Blanken, Chuck (12)	1977-79
Blevins, Wes (4)	1996-00
Blicker, Skip (13) Bliss, Bill (*)	1976-78
Bohane, Matt (23)	1961-62 1982-83
Bohnke, Kevin (2)	1970-72
Boller, Pat (23)	1992-93
Boonazian, Frank (6)	1964-67
Boope, Rob (40)	2000-01
Borggaard, Andrew (15)	1992-93
Bourbonnais, John (25, 10)	1984-86
Bournazakis, Mike (20)	1999-03
Bournazakis, Pete (42, 8)	1997-01
Boyd, Dan (25)	1988-90
Brady, Jim (8)	1965-68
Breau, Don (20)	1980-81
Brenner, Tyler (16)	2008-09
Brouwer, Rich	1981-84
Brown, Scott (14, 11, 14)	1985-89
	1-83, 84-85
Buckley, Bob (2)	1972-73
Bull, Clifford (*)	1965-66
Burgholzer, Mark (24, 7)	1981-83
Burkhard, Bob (3)	1967-71
Burkholder, Dave (30, 1)	1980-84
Burns, Mike (6)	1971-75
Burns, Stephen (24)	2004-08
Burns, William (15)	1968-69
Burt, Cameron (18)	2008-11
Butler, Tim (9)	1961-64
Cabill Buss (7)	1000.01
Cahill, Russ (7)	1989-91
Cain, Harvey (14)	1961-62 1974-77

1974-77

1991-92

1981-84

1982-84

Cameron, Tom (15)

Carmody, Sean (17)

Carroll, Geoff (24)

Carroll, Ed (3)

Farrer, Steve (14)

Faulkner, Josh (23, 10)

Fayad, Lanner (7, 19) 1998-99, 00-03

Favot, Andrew (28)

Cassells, Kevin (26)	1987-89
Castro, Mel (1)	1968-70
Chafe, Jason (8, 10)	2001-05
Chestlock, Joe (*)	1962-63
Cheynowski, Randy (7)	1993-96
Clark, Donald (2, 16)	1967-70
Clark, Riley (4)	2008-09
Clarke, Steve (10)	1970-71
Cluett, Tim (6)	1988-92
Clymer, John (11)	1966-67
Colavecchia, Mike (4)	2010-11
Collins, Bob (30)	1974-75
Collins, Glenn (18)	1976-77
Comi, Chris (3)	1991-92
Conlon, Jared (14)	1999-03
Connolly, Tim (14, 17)	1975-79
Constantine, Peter (44)	1997-99
Coon, Steve (2)	2006-08
Cordick, Tim (5)	1986-90
Cornacchia, Mark (7, 10)	2008-11
Cossette, Bryan (22, 27)	1993-97
Costea, Mark (15)	1993-95
Cotie, Jim (22)	1985-89
Coughlin, Dale (28)	1999-00
Cowan, John (30)	1979-80
Coyle, Pat (2)	1988-91
Crowell, Matt (9)	2006-09
D	
Day, Jonathan (24)	1997-01
DeMichiel, Jared (33)	2006-10
DePasquale, Paul (27, 7)	1985-89
DeRuby, Mike (15)	1977-78
Dera, Keith (27,30)	1976-79
Descoteaux, Nolan (2)	2010-11
Desso, Chris (33,35)	1992-95
Deweese, Brad (35)	1992-93
DiLungo, Pat (14)	1978-79
Doherty, Darren (6)	2002-06
Dominach, Terry (30)	1983-84
Dougherty, Mark (1)	1967-70
Dougherty, Todd (27)	1992-94
Doverspike, Chester (*) Doyle, Mark (28, 9)	1962-63 1985-87
Doyle, Mike (4)	1984-85
Draper, Darrell (25)	2004-08
Driscoll, Adam (2, 40)	1996-00
Duff, Ian (4,6)	1962-64
Dwyer, Mike (*)	1987-88
Dwyci, Mike ()	1707-00
E	1060.70
Eaton, Dave (17)	1969-70
Eckenswiller, Trevor (26)	2008-11
Edwards, Chuck (*)	1961-62
Edwards, Kyle (21, 39)	1995-99
Eliopoulos, George (29, 33)	2002-06
Euverman, Tyler (30)	1999-03 1999-00
Eydt, Jaren (19)	1777-00
F	1080.01
Faber, Scott (8)	1979-81
Fairbarn, Ryan (17) Fairbarn, Tristan (7)	2000-04
rairbarn, Tristan (7)	2003-07
Farnham, John (9, 4)	1987-90

Fazzi, Ian (27)	2002-05
Firkins, Jeff (3)	1987-89
Firman, Russ (28, 2)	1983-87
Forselius, Charlie (21)	1989-91
Foster, Ed (16, 20)	1991-93
Frahm, Tom (1)	1961-65
Frahm, Paul (*)	1964-66
Francke, Ryan (4)	2000-04
Frantzen, Bob (3)	1965-67
French, Adam (14, 4)	1993-96
Fricchione, Dave (8, 12)	1993-97 1996-99
Fukes, Steve (11) Fuller, Lynn (4)	1965-67
runei, Lynn (4)	1903-07
G	
Gall, Bill (8)	1987-91
Gallagher, Zack (31)	1991-92
Gallahue, Dave (3)	1961-66
Galway, Jerry (22)	1997-99, 00-02
Gargiles, Michael (25)	1996-00
Garver, Matt (23)	1998-99
	1970-72, 73-74
George, Adam (25)	2000-04
Germain, Lou (30)	1988-89
Gettum, Phil (15, 5, 3)	1969-73
Giacalone, Phil (29, 15)	1984-88
Giacobbi, Denis (18)	1980-81
Gladding, Bryn (20)	1987-88
Glenz, Art (1) Goldhar, Erik (31)	1969-72 1994-95
Gramza, Mark (6)	1980-82
Grande, Stephen (4)	1985-87
Grigely, Joe (2)	1974-75
Guimond, Jocelyn (40)	2005-07
Guttosch, Jim (10)	1971-72
H	
Hace, Jerry (13)	1971-74
Hahn, Derek (18)	1998-01
	1983-84,86-88
Hallice, Chet (1) Haltigin, Chris (24)	1984-88 2008-11
Han, Dennis (21)	2003-11
Hannen, Tim (12)	1987-88
Harris, Brad (15)	2003-07
Harris, Matt (4)	2004-08
Hartbeben, Robert (11)	1968-69
Hartley, Adam (22)	2009-11
Hawkins, John (6)	1982-86
Healy, Todd (16)	1980-82
Heaney, Mike (19)	1990-93
Heffer, Doug (12)	1973-77
Helmer, Bill (16)	1962-66
Henry, Ed (8)	1982-83
Henry, William (5)	1967-70
Herbert, Ritchie (20,8)	1983-87
Herschbein, Bernie (17) Herstad, Tom (2,20)	1969-72 1983-87
Hewitson, Eric (5)	1983-87 1971-72
Higgs, John (25)	1990-91
Hill, Jay (9)	1972-76
Hill, Mark (29)	1987-90
Hill, Sam (7)	1999-03
Hilton, Bob (14)	1977-78
Hinrichsen John (11)	1983-86

Hogan, George (1)	1992-93
Holmes, J.R. (3)	2002-05
Holzman, Mike (17)	1982-84
Horiuchi, Grant (31)	1983-85
Howarth, Glenn (2)	1976-80
Howarth, Ron (27)	1979-82
Howe, Maynard (6)	1967-70
Hrivnak, Matt (1, 40)	1999-02
Hull, B.J. (5) Hull, Jim (7, 10)	1982-85 1983-85
Hunt, Tim (13)	1968-69
Hupp, Craig (28)	2002-05
Hutten, Ethan (2)	1992-96
Hyman, Marc (22)	2002-06
. .	
Ianello, Joe (*)	1961-62
14110110, 100 ()	1901 02
Jackson Data (15)	1074.76
Jackson, Pete (15) Jackson, Wayne (10)	1974-76 1962-66
Jaffe, Andrew (10)	1993-96
Janda, Mike (23)	2007-11
Jansen, Dave (30)	1980-82
Jarvis, Greg (22)	1991-92
Jenkins, Harry (28)	1991-92
Johnston, Dave (11)	1970-73
Johnstone, Chris (18)	1981-85
Jones, Mike (17)	1984-86
Jones, Scott (16)	1996-00
Jud, Dick (*)	1961-62
▶ K	
Kanda, George (*)	1961-62
Kartes, Jim (24,23)	1989-92
Kavanagh, Gardner (8)	1976-77
Keeler, Richard (12)	1968-69
Keene, Tom (17, 18)	1972-75
Kells, James (11,8)	1965-66, 67-70
Kelly, Mike (21)	1980-82
Kerr, Ron (10)	1978-79
Kharin, Anton (22)	2006-09
King, Bill (29)	1985-86
King, McAllister (2)	1997-01
Klaver, Sean (21) Klosowski, Jeremy (20)	1997-99 1996-97
Knisley, Jeff (10, 15)	1976-77, 78-79
Knowles, Scott (8)	2008-11
Kokosa, Andy (30)	1982-83
Kozlowski, Rick (8, 18)	1978-80
Krembel, Mike (*)	1962-64
Kruk, Tim (18, 11)	1978-81
Krull, Gary (6)	1979-80
Krygier, Todd (23)	1983-84
Kushay, John (14)	1979-80
▶ L	
Lach, Jay (23)	1988-90
Lambert, Simon (12, 18	
Lantry, Jim (16, 1)	1972-74
Lantry, Terry (10)	1972-76
Larouche, Jim (4)	1981-83
LaShomb, Dave (1)	1972-73
Laske, Larry (12)	1962-65
Lauzon, Craig (22)	1989-90
Lazar, Cheyne (9)	1994-98

1965-69

1978-81

Lindson Ismis (1)	1070 71
Lindsay, Jamie (1) Lisa, Gary (29, 2)	1970-71 1986-88
Lloyd, John (8)	1970-74
Lorenzen, Rob (12)	1984-86
Loring, Pete (18)	1986-88
Luckino, Brandon (12)	2000-02
Lukaszonas, Bill (12)	1970-73
Lukazonas, Justin (15)	1999-01
Luplow, Doug (12, 24, 35)	1992-96
Lynch, Ben (15)	2010-11
► M	
MacDonald, Blaise (19)	1001 05
MacEachern, Norm (8)	1981-85 1962-64
MacKenzie, Blair (28)	1984-85
MacNair, Scott (14)	1989-93
Macovi, Brent (9)	2002-05
Madolora, Shane (1)	2009-11
Malloy, Dan (28)	2005-06
Martin, Francois (5)	1992-94
Martin, Scott (10)	1989-92
Masaschi, Tom (12)	1988-92
Matic, Stevan (12)	2006-10
Maybury, Chris (16)	1992-96
Mazur, Alan (16, 15)	2006-10
Mazza, Joe (10)	1977-78
Mazzei, Tyler (19)	2007-10
McCaffrey, Ed (25)	1983-84
McCaffrey, Mark (2) McCreary, Mark (20)	1974-75
McDade, Don (11)	2003-04 1977-78
McDonald, Ed (3)	1977-81
McDonald, Errol (20, 21)	1998-03
McGrath, Robert (27)	1987-88
McGurk, Jon (24)	1986-89
McLean, Bill (17)	1961-65
McLean, Jim (*)	1961-62
McReady, Keith (19)	1995-97
McReynolds, Taylor (11)	2008-11
Menard, Louis (30)	2006-09
Mendola, Charlie (18, 19)	1992-95
Mercier, Jeff (23)	1984-88
Merriman, Scott (25) Meyer, Mike (5)	1985-86 1972-76
Michalak, Jim (*)	1962-64
	62, 64-65
Miller, Bob (*)	1961-62
	76, 77-78
Miller, Brett (5)	1977-80
Miller, Rick (11)	1962-65
Mirabile, Steve (19, 11)	1986-91
Mitchell, Adam (19)	2010-11
Mitchell, John (*)	1962-65
Montambault, Maurice (26, 7)	
Moore, Matt (3, 8) Morabito, Tom (29)	2000-04
Moran, Ken (28, 16)	1987-88 1987-91
Morel, Kelly (19, 5)	1993-97
Morin, Al (5)	1990-92
Morris, Jamie (36)	1995-99
Mulcahey, Mike (9)	1976-77
Mulholland, Brandon (23)	2004-05
Murphy, Jay (26, 13)	1990-94
Murphy, Luke (14)	1995-99
Murphy, Sean (27, 17)	2007-11
Murray, Steve (2)	1980-81
Myers, Josh (26)	1998-01

N	1004.05
Nappa, Mark (6)	1994-95
Naud, Jean Guy (1, 10) Nelson, Tim (17)	1964-67 1979-80
Nesbit, Rich (11)	1975-77
Neuscheler, Chip (1, 13)	1966-68
Newman, Jesse (10)	2005-09
Newport, Jim (27)	1990-91
Newtown, Jamie (4, 22)	1994-97
Nicholson, Jason (1) Nieratko, Don (30)	1993-97 1977-78
Nightingale, Mike (8)	1981-82
Noack, Erik (8)	1994-98
Noyes, Greg (20)	2010-11
Nuccitelli, Jeff (9)	1990-91
Nunez, Greg (16)	1987-88
Nutter, Rich (15)	1990-92
▶ 0	
O'Brien, Kyle (4)	1990-94
O'Brien, Marty (30)	1975-76
O'Connor, Jim (12)	1979-82
O'Halloran, Mike (16)	1979-80
Olsen, Shawn (16, 15)	1978-81
Olson, Darren (16) Oremus, Bill (8)	2005-06 1974-76
Orofiamma, Roberto (16)	2001-05
Ostrowski, Dan (31)	1985-87
Ostrum, Don (19, 11)	1980-82
Owen, George (4, 2)	1967-70
Ozminkowski, Jeff (30, 33)	1994-99
	.,,,,,
	1,,1,,
▶ P	
▶ P Pagliaro, Josh (20, 22)	1989-93 -94, 95-97
Pagliaro, Josh (20, 22) Pallante, John (24) Palmer, Chris (19,9)	1989-93
P Pagliaro, Josh (20, 22) Pallante, John (24) 1992 Palmer, Chris (19,9) Paquin, Andy (1)	1989-93 -94, 95-97 1987-90 1975-79
P Pagliaro, Josh (20, 22) Pallante, John (24) 1992 Palmer, Chris (19,9) Paquin, Andy (1) Papalia, Angelo (11)	1989-93 -94, 95-97 1987-90 1975-79 1993-96
Pagliaro, Josh (20, 22) Pallante, John (24) Palmer, Chris (19,9) Paquin, Andy (1) Papalia, Angelo (11) Patry, Brent (5)	1989-93 -94, 95-97 1987-90 1975-79 1993-96 2004-08
P Pagliaro, Josh (20, 22) Pallante, John (24) 1992 Palmer, Chris (19,9) Paquin, Andy (1) Papalia, Angelo (11) Patry, Brent (5) Paul, Eric (10, 28)	1989-93 -94, 95-97 1987-90 1975-79 1993-96 2004-08 1980-82
P Pagliaro, Josh (20, 22) Pallante, John (24) 1992 Palmer, Chris (19,9) Paquin, Andy (1) Papalia, Angelo (11) Patry, Brent (5) Paul, Eric (10, 28) Payant, Brian (26)	1989-93 -94, 95-97 1987-90 1975-79 1993-96 2004-08 1980-82 2003-06
P Pagliaro, Josh (20, 22) Pallante, John (24) 1992 Palmer, Chris (19,9) Paquin, Andy (1) Papalia, Angelo (11) Patry, Brent (5) Paul, Eric (10, 28) Payant, Brian (26) Perras, T.J. (14)	1989-93 -94, 95-97 1987-90 1975-79 1993-96 2004-08 1980-82
Pagliaro, Josh (20, 22) Pallante, John (24) Palmer, Chris (19,9) Paquin, Andy (1) Papalia, Angelo (11) Patry, Brent (5) Paul, Eric (10, 28) Payant, Brian (26) Perras, T.J. (14) Perrotta, Dave (32)	1989-93 -94, 95-97 1987-90 1975-79 1993-96 2004-08 1980-82 2003-06 1980-84
Pagliaro, Josh (20, 22) Pallante, John (24) Palmer, Chris (19,9) Paquin, Andy (1) Papalia, Angelo (11) Patry, Brent (5) Paul, Eric (10, 28) Payant, Brian (26) Perras, T.J. (14) Perrotta, Dave (32) Person, Todd (18) Petrick, Nick (30)	1989-93 -94, 95-97 1987-90 1975-79 1993-96 2004-08 1980-82 2003-06 1980-84 1995-96
Pagliaro, Josh (20, 22) Pallante, John (24) Palmer, Chris (19,9) Paquin, Andy (1) Papalia, Angelo (11) Patry, Brent (5) Paul, Eric (10, 28) Payant, Brian (26) Perras, T.J. (14) Perrotta, Dave (32) Person, Todd (18) Petrick, Nick (30) Peucker, Stephen (5)	1989-93 -94, 95-97 1987-90 1975-79 1993-96 2004-08 1980-82 2003-06 1980-84 1995-96 1987-91 1982-83 1980-82
Pagliaro, Josh (20, 22) Pallante, John (24) Palmer, Chris (19,9) Paquin, Andy (1) Papalia, Angelo (11) Patry, Brent (5) Paul, Eric (10, 28) Payant, Brian (26) Perras, T.J. (14) Perrotta, Dave (32) Person, Todd (18) Petrick, Nick (30) Peucker, Stephen (5) Phibbs, Kent (2)	1989-93 -94, 95-97 1987-90 1975-79 1993-96 2004-08 1980-82 2003-06 1980-84 1995-96 1987-91 1982-83 1980-82 1962-65
Pagliaro, Josh (20, 22) Pallante, John (24) Palmer, Chris (19,9) Paquin, Andy (1) Papalia, Angelo (11) Patry, Brent (5) Paul, Eric (10, 28) Payant, Brian (26) Perras, T.J. (14) Perrotta, Dave (32) Person, Todd (18) Petrick, Nick (30) Peucker, Stephen (5) Phibbs, Kent (2) Pickett, Fred (*)	1989-93 -94, 95-97 1987-90 1975-79 1993-96 2004-08 1980-82 2003-06 1980-84 1995-96 1987-91 1982-83 1980-82 1962-65 1962-63
Pagliaro, Josh (20, 22) Pallante, John (24) Palmer, Chris (19,9) Paquin, Andy (1) Papalia, Angelo (11) Patry, Brent (5) Paul, Eric (10, 28) Payant, Brian (26) Perras, T.J. (14) Perrotta, Dave (32) Person, Todd (18) Petrick, Nick (30) Peucker, Stephen (5) Phibbs, Kent (2) Pickett, Fred (*) Pinizzotto, Steve (19)	1989-93 -94, 95-97 1987-90 1975-79 1993-96 2004-08 1980-82 2003-06 1980-84 1995-96 1987-91 1982-83 1980-82 1962-65 1962-63 2005-07
Pagliaro, Josh (20, 22) Pallante, John (24) Palmer, Chris (19,9) Paquin, Andy (1) Papalia, Angelo (11) Patry, Brent (5) Paul, Eric (10, 28) Payant, Brian (26) Perras, T.J. (14) Perrotta, Dave (32) Person, Todd (18) Petrick, Nick (30) Peucker, Stephen (5) Phibbs, Kent (2) Pickett, Fred (*) Pinizzotto, Steve (19) Platz, Adam (3)	1989-93 -94, 95-97 1987-90 1975-79 1993-96 2004-08 1980-82 2003-06 1980-84 1995-96 1987-91 1982-83 1980-82 1962-65 1962-63
Pagliaro, Josh (20, 22) Pallante, John (24) Palmer, Chris (19,9) Paquin, Andy (1) Papalia, Angelo (11) Patry, Brent (5) Paul, Eric (10, 28) Payant, Brian (26) Perras, T.J. (14) Perrotta, Dave (32) Person, Todd (18) Petrick, Nick (30) Peucker, Stephen (5) Phibbs, Kent (2) Pickett, Fred (*) Pinizzotto, Steve (19) Platz, Adam (3) Pomeroy, Matt (22) Post, Tom (25)	1989-93 -94, 95-97 1987-90 1975-79 1993-96 2004-08 1980-82 2003-06 1980-84 1995-96 1987-91 1982-83 1980-82 1962-65 1962-63 2005-07 1989-90
Pagliaro, Josh (20, 22) Pallante, John (24) Palmer, Chris (19,9) Paquin, Andy (1) Papalia, Angelo (11) Patry, Brent (5) Paul, Eric (10, 28) Payant, Brian (26) Perras, T.J. (14) Perrotta, Dave (32) Person, Todd (18) Petrick, Nick (30) Peucker, Stephen (5) Phibbs, Kent (2) Pickett, Fred (*) Pinizzotto, Steve (19) Platz, Adam (3) Pomeroy, Matt (22) Post, Tom (25) Potts, Bryan (7,17)	1989-93 -94, 95-97 1987-90 1975-79 1993-96 2004-08 1980-82 2003-06 1980-84 1995-96 1987-91 1982-83 1980-82 1962-63 2005-07 1989-90 1994-95 1994-96 2009-11
Pagliaro, Josh (20, 22) Pallante, John (24) Palmer, Chris (19,9) Paquin, Andy (1) Papalia, Angelo (11) Patry, Brent (5) Paul, Eric (10, 28) Payant, Brian (26) Perras, T.J. (14) Perrotta, Dave (32) Person, Todd (18) Petrick, Nick (30) Peucker, Stephen (5) Phibbs, Kent (2) Pickett, Fred (*) Pinizzotto, Steve (19) Platz, Adam (3) Pomeroy, Matt (22) Post, Tom (25) Potts, Bryan (7,17) Pozefsky, Marv (*)	1989-93 -94, 95-97 1987-90 1975-79 1993-96 2004-08 1980-82 2003-06 1980-84 1995-96 1987-91 1982-83 1980-82 1962-65 1962-63 2005-07 1989-90 1994-95 2009-11 1961-62
Pagliaro, Josh (20, 22) Pallante, John (24) Palmer, Chris (19,9) Paquin, Andy (1) Papalia, Angelo (11) Patry, Brent (5) Paul, Eric (10, 28) Payant, Brian (26) Perras, T.J. (14) Perrotta, Dave (32) Person, Todd (18) Petrick, Nick (30) Peucker, Stephen (5) Phibbs, Kent (2) Pickett, Fred (*) Pinizzotto, Steve (19) Platz, Adam (3) Pomeroy, Matt (22) Post, Tom (25) Potts, Bryan (7,17)	1989-93 -94, 95-97 1987-90 1975-79 1993-96 2004-08 1980-82 2003-06 1980-84 1995-96 1987-91 1982-83 1980-82 1962-63 2005-07 1989-90 1994-95 1994-96 2009-11
Pagliaro, Josh (20, 22) Pallante, John (24) Palmer, Chris (19,9) Paquin, Andy (1) Papalia, Angelo (11) Patry, Brent (5) Paul, Eric (10, 28) Payant, Brian (26) Perras, T.J. (14) Perrotta, Dave (32) Person, Todd (18) Petrick, Nick (30) Peucker, Stephen (5) Phibbs, Kent (2) Pickett, Fred (*) Pinizzotto, Steve (19) Platz, Adam (3) Pomeroy, Matt (22) Post, Tom (25) Potts, Bryan (7,17) Pozefsky, Marv (*)	1989-93 -94, 95-97 1987-90 1975-79 1993-96 2004-08 1980-82 2003-06 1980-84 1995-96 1987-91 1982-83 1980-82 1962-65 1962-63 2005-07 1989-90 1994-95 2009-11 1961-62
Pagliaro, Josh (20, 22) Pallante, John (24) Palmer, Chris (19,9) Paquin, Andy (1) Papalia, Angelo (11) Patry, Brent (5) Paul, Eric (10, 28) Payant, Brian (26) Perras, T.J. (14) Perrotta, Dave (32) Person, Todd (18) Petrick, Nick (30) Peucker, Stephen (5) Phibbs, Kent (2) Pickett, Fred (*) Pinizzotto, Steve (19) Platz, Adam (3) Pomeroy, Matt (22) Post, Tom (25) Potts, Bryan (7,17) Pozefsky, Marv (*) Pryor, Mark (7) R Raibl, Eliot (8)	1989-93 -94, 95-97 1987-90 1975-79 1993-96 2004-08 1980-82 2003-06 1980-84 1995-96 1987-91 1982-83 1980-82 1962-65 1962-63 2005-07 1989-90 1994-95 2009-11 1961-62
Pagliaro, Josh (20, 22) Pallante, John (24) Palmer, Chris (19,9) Paquin, Andy (1) Papalia, Angelo (11) Patry, Brent (5) Paul, Eric (10, 28) Payant, Brian (26) Perras, T.J. (14) Perrotta, Dave (32) Person, Todd (18) Petrick, Nick (30) Peucker, Stephen (5) Phibbs, Kent (2) Pickett, Fred (*) Pinizzotto, Steve (19) Platz, Adam (3) Pomeroy, Matt (22) Post, Tom (25) Potts, Bryan (7,17) Pozefsky, Marv (*) Pryor, Mark (7) R Raibl, Eliot (8) Randall, Shawn (26)	1989-93 -94, 95-97 1987-90 1975-79 1993-96 2004-08 1980-82 2003-06 1980-84 1995-96 1987-91 1982-83 1980-82 1962-65 1962-63 2005-07 1989-90 1994-95 1994-96 2009-11 1961-62 1977-78
Pagliaro, Josh (20, 22) Pallante, John (24) Palmer, Chris (19,9) Paquin, Andy (1) Papalia, Angelo (11) Patry, Brent (5) Paul, Eric (10, 28) Payant, Brian (26) Perras, T.J. (14) Perrotta, Dave (32) Person, Todd (18) Petrick, Nick (30) Peucker, Stephen (5) Phibbs, Kent (2) Pickett, Fred (*) Pinizzotto, Steve (19) Platz, Adam (3) Pomeroy, Matt (22) Post, Tom (25) Potts, Bryan (7,17) Pozefsky, Marv (*) Pryor, Mark (7) R Raibl, Eliot (8) Randall, Shawn (26) Raymond, Bob (3)	1989-93 -94, 95-97 1987-90 1975-79 1993-96 2004-08 1980-82 2003-06 1980-84 1995-96 1987-91 1982-83 1980-82 1962-65 1962-65 1962-63 2005-07 1989-90 1994-95 1994-96 2009-11 1961-62 1977-78
Pagliaro, Josh (20, 22) Pallante, John (24) Palmer, Chris (19,9) Paquin, Andy (1) Papalia, Angelo (11) Patry, Brent (5) Paul, Eric (10, 28) Payant, Brian (26) Perras, T.J. (14) Perrotta, Dave (32) Person, Todd (18) Petrick, Nick (30) Peucker, Stephen (5) Phibbs, Kent (2) Pickett, Fred (*) Pinizzotto, Steve (19) Platz, Adam (3) Pomeroy, Matt (22) Post, Tom (25) Potts, Bryan (7,17) Pozefsky, Marv (*) Pryor, Mark (7) Raibl, Eliot (8) Randall, Shawn (26) Raymond, Bob (3) Raymond, Bobby (21)	1989-93 -94, 95-97 1987-90 1975-79 1993-96 2004-08 1980-82 2003-06 1980-84 1995-96 1987-91 1982-83 1980-82 1962-65 1962-63 2005-07 1989-90 1994-95 1994-96 2009-11 1961-62 1977-78 2010-11 1992-96 1973-75 2005-09
Pagliaro, Josh (20, 22) Pallante, John (24) Palmer, Chris (19,9) Paquin, Andy (1) Papalia, Angelo (11) Patry, Brent (5) Paul, Eric (10, 28) Payant, Brian (26) Perras, T.J. (14) Perrotta, Dave (32) Person, Todd (18) Petrick, Nick (30) Peucker, Stephen (5) Phibbs, Kent (2) Pickett, Fred (*) Pinizzotto, Steve (19) Platz, Adam (3) Pomeroy, Matt (22) Post, Tom (25) Potts, Bryan (7,17) Pozefsky, Marv (*) Pryor, Mark (7) Raibl, Eliot (8) Randall, Shawn (26) Raymond, Bob (3) Raymond, Bobby (21) Reagan, Mark (27)	1989-93 -94, 95-97 1987-90 1975-79 1993-96 2004-08 1980-82 2003-06 1980-84 1995-96 1987-91 1982-83 1980-82 1962-65 1962-63 2005-07 1989-90 1994-95 1994-96 2009-11 1961-62 1977-78
Pagliaro, Josh (20, 22) Pallante, John (24) Palmer, Chris (19,9) Paquin, Andy (1) Papalia, Angelo (11) Patry, Brent (5) Paul, Eric (10, 28) Payant, Brian (26) Perras, T.J. (14) Perrotta, Dave (32) Person, Todd (18) Petrick, Nick (30) Peucker, Stephen (5) Phibbs, Kent (2) Pickett, Fred (*) Pinizzotto, Steve (19) Platz, Adam (3) Pomeroy, Matt (22) Post, Tom (25) Potts, Bryan (7,17) Pozefsky, Marv (*) Pryor, Mark (7) Raibl, Eliot (8) Randall, Shawn (26) Raymond, Bob (3) Raymond, Bobby (21)	1989-93 -94, 95-97 1987-90 1975-79 1993-96 2004-08 1980-82 2003-06 1980-84 1995-96 1987-91 1982-83 1980-82 1962-65 1962-63 2005-07 1989-90 1994-95 1994-96 2009-11 1961-62 1977-78 2010-11 1992-96 1973-75 2005-09

Reece, Timothy (12)

Reeners, George (13)

Reeners, Marty (15)

- 1	Regan, Jim (19,17)	1985-89
	Reid, Norm (18)	1971-74
	Resteghini, Carl (1)	1989-90
	Rice, Todd (3, 6)	1975-77, 78-79
	Riegert, Jon (*)	1961-62
	Richardson, Ian (21)	1991-92
	Rieck, Tom (*)	1992-93
	Ringwald, Dan (6)	2006-10
	Rivington, Dale (5)	1985-86
	Rivington, Gord (24)	1985-86
	Robinson, D.J. (9, 18)	1993-97
	Robinson, John (7)	1967-68
	Roderick, Clinton (6)	1992-94
	Roe, Phil (25, 15)	1986-90
	Rohlfs, Rob (30)	1984-88
	Roman, Tom (24, 8)	1990-93
	Ropponen, Jan (40)	2007-11
	▶ S	
	Samar, Chuck (10)	1982-84
	Saracino, Chris (27)	2009-11
	Sarazin, Brennan (20)	2005-09
	Sarcone, Brent (12)	2005-06
	Scamura, Tom (27)	1978-79
	Schroeder, Pete (26, 21)	
	Schum, Gary (30)	1981-82
	Scott, Jonathan (5)	1998-00
	Shepard, Al (*)	1961-62
	Sherman, Andrew (29)	1992-95
	Sherman, Chris (28)	1999-02
	Shima, Pete (4)	1976-80
	Shomphe, Larry (21, 9)	1982-86
	Shouldice, Don (23)	1981-82
	Sigler, Deane (7)	1971-76
	Simon, Chuck (2, 7)	1965-67, 68-70
	Simonini, Don (7, 4)	1961-65
	Sisk, Jake (11)	1991-92
	Six, Don (6)	1969-71
	Skivington, Mike (13)	1969-71
	Smith, Dan (30, 1)	1989-91
	Smith, Doug (5)	1976-77
	Smith, Gary (28)	1988-91
	Smith, Jeff (21)	2009-11
	Smith, Matt (17)	2004-08
	Smith, Mike (9)	1991-92 1969-70
	Smith, Rod (11) Smolka, Kim (6)	
	Slade, Dan (5)	1975-76 1966-67
	Sorentino, Joe (30)	1997-98
	Sosonke, Stu (7)	1970-71
	Spiegel, Matt (30)	1990-91
	Spivak, Daniel (25)	2008-11
	Staerker, Pat (10)	1996-00
	Staley, Marc (33)	1993-95
	Stevens, Kevin (10, 20)	1992-94
	Sullivan, Daryl (7)	1963-65
	Supryka, Jason (27, 9)	1991-93
	Sweeney, Bill (16)	1964-68
	Szazynski, Greg (1)	1991-92
	_	
	T Cl : (0)	2000 -
	Tanev, Chris (8)	2009-10
	Tarantino, Mike (11)	2000-04
	Tarantino, Rob (19,11)	2003-07

-89	Thomas, Jim (17)	1989-91
-74	Thomas, Matt (21, 32) 1994-9	
-90	Thompson, Chad (18, 10)	1985-89
-79	Toll, Steve (23)	1994-97
-62	Tonkel, Ray (*)	1974-75
-92	Tracy, Doug (9)	1981-84
-93	Tripoli, Scott (11, 13)	1978-81
-10	Trimble, Russ (*)	1961-62
-86 -86	Trowell, Bobby (22) Tucciarone, Michael (18)	1981-85 2001-05
-97	Tyson, Ty (6)	1996-97
-68	1,3011, 1,4 (0)	1770 77
-94	▶ U	
-90	Underwood, Wendell (18)	1977-78
-88		
-93	▶ V	
-11	Vadas, Dave (16)	1974-78
	Vessio, Rob (27)	1998-02
	Viditz-Ward, Glen (3)	1985-87
-84	Vogler, Dick (1) Vokac, Ken (17)	1962-64 1965-70
- 11 -09	Vyverberg, Al (14,17)	1965-70
-06	vyverberg, Ar (14,17)	19/2-/0
-79	▶ W	
-88	Walentuk, Paul (9)	1970-71
-82	Walling, Mike (5)	2000-04
-00	Walter, Bob (1)	1977-78
-62	Walton, Ricky (8)	2004-08
-95	Watson, Josh (30)	2010-11
-02	Welty, Todd (1, 18)	1974-76
-80	Westfall, Bob (14)	1964-68
-86 -82	Wenzel, Brian (15) Wharity, Barry (15)	1995-99 1964-68
-76	Whelpton, Terry (9)	1969-70
-70	White, Ben (33)	1995-97
-65	Whiteside, Gump (17, 26, 16)	1981-85
-92	Wilkins, Shawn (6)	1999-02
-71	Williams, Green (30)	1973-77
-71	Williams, Len (4)	1973-75
-91	Winchester, Craig (4)	1970-73
-77	Wise, Jasen (21)	1992-94
-91	Wolfe, Ed (2)	1981-83 1976-77
-11 -08	Wojcik, Tim (27) Wrisley, David (1)	2002-05
-92	Wilsley, David (1)	2002-03
-70	Y	
-76	Young, Tom (17)	1975-77
-67	8, , ,	
-98	► Z	
-71	Zatezalo, Nick (17)	1980-81
-91	D 11 D1 1: 2010 11	
-11	Bold - Played in 2010-11	
-00 -95	Bold Italic - Active	
-95 -94	(#) - Uniform Number	
-65	(*) - Uniform Number not ava	ilable
-93	· /g	
-68		
-92		

1961-62

Hoagland, Chris (15)

Hofstetter, Justin (3)

Hochmuth, Bill (9, 11) 1971-72; 73-75

1962-64

Lepley, Dennis (9)

Lewis, David (1)

2003-06

1999-02

2007-11

1969-70

1974-75

1970-74

Taylor, Phil (9)

Taylor, John (10)

Thomas, Art (20,28)

Thomas, Bob (10,11)

1980-81

1967-70

1994-97

1981-83

Year-by-Year Results

1962	2-63	(7-3-0)	2/11	at SUNY Buffalo	T, 3-3
NA	Hobart	W, 8-6	2/15	SUNY Oswego	L, 4-16
NA NA	Ithaca U of R	W, 8-5 W, 4-2	2/21 3/3	at SUNY Oswego at Ithaca	L, 4-24 W, 9-7
NA	U of R	W, 5-1	NA	vs. Ithaca	L, 1-15
NA	Syracuse	W, 6-1			
NA	SUNY Brockport	L, 4-5	11/20		(10-8-0)
NA NA	Ithaca Hobart	W, 8-3 W, 8-3	11/29 12/3	SUNY Brockport at SUNY Buffalo	W, 8-4 L, 2-5
NA	Syracuse	L, 2-5	12/6	Syracuse	W, 11-8
NA	SUNY Brockport	L, 3-5	12/9	at Cornell	L, 3-13
▶ 1963	1-64	(17-0-1)	1/20 1/26	at Ithaca at Ithaca	W, 10-7 L, 0-1 (ff)
12/4	SUNY Brockport	W, 5-2	1/28	SUNY Buffalo	L, 5-9
12/11	Ithaca	W, 13-2	1/31	SUNY Canton	W, 9-5
12/14 1/8	at Oneida Hobart	W, 15-2	2/4 2/7	at SUNY Brockport Hobart	L, 3-4 W, 9-3
1/0	at Ithaca	W, 1-0 (ff) W, 9-3	2/10	at SUNY Canton	W, 8-3
1/18	at Hamilton	W, 8-6	2/13	at SUNY Oswego	L, 4-7
1/22	Syracuse	W, 10-2	2/14	Ithaca	W, 8-5
1/26 1/29	at SUNY Buffalo SUNY Buffalo	W, 6-1 W, 8-3	2/17 2/21	Babson Utica	W, 6-3 W, 10-1
2/1	SUNY Brockport	T, 4-4	2/28	SUNY Oswego	L, 3-7
2/5	U of R	W, 10-2	NA	^ SUNY Brockport	W, 6-5 (ot)
2/16 2/19	U of R Hobart	W, 8-3 W, 13-2	NA A FC AC	^ SUNY Buffalo Tournament (Division	L, 3-8
2/22	at Syracuse	W, 10-7	LCAC	Tournament (Division	11)
3/4	Hamilton	W, 7-3	▶ 1968	3-69	(17-9-1)
NA	Niagara	W, 13-0	12/1	at Buffalo St	L, 2-4
NA NA	Hilton Hilton	W, 3-1 W, 8-0	12/8 1/9	SUNY Brockport at SUNY Brockport	W, 7-4 W, 9-8
1471	Tilliton	**,0	1/12	Syracuse	W, 1-0 (ff)
1964		(11-6-0)	1/15	SUNY Oswego	L, 4-7
12/5	at U Penn	L, 4-8	1/18 1/22	at Ithaca Ithaca	W, 7-6
12/9 12/11	Syracuse at Ithaca	W, 7-3 L, 5-6	1/25	at Babson	W, 6-2 W, 9-3
1/6	at Hobart	W, 10-3	1/29	SUNY Canton	L, 5-6
1/9	at Utica	W, 5-3	2/1	at Syracuse	W, 5-2
1/13 1/20	SUNY Oswego Ithaca	L, 0-11 W, 6-5	2/2 2/5	at SUNY Buffalo Hobart	L, 3-4 W, 14-3
1/27	SUNY Buffalo	L, 4-8	2/8	at Cornell JV	L, 2-6
2/3	Utica	W, 6-1	2/11	at SUNY Oswego	L, 5-11
2/10 2/13	SUNY Brockport at SUNY Buffalo	W, 6-2 W, 5-3	2/12 2/15	Buffalo State at Utica	W, 1-0 (ff) W, 3-2
2/17	U of R	W, 8-3	2/16	St. John Fisher	W, 3-2
2/20	at Syracuse	W, 5-1	2/22	Cornell JV	W, 1-0 (ff)
2/21 3/3	Hobart at U of R	W, 5-2 W, 4-0	2/23 2/26	Utica Ithaca	W, 12-4 W, 5-2
3/6	at SUNY Oswego	L, 0-10	3/2	at SUNY Buffalo	W, 5-4
3/10	at SUNY Brockport	Ĺ, 1-3	NA	^ SUNY Brockport	T, 4-4
▶ 1965	: 66	(1E E O)	NA NA	^ SUNY Canton ^ SUNY Buffalo	L, 0-9
12/5	SUNY Oswego	(15-5-0) L, 4-17	NA NA	^ St. John Fisher	L, 4-7 W, 8-3
12/8	SUNY Buffalo	W, 7-6	NA	^ Hamilton	L, 4-12
12/10	at SUNY Canton	L, 6-9	NA	^ Northeastern JV	W, 6-5
12/11 1/5	at Utica SUNY Brockport	W, 8-2 W, 8-7	^ ECAC	Tournament (Division	111)
1/11	at SUNY Oswego	L, 4-14	▶ 1969	9-70	(11-18-0)
1/15	at Syracuse	W, 8-5	11/19	St. John Fisher	W, 3-2
1/21 1/26	at Ithaca Hobart	W, 7-6 W, 9-0	12/3 12/7	SUNY Brockport St. John Fisher	L, 2-3 (ot) L, 0-5
1/30	SUNY Canton	W, 5-2	12/13	at Utica	W, 6-2
2/9	Utica	W, 12-3	12/15	at Lowell	L, 1-5
2/13 2/16	at U of R Hobart	W, 11-1 W, 14-4	12/16 1/7	at New Haven at SUNY Oswego	L, 4-7 L, 2-10
2/19	at SUNY Buffalo	W, 8-3	1/10	at SUNY Canton	L, 2-10 L, 5-12
2/23	Ithaca	L, 4-5	1/14	Hobart	W, 7-0
2/27	U of R	W, 11-1	1/17	New Haven	L, 3-7
3/2 3/5	SUNY Brockport Syracuse	W, 8-5 W, 9-3	1/21 1/24	SUNY Brockport Babson	L, 3-5 L, 3ot
NA	vs. SUNY Oswego	L, 5-10	1/28	SUNY Canton	L, 1-16
NA	vs. Ithaca	W, 6-5	2/1	at SUNY Brockport	L, 1-3
1966	i-67	(7-7-1)	2/4 2/6	Ithaca Cornell JV	L, 0-9 W, 1-0 (ff)
12/3	at Syracuse	W, 13-3	2/11	Cornell JV	W, 1-0 (ff)
12/7	SUNY Buffalo	L, 7-2	2/14	at Buffalo	L, 4-10
12/11 1/11	SUNY Brockport	W, 10-6 W, 9-4	2/15 2/18	St. John Fisher SUNY Oswego	W, 5-2 L, 3-10
1/11	Syracuse at SUNY Brockport	W, 9-4 W, 9-5	2/18	Hamilton	L, 3-10 L, 1-7
1/18	Utica	W, 10-0	2/25	Utica	W, 12-4
1/21	at SUNY Canton	L, 5-13	2/27 3/1	at Ithaca	L, 4-10 L, 5-8
1/22 1/25	at Hobart Ithaca	W, 9-2 L, 3-7	NA	SUNY Buffalo vs. SUNY Brockport	L, 5-8 W, 4-3(ot)
1/29	SUNY Canton	L, 4-8	NA	vs. Hobart	W, 1-0 (ff)

Juli	Hooul				
NA	vs. Ithaca	W, 4-3	1/20	at SUNY Brockport	W, 6-5
NA	vs. SUNY Buffalo	L, 3-11	1/23	Buffalo	L, 2-7
NA	vs. MCC	W, 7-0	1/30	at Ithaca	L, 3-6
4070	. =-4	(0.0.0)	2/3	New Haven	L, 1-3
► 1970		(8-8-0)	2/6	Elmira	W, 5-3
NA NA	St. John Fisher	W, 9-5	2/10 2/13	SUNY Canton	L, 3-5
NA	at SUNY Canton SUNY Brockport	L, 1-17 L, 4-6	2/17	SUNY Brockport at St. John Fisher	L, 5-8 W, 8-2
NA	at Hamilton	L, 1-8	2/24	Ithaca	W, 4-2
NA	Hobart	W, 4-0	3/6	SUNY Canton	W, 7-6
NA	Ithaca	W, 5-3	3/8	SUNY Brockport	L, 2-6
NA	SUNY Brockport	L, 1-9	3/9	SUNY Brockport	L, 1-5
NA	St. John Fisher	W, 9-3			(0.45.0)
NA	at Buffalo	L, 2-20	11/2		(9-15-0)
NA NA	at Utica	W, 12-1 L, 3-9	11/2 11/10	at SUNY Brockport Brock	L,3-10 L, 5-7
NA	SUNY Brockport at Ithaca	L, 3-9 L, 4-9	11/16	at SUNY Cortland	W, 5-3
NA	Utica	W, 12-2	11/20	St. John Fisher	W, 10-2
NA	St. John Fisher	W, 10-7	11/22	at SUNY Potsdam	W, 10-3
NA	New Haven	Ĺ, 5-9	11/23	at SUNY Canton	L, 4-11
NA	St. John Fisher	W, 10-5	12/6	& vs. Brock	W, 3-2(ot)
		/ · · · · · · · · ·	12/7	& vs. SUNY Brockport	L, 3-10
1971		(11-9-0)	12/14	SUNY Canton	L, 5-6
11/14	St. John Fisher	W, 6-1	1/10	at Canisius	W, 10-5
11/20 12/1	at Ithaca	L, 1-3 W, 5-4	1/15 1/16	at Hamilton	L, 2-13 L, 2-5
12/5	SUNY Brockport St. John Fisher	L, 3-4	1/18	at SUNY Oswego at Elmira	L, 1-12
12/12	at New Haven	L, 0-7	1/19	Canisius	W, 12-4
12/13	at MIT	W, 4-1	1/23	at St. John Fisher	W, 11-2
1/9	Syracuse	W, 9-0	1/27	at Ithaca	L, 2-7
1/12	Hobart	W, 8-1	1/29	SUNY Oswego	L, 3-7
1/19	Ithaca	L, 2-3	1/31	at SUNY Brockport	L, 1-9
1/22	at SUNY Canton	L, 3-4	2/2	Ithaca	L, 5-9
1/23	SUNY Canton	L, 5-8	2/18	at Ithaca	L, 1-9
1/30 2/4	Hobart at Kent St.	W, 6-2 L, 2-4	2/21 2/22	\$ vs. Champlain Val.	L, 1-7
2/6	at SUNY Brockport	L, 2-3	2/23	\$ vs. Plymouth SUNY Cortland	W, 4-0 L, 4-9
2/12	at Utica	W, 10-6	3/2	Elmira	W, 5-4
2/13	at Syracuse	W, 11-2		kport Tmt.	.,, 5 1
2/23	Utica	W, 12-2	\$ Platts	burgh Tmt.	
	St. John Fisher	W, 8-2			
NA	St. John Fisher	W, 9-4	▶ 1975	5-76	(12-13-0)
NA			▶ 1975	5-76 SUNY Brockport	L, 6-7 (ot)
NA NA	St. John Fisher SUNY Canton	W, 9-4 L, 1-3	▶ 1975 11/2 11/11	5-76 SUNY Brockport at SUNY Brockport	L, 6-7 (ot) L, 0-5
NA NA > 1972	St. John Fisher SUNY Canton	W, 9-4 L, 1-3 (14-10-1)	▶ 1975 11/2 11/11 11/15	5-76 SUNY Brockport at SUNY Brockport at SUNY Potsdam	L, 6-7 (ot) L, 0-5 W, 6-3
NA NA • 1972 11/29	St. John Fisher SUNY Canton	W, 9-4 L, 1-3	▶ 1975 11/2 11/11	5-76 SUNY Brockport at SUNY Brockport	L, 6-7 (ot) L, 0-5 W, 6-3 L, 1-7
NA NA • 1972 11/29 12/3	St. John Fisher SUNY Canton 2-73 St. John Fisher	W, 9-4 L, 1-3 (14-10-1) W, 10-2	1975 11/2 11/11 11/15 11/16	5-76 SUNY Brockport at SUNY Brockport at SUNY Potsdam at SUNY Canton	L, 6-7 (ot) L, 0-5 W, 6-3
NA NA • 1972 11/29 12/3 12/6 12/9	St. John Fisher SUNY Canton 2-73 St. John Fisher Syracuse SUNY Brockport at SUNY Canton	W, 9-4 L, 1-3 (14-10-1) W, 10-2 W, 13-6 W, 4-3 L, 4-7	11/2 11/11 11/15 11/16 11/21 11/23 12/3	5-76 SUNY Brockport at SUNY Brockport at SUNY Potsdam at SUNY Canton at SUNY Cortland SUNY Cortland SUNY Coswego	L, 6-7 (ot) L, 0-5 W, 6-3 L, 1-7 W, 4-2 L, 2-10 L, 2-5
NA NA 1972 11/29 12/3 12/6 12/9 12/10	St. John Fisher SUNY Canton 2-73 St. John Fisher Syracuse SUNY Brockport at SUNY Canton SUNY Canton	W, 9-4 L, 1-3 (14-10-1) W, 10-2 W, 13-6 W, 4-3 L, 4-7 L, 6-8	11/2 11/11 11/15 11/16 11/21 11/23 12/3 12/5	5-76 SUNY Brockport at SUNY Brockport at SUNY Potsdam at SUNY Canton at SUNY Cortland SUNY Conton SUNY Oswego \$ vs. SUNY Brockport	L, 6-7 (ot) L, 0-5 W, 6-3 L, 1-7 W, 4-2 L, 2-10 L, 2-5 L, 4-5
NA NA 1972 11/29 12/3 12/6 12/9 12/10 12/16	St. John Fisher SUNY Canton 2-73 St. John Fisher Syracuse SUNY Brockport at SUNY Canton SUNY Canton at Worcester St.	W, 9-4 L, 1-3 (14-10-1) W, 10-2 W, 13-6 W, 4-3 L, 4-7 L, 6-8 L, 4-8	11/2 11/11 11/15 11/16 11/21 11/23 12/3 12/5 12/6	5-76 SUNY Brockport at SUNY Brockport at SUNY Potsdam at SUNY Canton at SUNY Cortland SUNY Canton SUNY Canton SUNY Oswego \$ vs. SUNY Brockport \$ vs. Ithaca	L, 6-7 (ot) L, 0-5 W, 6-3 L, 1-7 W, 4-2 L, 2-10 L, 2-5 L, 4-5 L, 1-8
NA NA 11/29 12/3 12/6 12/9 12/10 12/16 12/18	St. John Fisher SUNY Canton 2-73 St. John Fisher Syracuse SUNY Brockport at SUNY Canton SUNY Canton suny Canton at Worcester St. at Holy Cross	W, 9-4 L, 1-3 (14-10-1) W, 10-2 W, 13-6 W, 4-3 L, 4-7 L, 6-8 L, 4-8 L, 4-8	1975 11/2 11/11 11/15 11/16 11/21 11/23 12/3 12/5 12/6 1/11	5-76 SUNY Brockport at SUNY Brockport at SUNY Potsdam at SUNY Canton at SUNY Cortland SUNY Cortland SUNY Cortland SUNY Ganton SUNY Oswego \$ vs. SUNY Brockport \$ vs. Ithaca Canisius	L, 6-7 (ot) L, 0-5 W, 6-3 L, 1-7 W, 4-2 L, 2-10 L, 2-5 L, 4-5 L, 1-8 W, 14-1
NA NA 1972 11/29 12/3 12/6 12/9 12/10 12/16 12/18 12/22	St. John Fisher SUNY Canton 2-73 St. John Fisher Syracuse SUNY Brockport at SUNY Canton SUNY Canton at Worcester St. at Holy Cross at SUNY Buffalo	W, 9-4 L, 1-3 (14-10-1) W, 10-2 W, 13-6 W, 4-3 L, 4-7 L, 6-8 L, 4-8 L, 4-8 L, 2-10	11/2 11/11 11/15 11/16 11/21 11/23 12/3 12/5 12/6 1/11 1/17	5-76 SUNY Brockport at SUNY Brockport at SUNY Potsdam at SUNY Canton at SUNY Cortland SUNY Cortland SUNY Coswego \$ vs. SUNY Brockport \$ vs. Ithaca Canisius at SUNY Oswego	L, 6-7 (ot) L, 0-5 W, 6-3 L, 1-7 W, 4-2 L, 2-10 L, 2-5 L, 4-5 L, 1-8 W, 14-1 L, 3-7
NA NA 11/29 12/3 12/6 12/9 12/10 12/16 12/18 12/22 1/14	St. John Fisher SUNY Canton 2-73 St. John Fisher Syracuse SUNY Brockport at SUNY Canton SUNY Canton at Worcester St. at Holy Cross at SUNY Buffalo SUNY Brockport	W, 9-4 L, 1-3 (14-10-1) W, 10-2 W, 13-6 W, 4-3 L, 4-7 L, 6-8 L, 4-8 L, 4-8	1975 11/2 11/11 11/15 11/16 11/21 11/23 12/3 12/5 12/6 1/11 1/17 1/20	5-76 SUNY Brockport at SUNY Brockport at SUNY Potsdam at SUNY Canton at SUNY Cartland SUNY Carton SUNY Caston SUNY Brockport \$ vs. SUNY Brockport \$ vs. Ithaca Canisius at SUNY Oswego at SUNY Buffalo	L, 6-7 (ot) L, 0-5 W, 6-3 L, 1-7 W, 4-2 L, 2-10 L, 2-5 L, 4-5 L, 1-8 W, 14-1 L, 3-7 L, 0-7
NA NA 11/29 12/3 12/6 12/10 12/16 12/18 12/22 1/14 1/17	St. John Fisher SUNY Canton 2-73 St. John Fisher Syracuse SUNY Brockport at SUNY Canton SUNY Canton at Worcester St. at Holy Cross at SUNY Buffalo	W, 9-4 L, 1-3 (14-10-1) W, 10-2 W, 13-6 W, 4-3 L, 4-7 L, 6-8 L, 4-8 L, 4-8 L, 2-10 T, 3-3	11/2 11/11 11/15 11/16 11/21 11/23 12/3 12/5 12/6 1/11 1/17	5-76 SUNY Brockport at SUNY Brockport at SUNY Potsdam at SUNY Canton at SUNY Cortland SUNY Cortland SUNY Coswego \$ vs. SUNY Brockport \$ vs. Ithaca Canisius at SUNY Oswego	L, 6-7 (ot) L, 0-5 W, 6-3 L, 1-7 W, 4-2 L, 2-10 L, 2-5 L, 4-5 L, 1-8 W, 14-1 L, 3-7
NA NA 11/29 12/3 12/6 12/9 12/16 12/18 12/22 1/14 1/17 1/20	St. John Fisher SUNY Canton 2-73 St. John Fisher Syracuse SUNY Brockport at SUNY Canton SUNY Canton at Worcester St. at Holy Cross at SUNY Buffalo SUNY Brockport Hobart	W, 9-4 L, 1-3 (14-10-1) W, 10-2 W, 13-6 W, 4-3 L, 4-7 L, 6-8 L, 4-8 L, 4-8 L, 2-10 T, 3-3 W, 6-1	1975 11/2 11/11 11/15 11/16 11/21 11/23 12/3 12/5 12/6 1/11 1/17 1/20 1/23	5-76 SUNY Brockport at SUNY Brockport at SUNY Potsdam at SUNY Canton at SUNY Cortland SUNY Canton SUNY Cswego \$ vs. SUNY Brockport \$ vs. Ithaca Canisius at SUNY Oswego at SUNY Brockport	L, 6-7 (ot) L, 0-5 W, 6-3 L, 1-7 W, 4-2 L, 2-10 L, 2-5 L, 4-5 L, 1-8 W, 14-1 L, 3-7 L, 0-7 W, 8-6
NA NA 11/29 12/3 12/6 12/9 12/10 12/16 12/18 12/22 1/14 1/17 1/20 1/21 1/24	St. John Fisher SUNY Canton 2-73 St. John Fisher Syracuse SUNY Brockport at SUNY Canton SUNY Canton at Worcester St. at Holy Cross at SUNY Buffalo SUNY Brockport Hobart at Lafayette at Lehigh at SUNY Oswego	W, 9-4 L, 1-3 (14-10-1) W, 10-2 W, 13-6 W, 4-3 L, 4-7 L, 6-8 L, 4-8 L, 2-10 T, 3-3 W, 6-1 W, 5-2 W, 10-1 L, 6-7	▶ 1975 11/2 11/11 11/15 11/16 11/21 11/23 12/3 12/3 12/6 1/11 1/17 1/20 1/23 1/31 1/24 2/4 2/8	at SUNY Brockport at SUNY Brockport at SUNY Potsdam at SUNY Canton at SUNY Cortland SUNY Canton SUNY Canton SUNY Sunce \$ vs. SUNY Brockport \$ vs. Ithaca Canisius at SUNY Oswego at SUNY Buffalo SUNY Potsdam at SUNY Geneseo at Elmira SUNY Cortland	L, 6-7 (ot) L, 0-5 W, 6-3 L, 1-7 W, 4-2 L, 2-10 L, 2-5 L, 4-5 L, 1-8 W, 14-1 L, 3-7 L, 0-7 W, 8-6 W, 7-2 L, 3-7 L, 6-7
NA NA 11/29 12/3 12/6 12/9 12/10 12/16 12/18 12/22 1/14 1/17 1/20 1/21 1/21	St. John Fisher SUNY Canton 2-73 St. John Fisher Syracuse SUNY Brockport at SUNY Canton SUNY Canton SUNY Canton SUNY Canton SUNY Canton SUNY Brockport at Holy Cross at SUNY Buffalo SUNY Brockport Hobart at Lafayette at Lehigh at SUNY Oswego at Utica	W, 9-4 L, 1-3 (14-10-1) W, 10-2 W, 13-6 W, 4-3 L, 4-7 L, 6-8 L, 4-8 L, 2-10 T, 3-3 W, 6-1 W, 5-2 W, 10-1 L, 6-7 W, 3-0	▶ 1975 11/2 11/11 11/15 11/16 11/21 11/23 12/3 12/3 12/6 1/11 1/17 1/20 1/23 1/31 2/4 2/8 2/11	5-76 SUNY Brockport at SUNY Brockport at SUNY Potsdam at SUNY Canton at SUNY Cortland SUNY Canton SUNY Oswego \$ vs. SUNY Brockport \$ vs. Ithaca Canisius at SUNY Oswego at SUNY Buffalo SUNY Potsdam at SUNY Geneseo at Elmira SUNY Cortland St. John Fisher	L, 6-7 (ot) L, 0-5 W, 6-3 L, 1-7 W, 4-2 L, 2-10 L, 2-5 L, 4-5 L, 1-8 W, 14-1 L, 3-7 L, 0-7 W, 8-6 W, 7-2 L, 3-7 L, 6-7 W, 9-3
NA NA 1972 11/29 12/3 12/6 12/10 12/16 12/18 12/22 1/14 1/17 1/20 1/21 1/24 1/25 1/31	St. John Fisher SUNY Canton 2-73 St. John Fisher Syracuse SUNY Brockport at SUNY Canton SUNY Canton SUNY Canton at Worcester St. at Holy Cross at SUNY Buffalo SUNY Brockport Hobart at Lafayette at Lehigh at SUNY Oswego at Utica Hobart	W, 9-4 L, 1-3 (14-10-1) W, 10-2 W, 13-6 W, 4-3 L, 4-7 L, 6-8 L, 4-8 L, 4-8 L, 2-10 T, 3-3 W, 6-1 W, 5-2 W, 10-1 L, 6-7 W, 3-0 W, 6-2	▶ 1975 11/2 11/11 11/15 11/16 11/21 11/23 12/3 12/5 12/6 1/11 1/20 1/23 1/31 2/4 2/4 2/8 2/11 2/18	at SUNY Brockport at SUNY Brockport at SUNY Potsdam at SUNY Canton at SUNY Canton SUNY Canton SUNY Canton SUNY Brockport \$ vs. SUNY Oswego at SUNY Oswego at SUNY Buffalo SUNY Potsdam at SUNY Geneseo at Elmira SUNY Cortland St. John Fisher SUNY Geneseo	L, 6-7 (ot) L, 0-5 W, 6-3 L, 1-7 W, 4-2 L, 2-10 L, 2-5 L, 4-5 L, 1-8 W, 14-1 L, 3-7 L, 0-7 W, 8-6 W, 7-2 L, 3-7 L, 6-7 W, 9-3 W, 5-1
NA NA 1972 11/29 12/3 12/6 12/10 12/16 12/18 12/22 1/14 1/17 1/20 1/21 1/24 1/25 1/31 2/2	St. John Fisher SUNY Canton 2-73 St. John Fisher Syracuse SUNY Brockport at SUNY Canton SUNY Canton SUNY Canton at Worcester St. at Holy Cross at SUNY Buffalo SUNY Brockport Hobart at Lafayette at Lehigh at SUNY Oswego at Utica Hobart at Ithaca	W, 9-4 L, 1-3 (14-10-1) W, 10-2 W, 13-6 W, 4-3 L, 4-7 L, 6-8 L, 4-8 L, 2-10 T, 3-3 W, 6-1 W, 5-2 W, 10-1 L, 6-7 W, 3-0 W, 6-2 L, 1-3	▶ 1975 11/2 11/11 11/15 11/16 11/21 11/23 12/3 12/5 12/6 1/11 1/17 1/20 1/23 1/31 1/31 2/4 2/8 2/11 2/18 2/20	at SUNY Brockport at SUNY Brockport at SUNY Potsdam at SUNY Canton at SUNY Canton suny Canton SUNY Canton SUNY Brockport \$ vs. Ithaca Canisius at SUNY Buffalo SUNY Buffalo SUNY Buffalo SUNY Geneseo at Elmira SUNY Cortland St. John Fisher SUNY Geneseo at Canisius	L, 6-7 (ot) L, 0-5 W, 6-3 L, 1-7 W, 4-2 L, 2-10 L, 2-5 L, 4-5 L, 1-8 W, 14-1 L, 3-7 L, 0-7 W, 8-6 W, 7-2 L, 3-7 L, 6-7 W, 9-3 W, 9-3 W, 9-3 W, 9-3 W, 9-1 W,
NA NA 1972 11/29 12/3 12/6 12/10 12/16 12/16 12/18 12/22 1/14 1/17 1/20 1/21 1/24 1/25 1/31 2/2 2/4	St. John Fisher SUNY Canton 2-73 St. John Fisher Syracuse SUNY Brockport at SUNY Canton SUNY Canton SUNY Canton SUNY Canton SUNY Brockport at Holy Cross at SUNY Buffalo SUNY Brockport Hobart at Lafayette at Lehigh at SUNY Oswego at Utica Hobart at Ithaca at Syracuse	W, 9-4 L, 1-3 (14-10-1) W, 10-2 W, 13-6 W, 4-3 L, 4-7 L, 6-8 L, 4-8 L, 2-10 T, 3-3 W, 6-1 W, 5-2 W, 10-1 L, 6-7 W, 3-0 W, 6-2 L, 1-3 W, 7-5	▶ 1975 11/2 11/11 11/15 11/16 11/21 11/23 12/3 12/6 1/11 1/17 1/20 1/23 1/31 2/4 2/8 2/11 2/18 2/20 2/27	at SUNY Brockport at SUNY Brockport at SUNY Potsdam at SUNY Canton at SUNY Cortland SUNY Canton SUNY Canton SUNY Brockport \$ vs. SUNY Brockport \$ vs. Ithaca Canisius at SUNY Oswego at SUNY Buffalo SUNY Geneseo at Elmira SUNY Cortland St. John Fisher SUNY Geneseo at Canisius Lehigh	L, 6-7 (ot) L, 0-5 W, 6-3 L, 1-7 W, 4-2 L, 2-10 L, 2-5 L, 4-5 L, 1-8 W, 14-1 L, 3-7 L, 0-7 W, 8-6 W, 7-2 L, 3-7 L, 6-7 W, 9-3 W, 5-1 W, 4-2 W, 7-6
NA NA 1972 11/29 11/29 12/3 12/6 12/9 12/10 12/16 12/18 12/22 1/14 1/17 1/20 1/21 1/24 1/25 1/31 2/2 2/4 2/7	St. John Fisher SUNY Canton 2-73 St. John Fisher Syracuse SUNY Brockport at SUNY Canton SUNY Canton SUNY Canton SUNY Canton at Worcester St. at Holy Cross at SUNY Buffalo SUNY Brockport Hobart at Lafayette at Lehigh at SUNY Oswego at Utica Hobart at Ithaca at Syracuse SUNY Buffalo	W, 9-4 L, 1-3 (14-10-1) W, 10-2 W, 13-6 W, 4-3 L, 4-7 L, 6-8 L, 4-8 L, 2-10 T, 3-3 W, 6-1 W, 5-2 W, 10-1 L, 6-6-7 W, 3-0 W, 6-2 L, 1-3 W, 7-5 L, 1-13	▶ 1975 11/2 11/11 11/15 11/16 11/21 11/23 12/3 12/5 12/6 1/11 1/20 1/23 1/31 2/4 2/8 2/11 2/18 2/27 2/27 2/28	at SUNY Brockport at SUNY Brockport at SUNY Potsdam at SUNY Canton at SUNY Canton suny Cortland SUNY Canton SUNY Oswego \$ vs. SUNY Brockport \$ vs. Ithaca Canisius at SUNY Buffalo SUNY Potsdam at SUNY Bouffalo SUNY Foreseo at Elmira SUNY Geneseo at Elmira SUNY Geneseo at Canisius Lehigh Lehigh	L, 6-7 (ot) L, 0-5 W, 6-3 L, 1-7 W, 4-2 L, 2-10 L, 2-5 L, 4-5 L, 1-8 W, 14-1 L, 3-7 L, 0-7 W, 8-6 W, 7-2 L, 3-7 L, 6-7 W, 9-3 W, 5-1 W, 4-2 W, 5-4
NA NA NA 1972 11/29 11/29 12/3 12/6 12/9 12/10 12/16 12/18 12/22 1/14 1/17 1/20 1/21 1/24 1/25 1/31 2/2 2/4 2/7 2/11	St. John Fisher SUNY Canton 2-73 St. John Fisher Syracuse SUNY Brockport at SUNY Canton SUNY Canton at Worcester St. at Holy Cross at SUNY Buffalo SUNY Brockport Hobart at Lafayette at Lehigh at SUNY Oswego at Utica Hobart at Ithaca at Syracuse SUNY Buffalo Lafayette	W, 9-4 L, 1-3 (14-10-1) W, 10-2 W, 13-6 W, 4-3 L, 4-7 L, 6-8 L, 4-8 L, 2-10 T, 3-3 W, 6-1 W, 5-2 W, 10-1 L, 6-7 W, 3-0 W, 6-2 L, 1-3 W, 7-5 L, 1-13 W, 15-0	▶ 1975 11/2 11/11 11/15 11/16 11/21 11/23 12/3 12/5 12/6 1/11 1/20 1/23 1/31 1/31 2/4 2/8 2/11 2/18 2/20 2/27 2/28 NA	at SUNY Brockport at SUNY Brockport at SUNY Potsdam at SUNY Canton at SUNY Canton at SUNY Canton SUNY Canton SUNY Brockport svs. SUNY Brockport svs. Ithaca Canisius at SUNY Oswego at SUNY Buffalo SUNY Potsdam at SUNY Geneseo at Elmira SUNY Cortland St. John Fisher SUNY Geneseo at Canisius Lehigh Lehigh SUNY Brockport	L, 6-7 (ot) L, 0-5 W, 6-3 L, 1-7 W, 4-2 L, 2-10 L, 2-5 L, 4-5 L, 1-8 W, 14-1 L, 3-7 L, 0-7 W, 8-6 W, 7-2 L, 3-7 L, 6-7 W, 9-3 W, 5-1 W, 4-2 W, 7-6 W, 7-6 L, 2-7
NA NA 1972 11/29 11/29 12/3 12/6 12/9 12/16 12/16 12/18 12/22 1/14 1/17 1/20 1/24 1/25 1/24 1/25 1/24 1/27 2/4 2/7 2/11	St. John Fisher SUNY Canton 2-73 St. John Fisher Syracuse SUNY Brockport at SUNY Canton SUNY Canton SUNY Canton SUNY Canton at Worcester St. at Holy Cross at SUNY Buffalo SUNY Brockport Hobart at Lafayette at Lehigh at SUNY Oswego at Utica Hobart at Ithaca at Syracuse SUNY Buffalo	W, 9-4 L, 1-3 (14-10-1) W, 10-2 W, 13-6 W, 4-3 L, 4-7 L, 6-8 L, 4-8 L, 2-10 T, 3-3 W, 6-1 W, 5-2 W, 10-1 L, 6-6-7 W, 3-0 W, 6-2 L, 1-3 W, 7-5 L, 1-13	▶ 1975 11/2 11/11 11/15 11/16 11/21 11/23 12/3 12/5 12/6 1/11 1/20 1/23 1/31 2/4 2/8 2/11 2/18 2/27 2/27 2/28	at SUNY Brockport at SUNY Brockport at SUNY Potsdam at SUNY Canton at SUNY Canton suny Cortland SUNY Canton SUNY Oswego \$ vs. SUNY Brockport \$ vs. Ithaca Canisius at SUNY Buffalo SUNY Potsdam at SUNY Bouffalo SUNY Foreseo at Elmira SUNY Geneseo at Elmira SUNY Geneseo at Canisius Lehigh Lehigh	L, 6-7 (ot) L, 0-5 W, 6-3 L, 1-7 W, 4-2 L, 2-10 L, 2-5 L, 4-5 L, 1-8 W, 14-1 L, 3-7 L, 0-7 W, 8-6 W, 7-2 L, 3-7 L, 6-7 W, 9-3 W, 5-1 W, 4-2 W, 5-4
NA NA NA 1972 11/29 11/29 12/3 12/6 12/9 12/10 12/16 12/18 12/22 1/14 1/17 1/20 1/21 1/25 1/31 2/2 2/4 2/7 2/11 2/14 2/7 2/18	St. John Fisher SUNY Canton 2-73 St. John Fisher Syracuse SUNY Brockport at SUNY Canton SUNY Canton SUNY Canton at Worcester St. at Holy Cross at SUNY Buffalo SUNY Brockport Hobart at Lafayette at Lehigh at SUNY Oswego at Utica Hobart at Ithaca at Syracuse SUNY Buffalo Lafayette Utica SUNY Brockport Ithaca	W, 9-4 L, 1-3 (14-10-1) W, 10-2 W, 13-6 W, 4-3 L, 4-7 L, 6-8 L, 4-8 L, 2-10 T, 3-3 W, 6-1 W, 5-2 W, 10-1 L, 6-7 W, 3-0 W, 6-2 L, 1-3 W, 7-5 L, 1-13 W, 15-0 W, 3-0 W, 3-0 W, 4-1 L, 0-4	▶ 1975 11/2 11/11 11/15 11/16 11/21 11/23 12/5 12/6 1/11 1/20 1/23 1/31 2/4 2/8 2/11 2/18 2/20 2/27 8 NA NA	at SUNY Brockport at SUNY Brockport at SUNY Potsdam at SUNY Canton at SUNY Carton suny Carton SUNY Canton SUNY Canton SUNY Brockport svs. Ithaca Canisius at SUNY Buffalo SUNY Buffalo SUNY Potsdam at SUNY Geneseo at Elmira SUNY Cortland St. John Fisher SUNY Geneseo at Canisius Lehigh Lehigh SUNY Brockport Ithaca St. John Fisher A Worcester St.	L, 6-7 (ot) L, 0-5 W, 6-3 L, 1-7 W, 4-2 L, 2-10 L, 2-5 L, 4-5 L, 1-8 W, 14-1 L, 3-7 L, 0-7 W, 8-6 W, 7-2 L, 3-7 W, 9-3 W, 5-1 W, 5-4 W, 7-6 W, 7-6 W, 5-4 L, 2-7 W, 3-2
NA NA 1972 11/29 11/29 12/3 12/6 12/9 12/16 12/16 12/18 12/12 1/14 1/17 1/20 1/21 1/21 1/24 1/25 1/31 2/2 2/4 2/7 2/11 2/14 2/18	St. John Fisher SUNY Canton 2-73 St. John Fisher Syracuse SUNY Brockport at SUNY Canton SUNY Canton SUNY Canton at Worcester St. at Holy Cross at SUNY Buffalo SUNY Brockport Hobart at Lafayette at Lehigh at SUNY Oswego at Utica Hobart at Ithaca at Syracuse SUNY Buffalo Lafayette Utica SUNY Brockport Hobart SUNY Brockport Hobart SUNY Brockport Syracuse SUNY Buffalo Lafayette Utica SUNY Brockport Ithaca St. John Fisher	W, 9-4 L, 1-3 (14-10-1) W, 10-2 W, 13-6 W, 4-3 L, 4-7 L, 6-8 L, 4-8 L, 2-10 T, 3-3 W, 6-1 W, 5-2 W, 10-1 L, 6-7 W, 3-0 W, 6-2 L, 1-3 W, 7-5 L, 1-13 W, 7-5 L, 1-13 L, 0-4 W, 13-4	▶ 1975 11/2 11/11 11/15 11/16 11/21 11/23 12/3 12/3 12/3 12/6 1/11 1/17 1/20 1/23 1/31 1/31 1/31 2/4 2/4 2/8 2/11 2/20 2/27 2/28 NA NA NA S Brockj	at SUNY Brockport at SUNY Brockport at SUNY Potsdam at SUNY Canton at SUNY Cortland SUNY Canton SUNY Canton SUNY Canton SUNY Brockport \$ vs. Ithaca Canisius at SUNY Buffalo SUNY Buffalo SUNY Potsdam at SUNY Geneseo at SUNY Geneseo at Elmira SUNY Cortland St. John Fisher SUNY Geneseo at Canisius Lehigh Lehigh Lehigh SUNY Brockport Ithaca St. John Fisher ^ Worcester St. port Tournament	L, 6-7 (ot) L, 0-5 W, 6-3 L, 1-7 W, 4-2 L, 2-10 L, 2-5 L, 4-5 L, 1-8 W, 14-1 L, 3-7 L, 0-7 W, 8-6 W, 7-2 L, 3-7 L, 6-7 W, 9-3 W, 5-1 W, 4-2 W, 7-6 W, 5-4 L, 2-7 W, 3-2 W, 6-3
NA NA NA 1972 11/29 11/29 12/3 12/6 12/9 12/10 12/16 12/18 12/22 1/14 1/17 1/20 1/24 1/25 1/31 2/2 2/4 2/7 2/11 2/18 2/18 2/21 2/18 2/21 2/18 2/28	St. John Fisher SUNY Canton 2-73 St. John Fisher Syracuse SUNY Brockport at SUNY Canton SUNY Canton SUNY Canton SUNY Canton SUNY Brockport At Holy Cross at SUNY Buffalo SUNY Brockport Hobart at Lafayette at Lehigh at SUNY Oswego at Utica Hobart at Ithaca at Syracuse SUNY Buffalo Lafayette Utica SUNY Brockport Ithaca SUNY Brockport Ithaca St. John Fisher St. John Fisher	W, 9-4 L, 1-3 (14-10-1) W, 10-2 W, 13-6 W, 4-3 L, 4-7 L, 6-8 L, 4-8 L, 2-10 T, 3-3 W, 6-1 W, 5-2 W, 10-1 L, 6-7 W, 3-0 W, 6-2 L, 1-13 W, 7-5 L, 1-13 W, 15-0 W, 3-0 W, 4-1 L, 0-4 W, 13-5	▶ 1975 11/2 11/11 11/15 11/16 11/21 11/23 12/3 12/3 12/3 12/6 1/11 1/17 1/20 1/23 1/31 1/31 1/31 2/4 2/4 2/8 2/11 2/20 2/27 2/28 NA NA NA S Brockj	at SUNY Brockport at SUNY Brockport at SUNY Potsdam at SUNY Canton at SUNY Carton suny Carton SUNY Canton SUNY Canton SUNY Brockport svs. Ithaca Canisius at SUNY Buffalo SUNY Buffalo SUNY Potsdam at SUNY Geneseo at Elmira SUNY Cortland St. John Fisher SUNY Geneseo at Canisius Lehigh Lehigh SUNY Brockport Ithaca St. John Fisher A Worcester St.	L, 6-7 (ot) L, 0-5 W, 6-3 L, 1-7 W, 4-2 L, 2-10 L, 2-5 L, 4-5 L, 1-8 W, 14-1 L, 3-7 L, 0-7 W, 8-6 W, 7-2 L, 3-7 L, 6-7 W, 9-3 W, 5-1 W, 4-2 W, 7-6 W, 5-4 L, 2-7 W, 3-2 W, 6-3
NA NA NA 1972 11/29 11/29 12/3 12/6 12/9 12/10 12/16 12/18 12/22 1/14 1/17 1/20 1/24 1/25 1/31 2/2 2/4 2/7 2/11 2/18 2/18 2/21 2/18 2/21 2/18 2/28	St. John Fisher SUNY Canton 2-73 St. John Fisher Syracuse SUNY Brockport at SUNY Canton SUNY Canton SUNY Canton at Worcester St. at Holy Cross at SUNY Buffalo SUNY Brockport Hobart at Lafayette at Lehigh at SUNY Oswego at Utica Hobart at Ithaca at Syracuse SUNY Buffalo Lafayette Utica SUNY Brockport Hobart SUNY Brockport Hobart SUNY Brockport Syracuse SUNY Buffalo Lafayette Utica SUNY Brockport Ithaca St. John Fisher	W, 9-4 L, 1-3 (14-10-1) W, 10-2 W, 13-6 W, 4-3 L, 4-7 L, 6-8 L, 4-8 L, 2-10 T, 3-3 W, 6-1 W, 5-2 W, 10-1 L, 6-7 W, 3-0 W, 6-2 L, 1-3 W, 7-5 L, 1-13 W, 7-5 L, 1-13 L, 0-4 W, 13-4	▶ 1975 11/2 11/11 11/15 11/16 11/21 11/23 12/5 12/6 1/11 1/20 1/23 1/31 2/4 2/8 2/11 2/18 2/20 2/27 8 NA NA NA \$ Brocks ^ ECAC	at SUNY Brockport at SUNY Brockport at SUNY Potsdam at SUNY Canton at SUNY Carton at SUNY Carton SUNY Canton SUNY Canton SUNY Brockport svs. Ithaca Canisius at SUNY Buffalo SUNY Buffalo SUNY Potsdam at SUNY Geneseo at Elmira SUNY Cortland St. John Fisher SUNY Geneseo at Canisius Lehigh Lehigh SUNY Brockport Ithaca St. John Fisher A Worcester St. port Tournament C Tournament	L, 6-7 (ot) L, 0-5 W, 6-3 L, 1-7 W, 4-2 L, 2-10 L, 2-5 L, 4-5 L, 1-8 W, 14-1 L, 3-7 L, 0-7 W, 8-6 W, 7-2 L, 3-7 L, 6-7 W, 9-3 W, 5-1 W, 4-2 W, 5-4 L, 2-7 W, 3-2 W, 3-2 L, 0-11
NA NA 1972 11/29 11/29 12/3 12/6 12/9 12/10 12/16 12/18 12/12 1/14 1/17 1/20 1/21 1/21 1/24 1/25 1/31 2/2 2/4 2/11 2/14 2/18 2/18 2/2 2/4 2/11 2/18 2/2 2/4 2/2 2/3 2/4 2/2 2/3 2/3 2/3 3/4	St. John Fisher SUNY Canton 2-73 St. John Fisher Syracuse SUNY Brockport at SUNY Canton SUNY Canton SUNY Canton at Worcester St. at Holy Cross at SUNY Buffalo SUNY Brockport Hobart at Lafayette at Lehigh at SUNY Oswego at Utica Hobart at Ithaca at Syracuse SUNY Buffalo Lafayette Utica SUNY Buffalo Lafayette Utica SUNY Buffalo Lafayette Utica SUNY Brockport Ithaca St. John Fisher St. John Fisher SUNY Brockport	W, 9-4 L, 1-3 (14-10-1) W, 10-2 W, 13-6 W, 4-3 L, 4-7 L, 6-8 L, 4-8 L, 2-10 T, 3-3 W, 6-1 W, 5-2 W, 10-1 L, 6-7 W, 3-0 W, 6-2 L, 1-3 W, 7-5 L, 1-13 W, 7-5 L, 1-13 W, 13-4 W, 13-4 W, 13-5 L, 2-6	▶ 1975 11/2 11/11 11/15 11/16 11/21 11/23 12/3 12/5 12/6 1/11 1/17 1/20 1/23 1/31 1/31 1/31 2/4 2/8 2/11 2/18 2/20 2/27 2/28 NA NA NA S Brockj ^ ECAC	at SUNY Brockport at SUNY Brockport at SUNY Potsdam at SUNY Canton at SUNY Canton at SUNY Canton suny Canton SUNY Canton SUNY Brockport \$ vs. Ithaca Canisius at SUNY Oswego at SUNY Buffalo SUNY Buffalo SUNY Potsdam at SUNY Geneseo at Elmira SUNY Cortland St. John Fisher SUNY Geneseo at Canisius Lehigh Lehigh SUNY Brockport Ithaca St. John Fisher A Worcester St. port Tournament C Tournament	L, 6-7 (ot) L, 0-5 W, 6-3 L, 1-7 W, 4-2 L, 2-10 L, 2-5 L, 4-5 L, 1-8 W, 14-1 L, 3-7 L, 0-7 W, 8-6 W, 7-2 L, 3-7 L, 9-3 W, 5-1 W, 4-2 W, 7-6 W, 5-4 L, 2-7 W, 3-2 W, 6-3 L, 0-11
NA NA 1972 11/29 11/29 12/3 12/6 12/9 12/16 12/16 12/18 12/22 1/14 1/17 1/20 11/24 1/25 1/31 2/2 2/4 2/7 2/14 2/18 2/18 2/18 2/2 2/11 2/14 2/18 2/18 2/18 2/2 2/11 2/14 2/18 2/18 2/18 2/2 2/11 2/14 2/18 2/18 2/18 2/18 2/18 2/18 2/18 2/18	St. John Fisher SUNY Canton 2-73 St. John Fisher Syracuse SUNY Brockport at SUNY Canton SUNY Canton SUNY Canton at Worcester St. at Holy Cross at SUNY Buffalo SUNY Brockport Hobart at Lafayette at Lehigh at SUNY Oswego at Utica Hobart at Ithaca at Syracuse SUNY Buffalo Lafayette Utica SUNY Buffalo Lafayette Utica SUNY Buffalo Lafayette Utica SUNY Brockport Ithaca St. John Fisher St. John Fisher SUNY Brockport	W, 9-4 L, 1-3 (14-10-1) W, 10-2 W, 13-6 W, 4-3 L, 4-7 L, 6-8 L, 4-8 L, 2-10 T, 3-3 W, 6-1 W, 5-2 W, 10-1 L, 6-7 W, 3-0 W, 6-2 L, 1-13 W, 7-5 L, 1-13 W, 15-0 W, 3-0 W, 4-1 L, 0-4 W, 13-5	▶ 1975 11/2 11/11 11/15 11/16 11/21 11/23 12/5 12/6 1/11 1/20 1/23 1/31 2/4 2/8 2/11 2/18 2/20 2/27 8 NA NA NA \$ Brocks ^ ECAC	at SUNY Brockport at SUNY Brockport at SUNY Potsdam at SUNY Canton at SUNY Carton at SUNY Carton SUNY Canton SUNY Canton SUNY Brockport svs. Ithaca Canisius at SUNY Buffalo SUNY Buffalo SUNY Potsdam at SUNY Geneseo at Elmira SUNY Cortland St. John Fisher SUNY Geneseo at Canisius Lehigh Lehigh SUNY Brockport Ithaca St. John Fisher A Worcester St. port Tournament C Tournament	L, 6-7 (ot) L, 0-5 W, 6-3 L, 1-7 W, 4-2 L, 2-10 L, 2-5 L, 4-5 L, 1-8 W, 14-1 L, 3-7 L, 0-7 W, 8-6 W, 7-2 L, 3-7 L, 6-7 W, 5-1 W, 5-1 W, 5-4 L, 2-7 W, 3-2 W, 5-4 L, 2-7 W, 3-2 L, 0-11
NA NA 1972 11/29 11/29 12/3 12/6 12/9 12/16 12/18 12/22 11/4 1/17 1/20 1/21 1/24 1/25 1/31 2/2 2/2 2/4 2/7 2/11 2/18 2/21 2/18 2/21 2/18 2/21 2/25 2/28 3/4	St. John Fisher SUNY Canton 2-73 St. John Fisher Syracuse SUNY Brockport at SUNY Canton SUNY Canton SUNY Canton SUNY Brockport At Holy Cross at SUNY Buffalo SUNY Brockport Hobart at Lafayette at Lehigh at SUNY Oswego at Utica Hobart at Ithaca at Syracuse SUNY Buffalo Lafayette Utica SUNY Buffalo Lafayette Utica SUNY Brockport Ithaca SUNY Brockport Ithaca St. John Fisher St. John Fisher St. John Fisher SUNY Brockport Lohn Fisher SUNY Brockport Rutgers Rutgers Rutgers	W, 9-4 L, 1-3 (14-10-1) W, 10-2 W, 13-6 W, 4-3 L, 4-7 L, 6-8 L, 4-8 L, 2-10 T, 3-3 W, 6-1 W, 5-2 W, 10-1 L, 6-7 W, 3-0 W, 6-2 L, 1-13 W, 7-5 L, 1-13 W, 15-0 W, 3-0 W, 4-1 L, 0-4 W, 13-5 L, 2-6 (11-13-0)	▶ 1975 11/2 11/11 11/15 11/16 11/21 11/23 12/3 12/5 12/6 1/11 1/17 1/20 1/23 1/31 2/4 2/8 2/11 2/4 2/20 2/27 2/27 2/28 NA NA NA NA S Brocky ► ECAC 11/5	at SUNY Brockport at SUNY Brockport at SUNY Potsdam at SUNY Canton at SUNY Canton at SUNY Canton suny Canton SUNY Canton SUNY Brockport \$ vs. Ithaca Canisius at SUNY Buffalo SUNY Buffalo SUNY Buffalo SUNY Fotsdam at SUNY Geneseo at SUNY Geneseo at Elmira SUNY Cortland St. John Fisher SUNY Geneseo at Canisius Lehigh Lehigh SUNY Brockport Ithaca St. John Fisher ^ Worcester St. port Tournament C Tournament Tournament Tournament Tournament	L, 6-7 (ot) L, 0-5 W, 6-3 L, 1-7 W, 4-2 L, 2-10 L, 2-5 L, 4-5 L, 1-8 W, 14-1 L, 3-7 L, 0-7 W, 8-6 W, 7-2 L, 3-7 L, 6-7 W, 9-3 W, 5-1 W, 5-4 L, 2-7 L, 2-9
NA NA 1972 11/29 11/29 12/3 12/6 12/9 12/16 12/16 12/18 12/22 1/14 1/17 1/20 1/24 1/25 1/24 1/25 1/24 2/7 2/11 2/14 2/18 2/18 1/10 11/10 11/11 11/11	St. John Fisher SUNY Canton 2-73 St. John Fisher Syracuse SUNY Brockport at SUNY Canton SUNY Canton SUNY Canton SUNY Canton at Worcester St. at Holy Cross at SUNY Buffalo SUNY Brockport Hobart at Lafayette at Lehigh at SUNY Oswego at Utica Hobart at Ithaca Hobart at Ithaca at Syracuse SUNY Buffalo Lafayette Utica SUNY Brockport Ithaca St. John Fisher St. John Fisher St. John Fisher SUNY Brockport Lef4 Rutgers Rutgers Rutgers Rutgers at SUNY Canton	W, 9-4 L, 1-3 (14-10-1) W, 10-2 W, 13-6 W, 4-3 L, 4-7 L, 6-8 L, 4-8 L, 2-10 T, 3-3 W, 6-1 W, 5-2 W, 10-1 L, 6-7 W, 3-0 W, 6-2 L, 1-3 W, 7-5 L, 1-13 W, 15-0 W, 3-0 W, 4-1 L, 0-4 W, 13-4 W, 13-5 L, 2-6 (11-13-0) W, 7-0 W, 14-4 L, 3-8	▶ 1975 11/2 11/11 11/15 11/16 11/21 11/23 12/3 12/3 12/3 12/3 12/6 1/11 1/17 1/20 1/23 1/31 1/31 2/4 2/4 2/18 2/11 2/20 2/27 2/28 NA NA NA NA S Brock ↑ ECAC 11/5 11/14 11/21	at SUNY Brockport at SUNY Brockport at SUNY Potsdam at SUNY Canton at SUNY Canton at SUNY Canton suny Canton SUNY Canton SUNY Brockport \$ vs. Ithaca Canisius at SUNY Buffalo SUNY Buffalo SUNY Buffalo SUNY Fotsdam at SUNY Geneseo at SUNY Geneseo at Elmira SUNY Cortland St. John Fisher SUNY Geneseo at Canisius Lehigh Lehigh Lehigh SUNY Brockport Ithaca St. John Fisher A Worcester St. port Tournament Tournament Tournament S-77 at SUNY Cortland Elmira SUNY Canton St. John Fisher	L, 6-7 (ot) L, 0-5 W, 6-3 L, 1-7 W, 4-2 L, 2-10 L, 2-5 L, 4-5 L, 1-8 W, 14-1 L, 3-7 L, 0-7 W, 8-6 W, 7-2 L, 3-7 L, 6-7 W, 9-3 W, 5-1 W, 4-2 W, 7-6 W, 5-4 L, 2-7 W, 6-3 L, 0-11
NA NA 1972 11/29 11/29 12/3 12/6 12/9 12/16 12/16 12/18 12/22 1/14 1/17 1/20 1/24 1/25 1/31 2/2 2/4 2/7 2/14 2/18 2/21 2/14 2/18 2/21 1/11 1/14 1/17 1/10 1/10 1/11 1/10 1/11 1/11 1/11	St. John Fisher SUNY Canton 2-73 St. John Fisher Syracuse SUNY Brockport at SUNY Canton SUNY Canton SUNY Canton SUNY Canton SUNY Brockport At Holy Cross at SUNY Buffalo SUNY Brockport Hobart at Lafayette at Lehigh at SUNY Oswego at Utica Hobart at Ithaca at Syracuse SUNY Buffalo Lafayette Utica SUNY Brockport Ithaca SUNY Brockport Ithaca St. John Fisher St. John Fisher SUNY Brockport Ithaca St. John Fisher SUNY Brockport Ithaca SUNY Brockport Ithaca SUNY Brockport Ithaca SUNY Brockport Ithaca St. John Fisher SUNY Canton St. John Fisher	W, 9-4 L, 1-3 (14-10-1) W, 10-2 W, 13-6 W, 4-3 L, 4-7 L, 6-8 L, 4-8 L, 2-10 T, 3-3 W, 6-1 W, 5-2 W, 10-1 L, 6-7 W, 3-0 W, 6-2 L, 1-13 W, 7-5 L, 1-13 W, 15-0 W, 3-0 W, 4-1 L, 0-4 W, 13-5 L, 2-6 (11-13-0) W, 7-0 W, 14-4 L, 3-8 W, 10-1	▶ 1975 11/2 11/11 11/15 11/16 11/21 11/23 12/3 12/5 12/6 1/11 1/20 1/23 1/31 2/4 2/8 2/11 2/18 2/20 2/27 2/27 2/28 NA NA NA NA S Brocke 1/15 11/14 11/21 12/8 12/3 12/3 12/3 12/3 12/3 12/3 12/3 12/3	at SUNY Brockport at SUNY Brockport at SUNY Potsdam at SUNY Canton at SUNY Canton at SUNY Canton suny Coswego \$ vs. SUNY Brockport \$ vs. Ithaca Canisius at SUNY Buffalo SUNY Oswego at SUNY Buffalo SUNY Potsdam at SUNY Geneseo at Elmira SUNY Geneseo at Elmira SUNY Geneseo at Canisius Lehigh Lehigh SUNY Brockport Ithaca St. John Fisher ^ Worcester St. port Tournament Tournament Tournament Tournament SUNY Cortland Elmira SUNY Cortland Elmira SUNY Cortland SUNY Cortland SUNY Cortland SUNY Cortland SUNY Cortland	L, 6-7 (ot) L, 0-5 W, 6-3 L, 1-7 W, 4-2 L, 2-10 L, 2-5 L, 4-5 L, 1-8 W, 14-1 L, 3-7 L, 0-7 L, 6-7 W, 9-3 W, 5-1 W, 5-4 L, 2-7 W, 5-4 L, 2-7 W, 6-3 L, 0-11
NA NA 1972 11/29 11/29 12/3 12/6 12/9 12/16 12/16 12/18 12/12 1/14 1/17 1/20 1/21 1/24 1/25 2/4 2/11 2/14 2/12 2/18 2/22 2/18 2/21 1/31 2/2 2/18 2/21 1/31 1/14 1/15 1/10 11/11 11/18 11/18 11/28 11/30	St. John Fisher SUNY Canton 2-73 St. John Fisher Syracuse SUNY Brockport at SUNY Canton SUNY Canton SUNY Canton SUNY Canton SUNY Canton SUNY Brockport At Holy Cross at SUNY Buffalo SUNY Brockport Hobart at Lafayette at Lehigh at SUNY Oswego at Utica Hobart at Ithaca at Syracuse SUNY Buffalo Lafayette Utica SUNY Brockport Ithaca St. John Fisher St. John Fisher SUNY Brockport 1-74 Rutgers Rutgers at SUNY Canton St. John Fisher at SUNY Buffalo	W, 9-4 L, 1-3 (14-10-1) W, 10-2 W, 13-6 W, 4-3 L, 4-7 L, 6-8 L, 4-8 L, 2-10 T, 3-3 W, 6-1 W, 5-2 W, 10-1 L, 6-7 W, 3-0 W, 6-2 L, 1-3 W, 7-5 L, 1-13 W, 15-0 W, 3-0 W, 4-1 L, 0-4 W, 13-4 U, 13-5 L, 2-6 (11-13-0) W, 7-0 W, 14-4 L, 3-8 W, 10-1 L, 0-5	▶ 1975 11/2 11/11 11/15 11/16 11/21 11/23 12/5 12/6 1/11 1/20 1/23 1/31 2/4 2/8 2/11 2/4 2/8 2/11 2/20 2/27 8 NA NA NA NA S Brocky ^ ECAC 11/5 11/14 11/21 12/8 12/12 11/23 11/31 13/31 1	at SUNY Brockport at SUNY Brockport at SUNY Potsdam at SUNY Canton at SUNY Canton suny Canton suny Canton suny Cortland suny Erockport suny Brockport suny Buffalo suny Buffalo suny Buffalo suny Potsdam at SUNY Geneseo at Elmira suny Geneseo at Elmira suny Geneseo at Canisius Lehigh Lehigh Suny Buffalo suny Fortland st. John Fisher suny Geneseo at Canisius Lehigh suny Brockport Ithaca st. John Fisher A Worcester St. port Tournament Tournament Tournament St. John Fisher A Worcester St. port Tournament St. John Fisher Suny Geneseo suny Canton st. John Fisher	L, 6-7 (ot) L, 0-5 W, 6-3 L, 1-7 W, 4-2 L, 2-10 L, 2-5 L, 4-5 L, 1-8 W, 14-1 L, 3-7 L, 0-7 W, 8-6 W, 7-2 L, 3-7 L, 6-7 W, 5-1 W, 4-2 W, 7-6 W, 5-4 L, 2-7 W, 3-2 W, 6-3 L, 0-11 (6-16-0) L, 2-9 L, 0-5 L, 5-7 W, 8-2 L, 4-10 L, 1-3
NA NA 1972 11/29 11/29 11/29 12/3 12/6 12/9 12/16 12/16 12/18 12/12 1/14 1/17 1/20 1/21 1/24 1/25 1/31 2/2 2/4 2/7 2/11 2/14 2/18 1/25 2/2 1/3 1/10 11/10 11/18 11/28 11/28 11/28 11/26	St. John Fisher SUNY Canton 2-73 St. John Fisher Syracuse SUNY Brockport at SUNY Canton SUNY Canton SUNY Canton SUNY Buffalo SUNY Buffalo SUNY Brockport Hobart at Lafayette at Lehigh at SUNY Oswego at Utica Hobart at Ithaca Hobart at Ithaca SUNY Buffalo Lafayette Utica SUNY Buffalo Lafayette Abbart SUNY Buffalo Lafayette SUNY Buffalo Lafayette SUNY Buffalo Lafayette SUNY Brockport Lafayette Utica SUNY Brockport Lafayette SUNY Brockport Lafayette Utica SUNY Brockport Lafayette L	W, 9-4 L, 1-3 (14-10-1) W, 10-2 W, 13-6 W, 4-3 L, 4-8 L, 4-8 L, 4-8 L, 2-10 T, 3-3 W, 6-1 W, 5-2 W, 10-1 L, 6-7 W, 3-0 W, 6-2 L, 1-3 W, 7-5 L, 1-13 W, 13-4 W, 13-5 L, 2-6 (11-13-0) W, 7-0 W, 14-4 L, 3-8 W, 10-1 L, 0-5 W, 7-3	▶ 1975 11/2 11/11 11/15 11/16 11/21 11/23 12/3 12/3 12/3 12/5 12/6 1/11 1/17 1/20 1/23 1/31 1/31 2/4 2/8 2/11 2/4 2/8 2/18 2/20 2/27 2/28 NA NA NA S Brockj ^ ECAĆ 11/5 11/15 11/16 11/21 12/8 12/10	at SUNY Brockport at SUNY Brockport at SUNY Potsdam at SUNY Canton at SUNY Canton at SUNY Canton suny Canton SUNY Canton SUNY Brockport \$ vs. Ithaca Canisius at SUNY Buffalo SUNY Buffalo SUNY Potsdam at SUNY Geneseo at Elmira SUNY Cortland St. John Fisher SUNY Geneseo at Canisius Lehigh Lehigh SUNY Brockport Ithaca St. John Fisher A Worcester St. port Tournament Tournament Tournament SUNY Cortland Elmira SUNY Cortland St. John Fisher A Worcester St. port Tournament St. John Fisher A Worcester St. port Tournament St. John Fisher at SUNY Cortland Elmira SUNY Canton St. John Fisher at SUNY Geneseo SUNY Plattsburgh at SUNY Brockport	L, 6-7 (ot) L, 0-5 W, 6-3 L, 1-7 W, 4-2 L, 2-10 L, 2-5 L, 4-5 L, 1-8 W, 14-1 L, 3-7 L, 0-7 W, 8-6 W, 7-2 L, 3-7 L, 6-7 W, 9-3 W, 5-1 W, 4-2 W, 7-6 W, 5-4 L, 2-7 W, 3-2 W, 6-3 L, 0-11 (6-16-0) L, 2-9 L, 0-5 L, 5-7 W, 8-2 L, 4-10 L, 1-3 L, 8-12
NA NA NA 1972 11/29 11/29 12/3 12/6 12/9 12/16 12/16 12/18 12/22 1/14 1/17 1/20 1/24 1/25 1/31 2/2 2/4 2/7 2/14 2/18 2/18 2/21 2/14 2/18 2/18 1/10 11/11 11/18 11/28 11/30 11/19 11/18 11/28	St. John Fisher SUNY Canton 2-73 St. John Fisher Syracuse SUNY Brockport at SUNY Canton SUNY Canton SUNY Canton SUNY Canton SUNY Brockport At Holy Cross at SUNY Buffalo SUNY Brockport Hobart at Lafayette at Lehigh at SUNY Oswego at Utica Hobart at Ithaca at Syracuse SUNY Buffalo Lafayette Utica SUNY Buffalo Lafayette Utica SUNY Brockport Ithaca St. John Fisher SUNY Brockport 2-74 Rutgers Rutgers at SUNY Canton St. John Fisher at SUNY Canton St. John Fisher at SUNY Buffalo St. John Fisher	W, 9-4 L, 1-3 (14-10-1) W, 10-2 W, 13-6 W, 4-3 L, 4-7 L, 6-8 L, 4-8 L, 2-10 T, 3-3 W, 6-1 W, 5-2 W, 10-1 L, 6-7 W, 3-0 W, 6-2 L, 1-3 W, 7-5 L, 1-13 W, 15-0 W, 3-0 W, 4-1 L, 0-4 W, 13-4 W, 13-5 L, 2-6 (11-13-0) W, 7-0 W, 14-4 L, 3-8 W, 10-1 L, 0-5 L, 2-6	▶ 1975 11/2 11/11 11/15 11/16 11/21 11/23 12/3 12/5 12/6 1/11 1/17 1/20 1/23 1/31 1/31 2/4 2/8 2/11 2/18 2/11 2/18 2/20 2/27 2/28 NA	at SUNY Brockport at SUNY Brockport at SUNY Potsdam at SUNY Canton at SUNY Canton at SUNY Canton suny Canton SUNY Canton SUNY Canton SUNY Brockport \$ vs. Ithaca Canisius at SUNY Buffalo SUNY Buffalo SUNY Potsdam at SUNY Geneseo at SUNY Geneseo at Elmira SUNY Cortland St. John Fisher SUNY Geneseo at Canisius Lehigh Lehigh SUNY Brockport Ithaca St. John Fisher A Worcester St. port Tournament Tournament Tournament S-77 at SUNY Cortland Elmira SUNY Cortland SUNY Geneseo SUNY Plattsburgh at SUNY Brockport Canisius	L, 6-7 (ot) L, 0-5 W, 6-3 L, 1-7 W, 4-2 L, 2-10 L, 2-5 L, 4-5 L, 1-8 W, 14-1 L, 3-7 L, 0-7 W, 8-6 W, 7-2 L, 3-7 L, 6-7 W, 9-3 W, 5-1 W, 4-2 W, 5-4 L, 2-7 W, 6-3 L, 0-11 (6-16-0) L, 2-9 L, 0-5 L, 5-7 W, 8-2 L, 4-10 L, 1-3 L, 8-12 W, 5-1
NA NA NA 1972 11/29 11/29 12/3 12/6 12/9 12/16 12/18 12/16 12/18 12/22 11/14 1/17 1/20 1/21 1/24 1/25 1/31 2/2 2/4 2/7 2/11 2/18 2/21 2/14 2/18 2/21 1/10 11/11 11/18 11/28 11/30 12/6 12/9 12/15	St. John Fisher SUNY Canton 2-73 St. John Fisher Syracuse SUNY Brockport at SUNY Canton SUNY Canton SUNY Canton SUNY Canton SUNY Canton SUNY Brockport At Holy Cross at SUNY Buffalo SUNY Brockport Hobart at Lafayette at Lehigh at SUNY Oswego at Utica Hobart at Ithaca at Syracuse SUNY Buffalo Lafayette Utica SUNY Buffalo Lafayette Utica SUNY Brockport Ithaca St. John Fisher St. John Fisher SUNY Brockport St. John Fisher SUNY Buffalo St. John Fisher at SUNY Canton St. John Fisher Ithaca at SUNY Oswego	W, 9-4 L, 1-3 (14-10-1) W, 10-2 W, 13-6 W, 4-3 L, 4-7 L, 6-8 L, 4-8 L, 2-10 T, 3-3 W, 6-1 W, 5-2 W, 10-1 L, 6-7 W, 3-0 W, 6-2 L, 1-3 W, 7-5 L, 1-13 W, 15-0 W, 3-0 W, 4-1 L, 0-4 W, 13-5 L, 2-6 (11-13-0) W, 7-0 W, 14-4 L, 3-8 W, 10-1 L, 0-5 W, 7-3 L, 2-6 L, 2-9	▶ 1975 11/2 11/11 11/15 11/16 11/21 11/23 12/3 12/5 12/6 1/11 11/20 1/23 12/4 2/8 2/11 2/4 2/8 2/11 2/18 2/20 2/27 2/28 NA NA NA % Brock ↑ ECAC ▶ 1976 11/5 11/14 11/21 12/8 12/10 12/12 12/16 1/9 1/13	at SUNY Brockport at SUNY Brockport at SUNY Brockport at SUNY Potsdam at SUNY Canton at SUNY Canton SUNY Canton SUNY Canton SUNY Brockport \$ vs. Ithaca Canisius at SUNY Buffalo SUNY Buffalo SUNY Buffalo SUNY Fotsdam at SUNY Geneseo at Elmira SUNY Cortland St. John Fisher SUNY Geneseo at Canisius Lehigh Lehigh SUNY Brockport Ithaca St. John Fisher A Worcester St. port Tournament Tournament Tournament Tournament SUNY Cortland Elmira SUNY Canton St. John Fisher at SUNY Cortland Elmira SUNY Canton St. John Fisher at SUNY Canton St. John Fisher at SUNY Geneseo SUNY Plattsburgh at SUNY Geneseo SUNY Plattsburgh at SUNY Brockport Canisius at Brock	L, 6-7 (ot) L, 0-5 W, 6-3 L, 1-7 W, 4-2 L, 2-10 L, 2-5 L, 4-5 L, 1-8 W, 14-1 L, 3-7 L, 0-7 W, 8-6 W, 7-2 L, 3-7 L, 6-7 W, 5-1 W, 4-2 W, 5-4 L, 2-7 W, 3-2 W, 5-3 L, 0-11 (6-16-0) L, 2-9 L, 0-5 L, 5-7 W, 8-2 L, 4-10 L, 1-3 L, 8-12 W, 5-1 L, 2-13
NA NA 1972 11/29 11/29 11/29 12/3 12/6 12/9 12/16 12/16 12/18 12/12 1/14 1/17 1/20 1/21 1/24 1/25 1/31 2/2 2/4 2/7 2/11 2/14 2/18 1/25 1/31 1/21 1/31 1/22 1/4 2/7 2/11 1/10 11/10 11/11 11/18 11/28 11/28 11/28 11/28 11/28 11/29	St. John Fisher SUNY Canton 2-73 St. John Fisher Syracuse SUNY Brockport at SUNY Canton SUNY Canton SUNY Canton SUNY Canton SUNY Brockport At Holy Cross at SUNY Buffalo SUNY Brockport Hobart at Lafayette at Lehigh at SUNY Oswego at Utica Hobart at Ithaca at Syracuse SUNY Buffalo Lafayette Utica SUNY Buffalo Lafayette Utica SUNY Brockport Ithaca St. John Fisher SUNY Brockport 2-74 Rutgers Rutgers at SUNY Canton St. John Fisher at SUNY Canton St. John Fisher at SUNY Buffalo St. John Fisher	W, 9-4 L, 1-3 (14-10-1) W, 10-2 W, 13-6 W, 4-3 L, 4-7 L, 6-8 L, 4-8 L, 2-10 T, 3-3 W, 6-1 W, 5-2 W, 10-1 L, 6-7 W, 3-0 W, 6-2 L, 1-3 W, 7-5 L, 1-13 W, 15-0 W, 3-0 W, 4-1 L, 0-4 W, 13-4 W, 13-5 L, 2-6 (11-13-0) W, 7-0 W, 14-4 L, 3-8 W, 10-1 L, 0-5 L, 2-6	▶ 1975 11/2 11/11 11/15 11/16 11/21 11/23 12/3 12/5 12/6 1/11 1/17 1/20 1/23 1/31 1/31 2/4 2/8 2/11 2/18 2/11 2/18 2/20 2/27 2/28 NA	at SUNY Brockport at SUNY Brockport at SUNY Potsdam at SUNY Canton at SUNY Canton at SUNY Canton suny Canton SUNY Canton SUNY Canton SUNY Brockport \$ vs. Ithaca Canisius at SUNY Buffalo SUNY Buffalo SUNY Potsdam at SUNY Geneseo at SUNY Geneseo at Elmira SUNY Cortland St. John Fisher SUNY Geneseo at Canisius Lehigh Lehigh SUNY Brockport Ithaca St. John Fisher A Worcester St. port Tournament Tournament Tournament S-77 at SUNY Cortland Elmira SUNY Cortland SUNY Geneseo SUNY Plattsburgh at SUNY Brockport Canisius	L, 6-7 (ot) L, 0-5 W, 6-3 L, 1-7 W, 4-2 L, 2-10 L, 2-5 L, 4-5 L, 1-8 W, 14-1 L, 3-7 L, 0-7 W, 8-6 W, 7-2 L, 3-7 L, 6-7 W, 9-3 W, 5-1 W, 4-2 W, 5-4 L, 2-7 W, 6-3 L, 0-11 (6-16-0) L, 2-9 L, 0-5 L, 5-7 W, 8-2 L, 4-10 L, 1-3 L, 8-12 W, 5-1
NA NA NA 1972 11/29 11/29 11/29 12/3 12/6 12/9 12/16 12/18 12/22 1/14 1/17 1/20 1/24 1/25 1/31 1/24 1/25 1/31 2/2 2/4 2/7 2/14 2/18 2/21 1/11 1/10 11/11 11/18 11/28 11/30 11/11 11/18 11/28 11/30 11/11 11/18 11/18 11/18 11/19 11/19 11/19 11/19	St. John Fisher SUNY Canton 2-73 St. John Fisher Syracuse SUNY Brockport at SUNY Canton SUNY Canton SUNY Canton SUNY Canton SUNY Brockport at Worcester St. at Holy Cross at SUNY Buffalo SUNY Brockport Hobart at Lafayette at Lehigh at SUNY Oswego at Utica Hobart at Ithaca at Syracuse SUNY Buffalo Lafayette Utica SUNY Buffalo Lafayette Utica SUNY Brockport Ithaca A SUNY Canton St. John Fisher at SUNY Canton St. John Fisher at SUNY Canton St. John Fisher Ithaca at SUNY Oswego Hobart Hobart at Elmira	W, 9-4 L, 1-3 (14-10-1) W, 10-2 W, 13-6 W, 4-3 L, 4-8 L, 4-8 L, 2-10 T, 3-3 W, 6-1 W, 5-2 W, 10-1 L, 6-7 W, 3-0 W, 6-2 L, 1-3 W, 7-5 L, 1-13 W, 15-0 W, 3-0 W, 4-1 L, 0-4 W, 13-5 L, 2-6 (11-13-0) W, 7-0 W, 14-4 L, 3-8 W, 10-1 L, 0-5 W, 7-3 L, 2-6 L, 2-9 W, 14-1 W, 11-3 L, 4-6	▶ 1975 11/2 11/11 11/15 11/16 11/21 11/23 12/3 12/5 12/6 1/11 1/17 1/20 1/23 12/4 2/8 2/11 2/18 2/20 2/27 2/28 NA NA NA % Brockg	at SUNY Brockport at SUNY Brockport at SUNY Potsdam at SUNY Canton at SUNY Canton at SUNY Canton SUNY Canton SUNY Canton SUNY Canton SUNY Brockport \$ vs. SUNY Brockport \$ vs. SUNY Brockport \$ vs. Ithaca Canisius at SUNY Buffalo SUNY Potsdam at SUNY Geneseo at Elmira SUNY Geneseo at Elmira SUNY Geneseo at Canisius Lehigh Lehigh SUNY Brockport Ithaca St. John Fisher A Worcester St. port Tournament Tournament Tournament Tournament SUNY Cortland Elmira SUNY Geneseo SUNY Plattsburgh at SUNY Brockport Canisius at Brock SUNY Potsdam SUNY Buffalo SUNY Geneseo	L, 6-7 (ot) L, 0-5 W, 6-3 L, 1-7 W, 4-2 L, 2-10 L, 2-5 L, 4-5 L, 1-8 W, 14-1 L, 3-7 L, 0-7 W, 8-6 W, 7-2 L, 3-7 L, 6-7 W, 9-3 W, 5-1 W, 4-2 W, 5-4 L, 2-7 L, 6-7 L, 6-7 L, 6-7 L, 6-7 L, 6-7 L, 6-7 L, 1-1 L,
2/27 NA NA NA 1972 11/29 12/3 12/6 12/16 12/16 12/16 12/16 11/22 1/14 1/17 1/20 1/21 1/24 1/20 1/21 1/24 1/20 1/21 1/24 1/25 1/31 2/2 2/4 2/11 2/14 2/17 2/11 2/14 1/17 1/18 11/18 11/18 11/18 11/10 11/11 11/18 11/10 11/11 11/18 11/10 11/11 11/18 11/10 11/11 11/18 11/10 11/11 11/18 11/10 11/11 11/18 11/10 11/11 11/18 11/10 11/11 11/18 11/10 11/11 11/18 11/10 11/11 11/18 11/10 11/11 11/18 11/10 11/11	St. John Fisher SUNY Canton 2-73 St. John Fisher Syracuse SUNY Brockport at SUNY Canton SUNY Canton SUNY Canton SUNY Buffalo SUNY Buffalo SUNY Brockport Hobart at Lafayette at Lehigh at SUNY Oswego at Utica Hobart at Ithaca at Syracuse SUNY Buffalo Lafayette Utica SUNY Buffalo Lafayette SUNY Buffalo Lafayette SUNY Buffalo Lafayette SUNY Brockport Ithaca SUNY Brockport Ithaca SUNY Brockport St. John Fisher SUNY Brockport St. John Fisher SUNY Brockport 2-74 Rutgers Rutgers Rutgers Rutgers at SUNY Canton St. John Fisher at SUNY Buffalo St. John Fisher Ithaca at SUNY Oswego Hobart Hobart	W, 9-4 L, 1-3 (14-10-1) W, 10-2 W, 13-6 W, 4-3 L, 4-7 L, 6-8 L, 4-8 L, 2-10 T, 3-3 W, 6-1 W, 5-2 W, 10-1 L, 6-7 W, 3-0 W, 6-2 L, 1-3 W, 7-5 L, 1-13 W, 15-0 W, 3-0 W, 4-1 L, 0-4 W, 13-4 W, 13-5 L, 2-6 (11-13-0) W, 7-0 W, 14-4 L, 3-8 W, 10-1 L, 0-5 W, 7-3 L, 2-9 W, 14-1 W, 11-3	▶ 1975 11/2 11/11 11/15 11/16 11/21 11/23 12/3 12/3 12/3 12/3 12/6 1/11 1/17 1/20 1/23 1/31 1/31 1/31 2/4 2/8 2/11 2/4 2/8 2/11 2/18 2/12 2/27 2/28 NA NA NA NA NA S Brock ↑ ECAC ▶ 1976 11/5 11/14 11/21 12/8 12/10 12/12 12/16 1/9 1/13 1/16 1/9 1/13	at SUNY Brockport at SUNY Brockport at SUNY Potsdam at SUNY Canton at SUNY Canton at SUNY Canton suny Canton SUNY Canton SUNY Canton SUNY Brockport \$ vs. Ithaca Canisius at SUNY Buffalo SUNY Buffalo SUNY Potsdam at SUNY Geneseo at SUNY Geneseo at Elmira SUNY Cortland St. John Fisher SUNY Geneseo at Canisius Lehigh Lehigh Lehigh SUNY Brockport Ithaca St. John Fisher A Worcester St. port Tournament Tournament Tournament SINY Cortland Elmira SUNY Forckport Canisius at Brock SUNY Plattsburgh at SUNY Brockport Canisius at Brock SUNY Potsdam SUNY Buffalo	L, 6-7 (ot) L, 0-5 W, 6-3 L, 1-7 W, 4-2 L, 2-10 L, 2-5 L, 4-5 L, 1-8 W, 14-1 L, 3-7 L, 0-7 W, 8-6 W, 7-2 L, 3-7 L, 6-7 W, 9-3 W, 5-1 W, 4-2 W, 7-6 W, 5-4 L, 2-7 W, 6-3 L, 0-11 (6-16-0) L, 2-9 L, 0-5 L, 5-7 W, 8-2 L, 4-10 L, 1-3 L, 8-12 W, 5-1 L, 2-13 L, 1-9 L, 1-19 L, 1-19 L, 1-19

2/6	at Ct. John Eighau	TAT 6 2	11/7	¢Lat CLINIV Duadroaut	124	ı
2/9	at St. John Fisher SUNY Cortland	W, 6-3 L, 2-8	11/7 11/7	\$! at SUNY Brockport \$! vs. SUNY Geneseo	L, 3-4 L, 1-7	
2/11	at SUNY Plattsburgh	L, 4-7	11/8	\$ vs. Kent St.	W, 6-1	
2/12	at SUNY Potsdam	W, 4-0	11/8	\$ vs. Ottawa	W, 6-1	
2/16	SUNY Brockport	L, 2-9	11/18	*! at SUNY Brockport	L, 2-4	
2/18	at Canisius	L, 1-4	11/19	*! at SUNY Buffalo	L, 3-4	
2/19 2/20	at Lehigh	L, 2-9	12/6	*! SUNY Canton	W, 4-2	
2/20	at Lehigh	L, 1-11	12/7 12/18	Sheridan *! at Hobart	W, 10-2 W, 8-3	
▶ 197	7-78	(8-8-1)	1/7	*! SUNY Potsdam	W, 8-7	
11/6	Hobart	W, 10-2	1/11	Humber	W, 2-1	
11/9	St. John Fisher	W, 5-2	1/17	*! at SUNY Potsdam	W, 4-3	
11/11	at SUNY Geneseo	L, 3-7	1/18	*! at SUNY Canton	L, 2-4	
12/11	Canisius	L, 4-8	1/21	*! SUNY Geneseo	W, 5-0	
12/14	at SUNY Brockport	L, 5-6	1/25 1/28	*! Canisius	W, 6-1	
12/17	at SUNY Potsdam	L, 2-12	1/31	*! SUNY Brockport *! at SUNY Oswego	W, 7-1 L, 2-6	
1/13 1/20	at Canisius at SUNY Geneseo	W, 4-3 L, 4-5	2/1	*! SUNY Buffalo	W, 8-4	
1/22	SUNY Brockport	W, 8-5	2/4	*! at SUNY Geneseo	W, 3-0	
1/27	Lehigh	W, 7-3	2/6	*! at Canisius	W, 7-0	
1/28	Lehigh	W, 6-3	2/8	*! SUNY Oswego	L, 2-7	
2/10	at Iona	L, 5-6	2/13	*! at Elmira	L, 3-6	
2/11	at Ramapo	T, 2-2	2/14 * NVCF	! at Hamilton IA Contests	L, 3-7	
2/15 2/19	SUNY Geneseo Iona	L, 2-7 L, 6-9		Contests		
2/26	at St. John Fisher	W, 5-1	\$ Brock	port Tournament		
NA	Lehigh	W, 5-3		•		
	U		▶ 198	1-82	(21-10-1)	
197 8	8-79	(15-7-0)	10/30	& McMaster	L, 2-11	
10/26	at Brock	L, 3-6	10/31 11/6	& Wilfrid Laurier	W, 4-3 W, 7-3	
11/5	Canisius	W, 7-3	11/6	@ vs. Ryerson @ vs. New England	W, 7-3 W, 3-2	
11/10 11/11	\$ vs. Seneca	L, 6-8	11/11	*! SUNY Geneseo	W, 7-3	
11/11	\$ vs. SUNY Geneseo SUNY Brockport	L, 2-8 W, 4-2	11/14	*! SUNY Potsdam	W, 7-4	
12/2	& vs. Hobart	W, 13-4	11/20	*! at SUNY Buffalo	W, 8-4	
12/3	& vs. Ramapo	W, 8-5	11/22	*! at Canisius	W, 6-1	
12/9	at SUNY Potsdam	W, 7-4	11/26	\$! vs. North Adams St.	L, 1-5	
12/13	at SUNY Brockport	L, 4-6	11/27 12/5	\$! at Holy Cross ! at Westfield St.	L, 3-4 W, 8-1	
12/17 1/14	at Hobart SUNY Potsdam	L, 2-4 W, 9-7	12/6	! at North Adams St.	L, 5-6	
1/17	St. John Fisher	W, 14-0	12/9	*! SUNY Cortland	W, 11-2	
1/24	SUNY Geneseo	W, 8-6	12/12	*! Elmira	W, 6-5	
1/26	at Canisius	W, 4-3	12/16	*! Hobart	W, 13-4	
2/6	at SUNY Geneseo	L, 2-5	12/19 12/20	! at Merrimack ! at Lowell	T, 2-2 (ot) L, 1-5	
2/10 2/11	at Lehigh	W, 8-3 W, 12-2	1/8	! Hamilton	W, 4-1	
2/11	at Lehigh Hobart	W, 6-3	1/13	at Colgate	L, 3-5	
2/18	at St. John Fisher	W, 13-0	1/16	*! at SŬNY Potsdam	L, 0-5	
2/23	at Iona	W, 10-1	1/20	*! Canisuis	W, 7-4	
2/24	at Ramapo	W, 8-2	1/27 1/30	*! SUNY Brockport	W, 7-4	
NA ¢ C	^ Trinity	L, 6-9	2/3	*! at SUNY Oswego *! at SUNY Geneseo	L, 4-6 W, 5-0	
	seo State Tournament		2/5	*! at Elmira	W, 8-3	
	Tournament		2/10	*! at Hobart	W, 8-4	
			2/12	*! SUNY Buffalo	W, 7-5	
▶ 1979	9-80	(12-10-0)	2/13	*! at SUNY Brockport	W, 7-2	
10/28	Brock	` W, 6-1	2/16 2/19	*! at SUNY Cortland *! SUNY Oswego	W, 4-2 L, 3-7	
11/10	\$ vs. Royal Military	W, 5-3	2/17	^ North Adams St.	L, 3-5	
11/11	\$ vs. Seneca	L, 2-5		IA Contests	2,00	
11/14 12/8	at SUNY Brockport & vs. Canisius	L, 4-9 W, 6-4		Contests		
12/9	& vs. Queens	W, 7-0		Tournament		
12/12	SUNY Brockport	L, 2-3		cport Tournament		
12/19	at Hobart	L, 2-3		Cross Tournament C Tournament		
1/13	SUNY Potsdam	L, 4-6	LCA	. Tournament		
1/18	at Canisius Iona	L, 2-6	▶ 198	2-83	(23-9-0)	
1/20 1/23	SUNY Geneseo	W, 8-5 W, 7-2	10/29	at St. Lawrence	L, 3-5	
2/2	Lehigh	W, 15-0	11/5	&! Holy Cross	L, 6-7	
2/3	Lehigh	W, 13-0	11/6	& Wilfrid Laurier	L, 4-5	
2/6	at SŪNY Geneseo	L, 4-7	11/10	*! SUNY Geneseo	W, 5-2	
2/10	at SUNY Potsdam	W, 13-6	11/13 11/20	*! at SUNY Cortland *! at SUNY Buffalo	W, 6-1 W, 7-2	
2/13 2/22	Hobart	W, 5-3 I 2-5	11/26	#! at Williams	W, 6-3	
2/23	at Iona at Ramapo	L, 2-5 W, 9-1	11/27	#! vs. Holy Cross	L, 3-7	
NA	SUNY Oswego	L, 3-6	12/4	*! at SUNY Oswego	W, 4-2	
NA	^ Amherst	W, 8-4	12/8	*! Elmira	W, 5-4	
NA	^ Bentley	L, 6-7	12/11	*! SUNY Potsdam	W, 5-2	
	seo Tournament		12/15 12/19	*! at Canisius ! at Lowell	W, 12-4 L, 3-5	
	Tournament C Tournament		1/1	\$! vs. New Haven	W, 5-4	
·· ECAC	J 10urnumerii		1/2	\$! at Merrimack	W, 9-4	
1980	N-81	(14-10-0)	1/5	*! SUNY Buffalo	W, 6-3	
1300		(1-1-10-0)	1/7	! at Hamilton	W, 7-6 (ot)	

(14-10-0) L, 3-5

! at Hamilton

1/12	Colgate	L, 3-10	12/12	*! Hoba
1/19 1/22	*! Canisius *! at SUNY Potsdam	W, 6-0 W, 3-1	12/14 12/28	*! at SU: \$ vs. Co
1/26	*! SUNY Brockport	W, 16-1	12/29	\$ vs. Cla
1/29	! North Adams St.	W, 6-2	1/5	! at Han
2/2	*! at SUNY Geneseo	W, 6-2	1/11	*! SUN
2/5	*! at Elmira	L, 4-5 (ot)	1/16	*! Canis
2/11	*! SUNY Cortland	W, 11-0	1/19	*! at SU.
2/12	*! at SUNY Brockport	W, 8-1	1/23	*! SUN
2/18	*! SUNY Oswego	W, 12-3	1/26	! North *! SUN
2/26 3/11	^ Middlebury % Mankato St.	L, 3-5 W, 6-1	1/30 2/2	*! at Eln
3/12	% Mankato St.	L, 3-6	2/8	*! SUN
3/18	= Lowell	W, 4-1	2/9	*! SUN
3/19	\$ Bemidji St.	W, 4-2	2/15	*! SUN
	HA Contests		3/8	^ SUNY
	C Contests		3/9	^ Union
	Tournament ams Tournament (at Willi	ame)	3/15 3/16	% St. Tl % St. Tl
	rimack Tournament (at Willi Timack Tournament (at Me		3/10	= at Uni
	C Tournament		3/23	\$ vs. Be
	AA DII Quarterfinal (at RI	T)		IA Contest
	IA DII Semifinål (at Lowel			Contests
\$ NCA	A DII Championship (at I	.owell)		Tournamei
				Played at
198		(29-6-0)		burgh Tou
10/28	at St. Lawrence	L, 4-7		use Invitat I West Tou
10/29	at Clarkson	L, 0-3		A Quarter
11/4 11/5	& Holy Cross & Colgate	L, 2-3 (ot) L, 2-6		A Semifina
11/9	*! SUNY Geneseo	W, 11-0		A Champio
11/12	*! at SUNY Buffalo	W, 14-0		_
11/16	*! at SUNY Cortland	W, 7-5	▶1985	
11/26	@ vs. Ottawa	W, 7-2	10/26	at Clark
11/30	*! at Hobart	W, 7-0	11/5	*! at SU
12/2 12/3	\$! vs. Holy Cross \$! vs. New England Co	W, 7-5 llege W, 8-1	11/8 11/9	&! Con & Wilfr
12/7	*! at Elmira	W, 5-3	11/13	*! Hoba
12/9	*! SUNY Potsdam	W, 4-0	11/15	*! at SU
12/11	*! at Canisius	W, 10-2	11/29	# vs. RP
12/14	*! Hobart	W, 15-0	11/30	# vs. Ala
12/17	! at Salem St.	W, 5-1	12/6	*! SUNY
1/7	! Hamilton	W, 8-2	12/7	*! at Cai
1/13 1/18	*! SUNY Buffalo *! Canisius	W, 9-2 W, 12-4	12/11 12/13	*! SUNY *! SUNY
1/21	*! at SUNY Potsdam	W, 6-0	12/18	*! at Ho
1/25	*! SUNY Brockport	W, 9-0	12/27	\$ Weste
1/27	*! at SUNY Oswego	L, 4-5	12/28	\$ Colga
1/28	! at North Adams St.	W, 5-2	1/3	@! Babs
1/31	*! at SUNY Geneseo	W, 8-3	1/4	@! Meri
2/3 2/10	*! Elmira *! SUNY Cortland	W, 5-3 W, 10-1	1/10 1/11	*! at Buf ! Union
2/10	*! at SUNY Brockport	W, 5-1	1/11	*! Canis
2/17	*! SUNY Oswego	W, 6-1	1/18	*! at SU
NA	^ Hamilton	W, 7-0	1/22	*! SUNY
NA	^ SUNY Plattsburgh	W, 6-2	1/25	! at Nor
3/3	^ Union	W, 3-1	1/26	! at AIC
3/10	% SUNY Oswego	W, 13-2	1/29	*! SUN
3/11 3/17	% SUNY Oswego = Union	W, 10-1 L, 4-5 (4ot)	1/31 2/1	! Hamil *! at Eln
3/18	? Augsburg	W, 10-1	2/7	*! SUN
* NYC	HA Contests	,	2/8	*! at SU
	C Contests		2/14	*! at SU:
	Tournament		2/21	*! Elmiı
	sburgh Tournament		3/5	^ Union
@ Gan	1e played in Massena, N.Y. C Tournament (at PIT)		3/6 3/13	^ SUNY % Unio
	C Tournament (at RIT) AA Tournament (at RIT)		3/13	% Unio
	A Semifinal (at RIT)		3/20	= Bemio
	A Third Place Game (at Ri	T)	3/21	? Manka
				IA Contest
▶ 198		(26-6-1)		Contests
11/2	&! vs. Babson	W, 2-1		Tournamei burnamen
11/3	& Wilfrid Laurier	L, 2-4		ournamen use Invitat
11/7 11/10	*! at SUNY Geneseo *! at SUNY Buffalo	W, 7-3 W, 11-1		imack Tou
11/10	*! at SUNY Cortland	W, 11-1 W, 19-1		West Tou
11/24	1 vs. Clarkson	L, 2-4		A Quarter
11/28	*! at Hobart	W, 16-2		A Semifina
11/30	#! Merrimack	W, 5-4	? NCAA	A Third Pla
12/1	#! SUNY Plattsburgh	L, 3-8	100	c 07
12/5	*! Elmira *! SUNY Potsdam	W, 4-1 W, 12-2	10/25	6-87 at Clark
12/7 12/8	*! at Canisius	W, 12-2 W, 10-2	10/25 11/1	at Clark
1210		, 10 2	111	111 1

```
12/12
          *! Hobart
           *! at SUNY Oswego
                                           W, 3-2
          $ vs. Colgate
                                            L, 3-6
          $ vs. Clarkson
! at Hamilton
12/29
1/5
                                      T, 4-4 (ot)
W, 5-2
           *! SUNY Buffalo
                                          W, 13-6
          *! Canisius
*! at SUNY Potsdam
           *! SUNY Brockport
                                         W, 10-1
1/23
           ! North Adams St.
                                           W, 5-3
1/26
           *! SUNY Geneseo
                                           W, 8-5
                                           L, 2-4
W, 7-0
2/2
           *! at Elmira
           *! SUNY Brockport
           *! SUNY Oswego
2/15
          *! SUNY Cortland
                                       W, 1-0 (ff)
                                         W, 10-1
L, 3-7
3/8
           ^ SUNY Oswego
3/9
           ^ Union
          % St. Thomas
                                           W, 5-2
W, 3-2
W, 5-1
          % St. Thomas
3/22
3/23
          = at Union
          $ vs. Bemidji St.
 * NYCHA Contests
! ECAC Contests
& RIT Tournament
1 Game Played at Rochester War Memorial
 # Plattsburgh Tournament (at Plattsburgh)
$ Syracuse Invitational (at Syracuse)
^ ÉCAC West Tournament (at RIT)
% NCAA Quarterfinal (at RIT)
 = NCAA Semifinal (at Union)
$ NCAA Championship (at Union)
▶1985-86
        at Clarkson
*! at SUNY Geneseo
                                      W, 5-4 (ot)
W, 6-2
10/26
11/5
          &! Connecticut
          & Wilfrid Laurier
         *! Hobart
*! at SUNY Cortland
                                          W, 12-3
          # vs. RPI
          # vs. Alaska Anchorage
                                         W, 10-0
W, 8-3
12/6
12/7
           *! SUNY Potsdam
           *! at Canisius
                                           W, 6-2
L, 6-7
           *! SUNY Buffalo
          *! SUNY Oswego
                                         W, 14-1
W, 4-3
12/18
          *! at Hobart
12/27
          $ Western Michigan
          $ Colgate
@! Babson
                                           W, 2-1
                                      W, 5-4
W, 4-3 (ot)
W, 5-3
          @! Merrimack
*! at Buffalo
1/4
1/10
1/11
           ! Union
           *! Canisius
           *! at SUNY Potsdam
                                      L, 5-6 (ot)
W, 20-0
1/18
          *! SUNY Brockport
1/22
1/25
1/26
           ! at North Adams St.
                                           W, 4-3
          ! at AIC
*! SUNY Geneseo
                                         W, 15-3
W, 12-1
1/29
          ! Hamilton
1/31
                                           W, 6-2
           *! SUNY Cortland
                                          W, 18-3
                                      W, 12-0
L, 5-6 (ot)
2/8
2/14
          *! at SUNY Brockport
*! at SUNY Oswego
           *! Elmira
                                           W, 7-4
          ^ Union
^ SUNY Plattsburgh
3/5
3/6
                                           W, 9-5
3/13
          % Union
                                           W, 4-1
3/14
          % Union
          = Bemidji St.
? Mankato St.
                                      L, 3-4 (ot)
W, 6-0
3/21
 * NYCHA Contests
! ECAC Contests
& RIT Tournament
# RPI Tournament (at RPI)
$ Syracuse Invitational (at Syracuse)
 @ Merrimack Tournament (at Merrimack)
 ^ ECAC West Tournament (at RIT)
% NCAA Quarterfinal (at RIT)
= NCAA Semifinal (at Bemidji St.)
 ? NCAA Third Place Game (at Bemidji St.)
                                      (16-12-0)
L, 0-3
W, 7-6
 1986-87
10/25 at Clarkson
```

W, 7-6 (ot)

Year-by-Year Results

W, 10-2

L, 4-6 W, 10-6

L, 3-4 (ot)

T, 4-4 (ot)

W, 11-1 W, 4-3 (ot)

W, 6-3

W. 9-3

L, 5-7 W, 5-2

W, 6-2 W, 7-5 T, 3-3

L, 2-3

West teams

Year-by-Year Results

11/7	&! North Adams St.	W, 8-3	12/10	* at SUNY Oswego
11/8 11/12	&! AIC * at Hobart	W, 4-2 W, 8-0	12/16 12/29	* Mercyhurst at UM-Dearborn
11/12	% vs. Alaska Fairbanks		12/29	at UM-Dearborn
12/5	* SUNY Potsdam	W, 6-3	1/7	* at Holy Cross
12/6	Mankato St.	W, 3-2	1/8	! at Connecticut
12/12	* at SUNY Buffalo	W, 3-0	1/13	* SUNY Plattsburgh
12/13	* at SUNY Oswego	L, 3-4 (ot)	1/14	* at Hobart
12/17	* at Hobart	W, 5-3	1/20	* St. Bonaventure
12/19	UM-Dearborn	L, 4-5 (ot)	1/21	* at Canisius
12/20	UM-Dearborn	L, 3-4	1/28 2/3	* at Elmira
12/27 12/28	\$ Clarkson \$ Bowling Green	W, 4-3	2/3	* at Hamilton
1/5	* at Union	L, 3-4 W, 7-4 W, 5-3	2/10	* at Union * SUNY Oswego
1/9	* SUNY Buffalo	W. 5-3	2/18	* Elmira
1/14	* at SUNY Potsdam	W, 6-2	2/25	^ SUNY Cortland
1/16	! at Bowdoin	L, 3-4 (ot)	3/1	^ Elmira
1/17	! at Bowdoin	L, 2-8	3/4	^ Union
1/23	* at Hamilton	L, 1-3	3/10	% SUNY Oswego
1/28	* SUNY Geneseo	W, 6-4	3/11	% SUNY Oswego
2/3	* at Elmira	L, 0-5	2/17	(won mini-game 4-1)
2/6 2/7	! at Connecticut ! at Holy Cross	L, 4-5	3/17 3/18	= Babson = Babson
2/13	* SUNY Oswego	W, 3-2 (ot) W, 7-6	3/18	\$ UW-Stevens Pt.
2/20	* Elmira	W, 3-1	3/25	\$ UW-Stevens Pt.
2/28	^ Canisius	L, 0-2		ournament
* ECAC	West Contests	,		West Contests
! ECAC (Contests vs. non-ECAC W	est teams		Contests vs. non-ECAC
	ournament		^ ECAC	Tournament (at RIT)
	played at Rochester War	Memorial	% NCA	A Quarterfinal (at RIT)
\$ Syracu	se Invitational			Semifinal (at RIT)
^ ECAC	Tournament (at RIT)		\$ NCAA	Championship (at RIT)
1987	-88	(14-15-1)	▶ 1989	-90
10/23	at Alaska Anchorage	L, 2-3	10/26	at Notre Dame
10/24	at Alaska Anchorage	L, 5-6	10/27	at Notre Dame
10/26	at Alaska Fairbanks	L, 0-8	11/3	& Kent St.
10/27	at Alaska Fairbanks	L, 4-5	11/4	&* Elmira
10/30	\$* vs. Merrimack	L, 4-8	11/8	* at Hobart
10/31	\$* vs. SUNY Potsdam	W, 7-2	11/10	* at SUNY Geneseo
11/3 11/6	* at SUNY Geneseo &! vs. St. Anselm	W, 7-6 (ot) W, 6-1	11/11 11/14	* at Mercyhurst * at SUNY Plattsburgh
11/7	& vs. UM-Dearborn	L, 4-7	11/22	* at Clarkson
11/11	* at Hobart	L, 3-7	11/24	at Kent St.
11/21	* at SUNY Plattsburgh	L, 4-6	11/25	at Kent St.
11/27	at Clarkson	L, 2-9	12/1	* Mercyhurst
11/28	at St. Lawrence	L, 3-5	12/6	at Colgate
12/4	* St. Bonaventure	W, 16-1	12/8	* Canisius
12/12	* SUNY Oswego	L, 3-4 (ot)	12/9	* SUNY Oswego
1/8	! Bowdoin	L, 4-7	12/13	* at SUNY Brockport
1/9 1/15	! Bowdoin ! SUNY Plattsburgh	W, 6-5 W, 9-4	12/15 1/6	* at SUNY Potsdam at Merrimack
1/13	! AIC	W, 8-3	1/12	* SUNY Plattsburgh
1/22	! Connecticut	W, 6-4	1/13	* Hobart
1/23	* Hamilton	W, 6-2	1/16	! Connecticut
1/29	* SUNY Potsdam	W, 7-2	1/19	* Hamilton
1/30	* at Elmira	L, 0-4	1/20	* at Canisius
2/5	* Hobart	W, 5-4	1/26	* St. Bonaventure
2/6	* at St. Bonaventure	W, 11-4	1/27	* at Elmira
2/12	* at SUNY Oswego	W, 5-4 (ot)	2/3	* Union
2/13	* Union	T, 4-4 (ot)	2/9	* at SUNY Oswego
2/20 2/27	* Elmira % at Union	L, 1-7 W, 5-4 (ot)	2/16 2/27	* Elmira
3/2	^ at Elmira	L, 4-8		^ SUNY Oswego Tournament
	West Contests	ь, т-о		West Contests
! ECAC	Contests vs. non-FCAC W	est teams		Contests vs. non-FCAC

W. 5-3

W. 3-2

W, 7-5 W, 6-3

W, 9-4

W, 13-3 W, 3-1

& RIT Tournament

1988-89

10/28

11/4

11/5

11/11

11/13 11/19

12/2 12/3 12/9

! ECAC Contests vs. non-ECAC West teams

\$ Potsdam Tournament (at Potsdam)

% ECAC West First Round (at Union)

^ ECAC West Semifinal (at Elmira)

at Notre Dame

at Notre Dame

&! Connecticut

* SUNY Geneseo

* SUNY Potsdam

* at St. Bonaventure

* at Mercyhurst * at SUNY Plattsburgh

&! Babson

at Clarkson

* Canisius

	Contests vs. non-ECAC W	est teams	11/23	\$* at Elmira
	Tournament (at RIT)		12/6	* Hobart
	A Quarterfinal (at RIT)		12/8	* at Mercyhurst
	Semifinal (at RIT)		12/13	* at SUNY Plattsburgh
\$ NCAA	A Championship (at RIT)		12/14	* at SUNY Oswego
1000		(40.0.0)	1/3	at UW-Stevens Pt.
1989		(19-8-2)	1/4	at UW-Stevens Pt.
10/26	at Notre Dame	L, 5-6 (ot)	1/10	! at North Adams St.
10/27	at Notre Dame	W, 7-3	1/11	! AIC
11/3 11/4	& Kent St. &* Elmira	W, 8-2 W, 5-4 (ot)	1/14 1/17	* at SUNY Potsdam * SUNY Plattsburgh
11/4	* at Hobart	W, 7-6	1/17	at RPI
11/10	* at SUNY Geneseo	W, 5-3	1/25	* at Elmira
11/11	* at Mercyhurst	T, 4-4 (ot)	1/31	* Canisius
11/14	* at SUNY Plattsburgh	W, 8-5	2/5	* at Canisius
11/22	* at Clarkson	L, 1-11	2/7	* Mercyhurst
11/24	at Kent St.	L, 1-2	2/11	* Hamilton
11/25	at Kent St.	W, 5-2	2/14	* SUNY Oswego
12/1	* Mercyhurst	W, 5-4	2/15	* St. Bonaventure
12/6	at Colgate	L, 3-5	2/19	* at Hobart
12/8	* Canisius	W, 6-4	2/22	* Elmira
12/9	* SUNY Oswego	W, 6-3	3/2	^ Elmira
12/13	* at SUNY Brockport	W, 9-6	& RIT ′	Tournament
12/15	* at SUNY Potsdam	W, 8-2	\$ Elmira	a Tournament
1/6	at Merrimack	L, 1-4		West Contests
1/12	* SUNY Plattsburgh	W, 8-3		Contests vs. non-ECAC W
1/13	* Hobart	W, 5-4(ot)	^ ECAC	C West Tournament (at Elm
1/16	! Connecticut	W, 7-4		
1/19	* Hamilton	W, 6-2	▶1992	
1/20	* at Canisius	L, 2-6	11/1	! at SUNY Oswego
1/26	* St. Bonaventure	W, 10-1	11/6	&! SUNY Fredonia
1/27	* at Elmira	L, 3-4	11/7	& UW-Stevens Pt. * Hobart
2/3 2/9	* Union	W, 3-2 (ot) W, 8-6	11/11 11/28	
2/9	* at SUNY Oswego * Elmira	T, 7-7 (ot)	12/4	* Scranton * Mercyhurst
2/27	^ SUNY Oswego	L, 5-7	12/5	* at Canisius
	Tournament	1, 5-7	12/12	! at SUNY Geneseo
	West Contests		12/13	! SUNY Geneseo
	Contests vs. non-ECAC W	Test teams	1/2	! at Salem St.
	West First Round (at RIT		1/3	! at UMASS-Boston
	(,	1/9	! SUNY Plattsburgh
1990	0-91	(16-10-2)	1/12	! SUNY Potsdam
10/28	* at SUNY Geneseo	T, 4-4 (ot)	1/15	* at Mercyhurst
11/2	&* SUNY Fredonia	W, 4-1	1/16	! SUNY Ćortland
11/3	& Brock	W, 6-5	1/23	* at Elmira
11/7	* at Hobart	W, 8-1	1/26	* at St. Bonaventure
11/9	* SUNY Geneseo	L, 5-8	1/29	* Canisius
11/17	* at SUNY Plattsburgh	W, 8-4	1/30	! SUNY Oswego
11/30	at Air Force	L, 4-5 (ot)	2/5	! SUNY Brockport
12/1 12/7	at Air Force	L, 3-6 W, 7-5	2/12 2/13	* St. Bonaventure
12/7	* Canisius	W, 7-3 W, 6-4	2/15	! at Plattsburgh ! at Hamilton
12/14	* at SUNY Oswego * Mercyhurst	L, 3-5	2/10	* Elmira
1/2	\$ at Toronto	L, 2-3	2/25	* at Hobart
1/3	\$ vs. Waterloo	L, 2-3 L, 3-4		Tournament
1/9	* SUNY Potsdam	W, 5-1		West Contests
1/11	* SUNY Plattsburgh	W, 8-4		Contests vs. non-ECAC W
		.,,	0.10	
ute of Te	chnology www.ritathl	etics.com 20	011-12 M	len's Ice Hockey RIT I

1/12	* Hobart	W, 11-4	▶ 1993-	94	(20-8-2)
1/18	* at St. Bonaventure	W, 9-2	10/29	& vs. SUNY Oswego	W, 11-4
1/19 1/25	* at Canisius * St. Bonaventure	W, 10-6 W, 13-2	10/30 11/6	& vs. SUNY Plattsburg at SUNY Potsdam	h W, 5-2 W, 4-1
1/26	* at Elmira	L, 4-6	11/10	* at Hobart	W, 4-0
2/1	* at Hamilton	W, 5-2	11/19	at Alabama-Huntsville	L, 4-6
2/2 2/8	* at Union * SUNY Oswego	T, 5-5 (ot) W, 8-5	11/20 11/27	at Alabama-Huntsville \$ vs. Norwich	L, 1-7 W, 5-3
2/10	* at Mercyhurst	L, 2-6	11/28	\$ at Holy Cross	W, 7-2
2/13	* SUNY Brockport	W, 11-1	12/3	* at Mercyhurst	W, 10-7
2/16 2/26	* Elmira ^ Union	L, 3-4 (ot) W, 6-3	12/7 12/10	* at Canisius at SUNY Oswego	L, 2-5 W, 3-1
3/2	% at Mercyhurst	L, 1-4	12/11	SUNY Geneseo	W, 6-2
	West Contests		1/8	Ryerson	W, 7-2
	ournament ll Challenge (at University	of Toronto)	1/15 1/19	at SUNY Plattsburgh at SUNY Cortland	L, 7-8 (ot) W, 3-2
	West First Round (at RIT)	oj ioronio)	1/19	* at Elmira	L, 5-6
	West Second Round (at M	[ercyhurst]	1/28	* Hobart	W, 9-1
▶ 1991-	.02	(12-15-2)	1/29 2/2	at Buffalo St. * Canisius	W, 4-1 L, 2-3
10/29	* at SUNY Fredonia	L, 4-10	2/5	at SUNY Brockport	W, 4-1
11/1	&! North Adams St.	W, 4-3 (ot)	2/6	* at Scranton	W, 23-1
11/2 11/8	& Brock * SUNY Geneseo	W, 12-3	2/11	* Mercyhurst	W, 3-1
11/9	* at SUNY Geneseo	W, 7-6 L, 5-6	2/12 2/16	* Scranton SUNY Fredonia	W, 20-0 T, 4-4 (ot)
11/20	* at SUNY Brockport	W, 5-2	2/19	* Elmira	L, 4-9
11/22	\$* vs. Mercyhurst	W, 5-4	2/25	at UMass Amherst	W, 5-3
11/23 12/6	\$* at Elmira * Hobart	L, 6-7 (ot) W, 7-4	3/4 3/5	^ vs. Canisius ^ at Elmira	W, 4-3 W, 5-2
12/8	* at Mercyhurst	W, 5-4	3/11	% at SUNY Fredonia	T, 3-3
12/13	* at SUNY Plattsburgh	L, 4-10	3/12	% at SUNY Fredonia	L, 0-7
12/14 1/3	* at SUNY Oswego at UW-Stevens Pt.	T, 3-3 (ot) L, 2-6		ournament ross Tournament (at Holy	Cross)
1/4	at UW-Stevens Pt.	L, 1-7		West Contests	G1033)
1/10	! at North Adams St.	W, 9-3		West Tournament (at Elm	
1/11 1/14	! AIC * at SUNY Potsdam	T, 4-4 (ot) L, 4-6	% NCAA	A Quarterfinal (at Fredoni	a)
1/17	* SUNY Plattsburgh	L, 2-5	▶ 1994-	95	(17-8-3)
1/18	at RPI	L, 0-8	10/29	at SUNY Fredonia	L, 4-10
1/25 1/31	* at Elmira * Canisius	L, 6-8 W, 6-1	11/4 11/5	& Fitchburg & SUNY Fredonia	W, 10-3 L, 3-4
2/5	* at Canisius	W, 4-0	11/12	at Williams	W, 1-0 (ff)
2/7	* Mercyhurst	L, 4-6	11/19	Wesleyan	W, 14-0
2/11 2/14	* Hamilton * SUNY Oswego	L, 1-4 W, 7-1	11/25 11/26	\$ vs. Connecticut \$ vs. Southern Maine	L, 3-6 W, 9-2
2/15	* St. Bonaventure	W, 11-1	12/2	* Mercyhurst	W, 7-5
2/19	* at Hobart	L, 4-6	12/3	* at Mercyhurst	L, 2-5
2/22 3/2	* Elmira ^ Elmira	L, 4-6 L, 2-7	12/9 12/10	+ SUNY Oswego at SUNY Geneseo	L, 5-6 (ot)+ W, 3-1
	ournament	L, 2 -7	1/7	at Salem St.	T, 4-4 (ot)
	Tournament		1/8	at Fairfield	W, 9-4
	West Contests Contests vs. non-ECAC W	Tast taams	1/13 1/14	SUNY Plattsburgh SUNY Potsdam	W, 6-2 T, 4-4 (ot)
	West Tournament (at Eln		1/20	SUNY Cortland	W, 4-3
	•	(44.40.4)	1/21	* at Elmira	W, 10-4
▶1992 -	! at SUNY Oswego	(11-13-1) T, 3-3 (ot)	1/24 1/27	SUNY Brockport * Hobart	L, 3-5 W, 6-1
11/6	&! SUNY Fredonia	W, 4-2	2/1	* at Canisius	L, 4-5
11/7	& UW-Stevens Pt.	L, 2-8	2/5	at Skidmore	L, 5-7
11/11 11/28	* Hobart * Scranton	L, 4-5 W, 16-0	2/7	* at Hobart * Canisius	W, 4-2 W, 3-2
12/4	* Scranton * Mercyhurst	L, 3-8	2/10 2/17	Buffalo St.	W, 10-2
12/5	* at Canisius	L, 3-4	2/18	* Elmira	T, 5-5 (ot)
12/12 12/13	! at SUNY Geneseo ! SUNY Geneseo	W, 3-1	2/21	at SUNY Oswego	W, 6-4
1/2	! at Salem St.	W, 4-1 W, 5-3	3/3 3/5	^ vs. Canisius ^ at Mercyhurst	W, 5-4 (2 ot) L, 2-9
1/3	! at UMASS-Boston	W, 8-3	& RIT To	ournament .	
1/9 1/12	! SUNY Plattsburgh ! SUNY Potsdam	L, 2-9		urgh Invitational (at Platt	
1/12	* at Mercyhurst	W, 7-5 L, 4-7		Oswgeo later forfeited the West Contest	contest
1/16	! SUNY Cortland	L, 0-1		West Tournament (at Me	rcyhurst)
1/23	* at Elmira	L, 6-8	1005	ne	(DE 6 1)
1/26 1/29	* at St. Bonaventure * Canisius	W, 8-7 W, 4-1	▶ 1995- 10/27	at SUNY Oswego	(25-6-1) W, 6-2
1/30	! SUNY Oswego	L, 3-4	11/3	& SUNY Oswego	W, 6-0
2/5	! SUNY Brockport	L, 4-7	11/4	& Elmira	W, 10-4
2/12 2/13	* St. Bonaventure ! at Plattsburgh	W, 12-0 L, 3-6	11/10 11/11	Seneca Skidmore	W, 15-1 W, 12-2
2/16	! at Hamilton	L, 4-5 (ot)	11/25	at Alabama-Huntsville	L, 3-7
2/20	* Elmira * at Hobart	L, 5-6	11/26	at Alabama-Huntsville	L, 0-3
2/25 & RIT Ta	* at Hobart ournament	W, 6-5 (ot)	12/1 12/2	at Air Force at Air Force	W, 4-3 W, 2-0
* ECAC	West Contests	_	12/8	SUNY Oswego	W, 6-4
! ECAC (Contests vs. non-ECAC W	'est teams	12/9	SUNY Geneseo	W, 6-3

20114424	444444444	
12/1	15 * Mercyhurst	v
12/1		I
1/6	at Williams	V
1/9 1/12	SUNY Fredonia at SUNY Plattsburgh	V
1/13	at SUNY Potsdam	I V
1/18		V
1/20 1/23		V
1/26	* Hobart	W,
1/27	7 * at Hobart	V
2/2 2/10	* Canisius * at Canisius	T, 2-2
2/16		v
2/17		I
3/1 3/2	^ vs. Elmira ^ at Canisius	W, 3-2
3/8	% SUNY Potsdam	V,, 5
3/9	% SUNY Potsdam	V
3/15 3/16		V
	IT Tournament	
* E(CAC West Contest	
	CAC West Tournament (at Can ICAA Quarterfinals (at Potsdan	
	CAA Semifinal (at Middlebury)	
	CAA Championship (at Middle	
	996-97	(21
10/1		W,
11/1 11/2		W,
11/8	* at Canisius	V
11/2		T, 6-
11/2 11/3		V
12/6	* at Niagara	T, 2-
12/1		V
12/1 1/4	13 SUNY Brockport at Middlebury	W, 5-
1/5	at Middlebury	W, 6-
1/10]
1/11 1/12		W,
1/24	1 SUNY Oswego	V
1/25]
1/29 1/31		V
2/1	* Hobart	W,
2/7	* Canisius	V
2/8 2/14	* Niagara 1 * Mercyhurst	V
2/15	5 * Elmira	V
2/21		V
2/22 3/7	2 at SUNY Oswego ^ Canisius	L, 2- W, 3-
3/8	^ Elmira	L, 4-5
3/14]
3/15 & R	5 % Middlebury IT Tournament]
\$ Pe	psi Cardinal Classic (at Plattsb	urgh)
* E(CAC West Contest CAC West Tournament (at RIT)	,
	ICAA Quarterfinal (at Middleb	
▶ 1	997-98	(20
10/2	25 SUNY Brockport	`W,
10/3		W,
11/1 11/2		V
11/2	22 SUNY Geneseo	v
11/2	28 at St. Norbert	V
11/2 12/ 1		W,
12/1		T, 3-
12/1	19 at AlaHuntsville	T, 3-
12/2 1/3	20 at AlaHuntsville \$ vs. Bowdoin] V

747 m 4	1 (20	* .35 1 .	TI 0 0 (1)
W, 7-4	1/30	* at Mercyhurst	T, 2-2 (ot)
L, 6-9	1/31	* Hobart	W, 14-1
L, 6-9 W, 5-3	2/6	Findlay	W, 8-3
W, 8-1	2/7		W, 9-3
		Findlay	VV, 3-3
L, 1-3	2/10	* at Canisius	W, 8-1
W, 7-4	2/14	* Elmira	W, 4-2
W, 7-4	2/20	* Mercyhurst	W, 7-3
W, 5-4	3/6		
		^ vs. Mercyhurst	W, 3-0
W, 7-2	3/7	^ at Niagara	L, 2-5
W, 14-2	3/13	% SUNY Plattsburgh	L, 3-6
W, 3-0	3/14	% SUNY Plattsburgh	W, 3-2
T, 2-2 (ot)		(lost minigame, 2-0)	,
	# D1 F		. ,
W, 4-3		Pevil Invitational (at Fredo	onia)
W, 6-2	& RIT T	ournament	
L, 3-6		Tournament (at Colby)	
W, 10-6		West Contest	
	A ECAC	TAT4 T (-4 N	
W, 3-2 (ot)		West Tournament (at Ni	agara)
W, 6-3	% NCA	A Quarterfinal (at RIT)	
W, 4-3			
W, 2-1	▶ 1998	2_00	(27-3-2)
L, 2-3	10/17	+ York	W, 11-1
	10/23	# vs. Mercyhurst	W, 7-5
	10/24	# vs. #5 St. Norbert	W, 5-4
ısius)	10/30	& SUNY Cortland	W, 10-2
, '			TAT 77 2
m)	10/31	& SUNY Geneseo	W, 7-3
<i>י</i>)	11/20	at SUNY Brockport	W, 5-0
ebury)	11/21	at SUNY Geneseo	W, 13-3
,,	11/28	at #6 Williams	W, 3-2
(04.7.0)			
(21-7-2)	12/10	Buffalo St.	W, 11-1
W, 11-6	12/12	at Nebraska-Omaha	W, 4-2
W, 20-3	12/13	at Nebraska-Omaha	W, 5-3
W, 9-4	1/2	\$ vs. Colby	W, 6-1
W, 6-3	1/3		
		\$ vs. #4 SUNY Plattsbu	
T, 6-6 (ot)	1/8	SUNY Potsdam	W, 10-0
W, 3-1	1/17	at SUNY Cortland	W, 18-0
L, 3-5	1/22	at SUNY Oswego	W, 6-5
T, 2-2 (ot)	1/23	SUNY Fredonia	W, 4-2
W, 6-3	1/26	at Buffalo St.	W, 13-1
W, 7-4	1/30	* at Elmira	T, 4-4 (ot)
W, 5-4 (ot)	2/5	Bentley	W, 7-2
W, 6-5 (ot)	2/6	Bentley	W, 7-1
L, 3-5	2/12	* Mercyhurst	W, 6-3
W, 9-5	2/13	* Elmira	W, 6-4
W, 13-2	2/17	* at Mercyhurst	T, 3-3 (ot)
Ŵ, 6-5	2/20	* Hobart [*]	W, 4-3
L, 3-6	2/27	* at Hobart	W, 5-2
W, 9-4	3/5	^ Hobart	W, 10-3
W, 3-0	3/6	^ Mercyhurst	W, 6-1
W, 12-2	3/12	% #6 Amherst	W, 7-2
W, 3-2	3/13	% #6 Amherst	W, 6-2
W, 4-3	3/19	= at #4 Middlebury	L, 3-9
W, 6-5	3/20	? vs. #1 Norwich	L, 2-9
W, 2-1	+ Exhib	ition	
W, 9-3	#Blue D	evil Invitational (at Fredo	nia)
			,
L, 2-3 (ot)		ournament	
W, 3-2 (ot)		West Contest	
L, 4-5 (2ot)	\$ Plattsl	ourgh Tournament (at Pla	ttsburgh)
L, 4-6	^ ECAC	West Tournament (at RI	T)
L, 3-6		A Quarterfinal (at RIT)	-/
L, 3-0	- NCA	A Semifinal (at Middlebur)
• .	= NCAA	i Semijinai (ai Miaaievar	<i>y)</i>
ourgh)	? NCAA	Third Place Game (at Mi	(ddlebury)
7)	1999)-00	(22-7-1)
oury)	10/16	+ Seneca	W, 8-2
		# vs. Findlay	
(00 4 E)	10/22		L, 3-5
(20-4-5)	10/23	# vs. SUNY Fredonia	W, 5-1
W, 13-4	10/29	@ vs. Hobart	W, 3-0
W, 13-3	10/30	! SUNY Brockport	W, 7-5
W, 6-3	11/5	at Findlay	W, 6-3
W, 8-5	11/6	at Findlay	L, 3-7
W, 4-3	11/19	SUNY Brockport	W, 6-2
W, 4-3	11/20	SUNY Geneseo	W, 9-2
W, 6-2	12/4	* Hobart	W, 13-2
W, 12-1	12/8	Williams	W, 3-2
T, 3-3 (ot)	12/10	at #1 SUNY Plattsburgh	
T. 3-3 (ot)	12/30	\$ vs Trinity	W. 3-2 (ot)

T, 3-3 (ot)

T, 5-5 (ot)

T, 4-4 (ot)

* at Niagara

* at Elmira

* at Hobart

1/17 1/20

1/24 1/28

\$ vs. Concordia

* Niagara at SUNY Fredonia

L, 2-4 W, 2-1

L, 2-4

W, 3-1

12/31 1/7 1/8

1/18 1/21

1/22

\$ vs. Trinity

at #10 Colby at #10 Colby

* at #8 Elmira

at SUNY Fredonia at SUNY Oswego

SUNY Oswego

\$ at #2 Norwich

(c) (d) (d) (d) (d) (d) (d) (d) (d) (d) (d	* ECAC @ Chas ! Chase \$ Times ^ ECAC	* Manhattanville Wayne State at Hamilton * #5 Elmira * at Manhattanville ^ Hobart ^ #7 Elmira % at #1 Norwich % at #1 Norwich ition Devil Invitational (at Frede West Contest e Rochester Cup (at Genese Rochester Cup (at Grese Rochester Cup (at RIT) Argus Invitational (at Nor C West Tournament (at RIT A Quarterfinal (at Norwice)	eo) wich) T)
(1) 10 10 10 10 10 10 10 10 10 10 10 10 10	@ Chase ! Chase & Face- + Exhib * ECAC 1 Radis: ! Plattsl ^ ECAC % NCA	# vs. SUNY Oswego # at SUNY Fredonia @ vs. SUNY Brockport * Manhattanville at SUNY Fredonia 8 vs. Bowdoin 8 vs. Colby + USA Under 18 * Hobart 1 vs. Conn. College 1 at Air Force ? Colby ? at #3 SUNY Plattsburg SUNY Cortland SUNY Fredonia #9 SUNY Oswego at #9 SUNY Oswego at #9 SUNY Oswego at #9 SUNY Oswego at #1 Hobart * at Hanhattanville * #7 Elmira ^ Hobart ^ Manhattanville * #1 Elmira ^ Hobart * A Under 18 * #2 Elmira ^ Hobart * A Under 18 * #4 SUNY Brockport * A Telmira * Buny Fredonia * Suny Fredonia * Telmira * Hobart * A Under 18 * Hobart * A Manhattanville * Lebanon Valley * Lebanon Valley * Lebanon Valley * Suny Plattsburg * Suny Plattsburg * West Contest * Cup (at Genesec * Off Classic (at Plattsburg * West Contest * Son Inn Classic (at Air Forenry Classic (at Colby) * Suny Classic (at Air Forenry Classic (at Air Forenry Classic (at Plattsburg) * West Contest * Suny Plattsburg * Suny Plattsburg * Telmira * Telmira * Telmira * A Under 18 * Telmira * Telmira * Telmira * A Under 18 * Telmira *	W, 9-3 W, 4-2 T, 3-3 (ot) W, 4-2 W, 14-2 W, 14-2 W, 10-0 W, 3-2 W, 7-1 W, 9-1 W, 8-2 W, 8-1 W, 8-1 L, 2-6 nia)
) 2 5 1 0 5 3 7 2 2 2 2		A Semifinal (at RIT) A Championship (at RIT) 1-02 + Wilfrid Laurier @ SUNY Brockport ! vs. Hobart * at Manhattanville * at Neumann SUNY Geneseo at UW-Eau Claire at UW-Eau Claire at UW-Eau Claire at Johnson & Wales Wentworth at Amberst	(21-2-2) W, 11-0 W, 7-0 W, 7-1 W, 5-4 W, 12-2 W, 9-1 W, 5-1 W, 6-0 L, 3-4 W 5-3

at Amherst

at Williams

* Utica

+ at USA Under-18

+ at USA Under-18

* Manhattanville

at SUNY Cortland

at SUNY Fredonia

at SUNY Oswego

SUNY Oswego * at #10 Elmira

W. 7-1

W, 5-4 W, 5-0

W, 5-1

W, 4-2

2/1	* at Utica	W, 10-4
2/1	* Hobart	W. 7-1
2/6	* at Hobart	W, 7-1 W, 4-0
2/8	* Neumann	W, 24-0
2/16	* #7 Elmira	W, 4-3
3/1	^ Hobart	W, 10-1
3/2	^ #8 Elmira	W, 2-1
3/8 3/9	% #7 SUNY Plattsburgh % #7 SUNY Plattsburgh	T, 4-4 (ot) T, 2-2 (ot)
317	(lost mini-game 1-0)	1, 2-2 (01)
+ Exhibi		
* ECAC	West Contest	
@ Chase	Rochester Cup (at RIT) Rochester Cup (at Brockpo	
! Chase 1	Rochester Cup (at Brockpo	rt)
^ ECAC	West Tournament (at RIT)
% NCAA	A Quarterfinal (at RIT)	
▶ 2002	-03	(19-4-2)
10/19	+ St. Clair	W, 6-3
10/25	UW-Eau Claire	W, 9-1
10/26	UW-Eau Claire	W, 11-2 W, 4-3 (ot)
11/2	at SUNY Potsdam	W, 4-3 (ot)
11/8	* #12 Manhattanville	W, 3-1
11/9 11/20	* Neumann at SUNY Geneseo	W, 8-1 W, 9-5
11/23	at Johnson and Wales	W, 10-1
11/24	at Wentworth	T, 2-2 (ot)
12/6	* at Neumann	W, 13-2
12/7	* at #12 Manhattanville	L, 2-7 W, 5-1
1/3	Amherst	
1/4	Williams	W, 6-2
1/10 1/11	+ USA Under-18 + USA Under-18	L, 3-5 L, 3-6
1/15	#9 SUNY Fredonia	W, 4-0
1/18	#8 SUNY Plattsburgh	W, 5-2
1/21	SUNY Cortland	W, 9-4
1/24	#10 SUNY Oswego	L, 2-5
1/25	at #10 SUNY Oswego	L, 3-7
2/1	* at Hobart	W, 8-2
2/7 2/8	* at Utica * at #9 Elmira	W, 8-3
2/0	* #11 Elmira	T, 5-5 (ot) W, 5- 3
2/15	* Utica	W, 8-4
2/28	* Hobart	W, 6-3
3/7	^ Hobart	W, 6-2
3/8	^ Elmira	L, 3-4
+ Exhibi		
	West Contest West Tournament (at RIT	7)
Lono	rrest fournament (ut fai	,
2003 -		(13-7-5)
10/31	#3 St. Norbert	T, 4-4 (ot)
11/1	#3 St. Norbert	L, 2-4
11/7 11/14	+ Humber * #13 Elmira	W, 9-0 W, 4-0
11/15	* Utica	W, 6-1
11/22	at #3 SUNY Oswego	L, 3-5
11/28	Williams	W, 6-2
11/29	#15 New England Coll.	L, 4-5 (ot) T, 5-5 (ot)
12/5	* at #8 Manhattanville	T, 5-5 (ot)
12/6	* at Neumann	W. 11-2

* ECAC West Contest

Plattsburgh Tournament ^ ECAC West Tournament (at Hobart)

12/8

12/15

1/4 1/5

1/12

1/18

1/19

W, 3-2 (ot)

W, 6-3

W, 5-0 W, 6-3

L. 4-7

W, 11-0

10/14 10/20 10/21 10/27

11/3 11/4

* at Canisius

at #13 Cornell

* at Air Force

* at Air Force

* AIC * AIC

T, 2-2 (ot) W, 8-3

T, 4-4 (ot)

W, 8-0

W, 4-2

10/17

10/18

10/31

& vs. St. Lawrence

* at Sacred Heart

* at Sacred Heart * Holy Cross * Holy Cross

#14 Clarkson

at Western Michigan

Year-by-Year Results

All-Time Captains/Rankings at DIII Level

				IGUI	U y I		HUUU	
					_			
0004	0.5	(40.40.4)	/	0. 01.	T17 6 1	11/5	. 3.71	T 0 (
2004		(13-10-1)	11/11	+ St. Clair	W, 6-1	11/7	at Niagara	L, 2-6
10/23 10/29	+ St. Clair at #1 St. Norbert	W, 4-3 L, 1-4	11/17 11/18	* Bentley * Bentley	L, 2-3 (ot) W, 5-1	11/14 11/15	* Army * Army	L, 3-5 W, 6-3
10/20	at #1 St. Norbert	W, 4-3	12/1	* Holy Cross	W, 2-1	11/21	* at Connecticut	L, 1-2
11/5	* #12 Hobart	W, 6-1	12/2	* Holy Cross	W, 5-1	11/22	* at Connecticut	W, 5-4
11/6	* Utica	W, 2-1	12/8	* at Mercyhurst	W, 5-2	11/29	at UMass-Lowell	L, 3-6
11/13	* at #11 Manhattanville	L, 4-5	12/9	* at Mercyhurst	W, 6-4	12/5	* at #10 Air Force	L, 0-2
11/27	at New England College	W, 5-2	12/29	* at Army	L, 1-2	12/6	* at #10 Air Force	W, 3-2 (ot)
11/28	at Williams	W, 5-3	12/30	* at Army	W, 5-3	12/12	* Mercyhurst	W, 6-2 W, 5-3
12/3 12/4	* at #14 Hobart * Neumann	T, 2-2 (ot) W, 7-0	1/4 1/6	at #16 Quinnipiac # 19 Niagara	W, 3-2 L, 3-5	12/13 1/2	* Mercyhurst * at Bentley	W, 3-3 W, 3-2
12/11	at SUNY Geneseo	W, 4-3	1/9	* Canisius	W, 6-3	1/3	* at Bentley	W, 4-2
12/17	+ USA Under-18	W, 7-4	1/12	* at Sacred Heart	W, 4-0	1/9	* Connecticut	W, 5-3
12/18	+ USA Under-18	L, 2-5	1/13	* at Sacred Heart	W, 6-3	1/10	* Connecticut	W, 7-4
1/8	SUNY Plattsburgh	L, 4-5	1/19	* Connecticut	L, 3-4 (ot)	1/16	* AIC	W, 5-3
1/11	#7 SUNY Fredonia	L, 3-5	1/20	* Connecticut	W, 4-2	1/17	* AIC	W, 6-1
1/14	#9 SUNY Oswego	L, 2-5	1/26	* at AIC	W, 6-2	1/22	* at Canisius	W, 5-2
1/15	at #9 SUNY Oswego	W, 5-3	1/27 2/2	* at AIC * Canisius	W, 3-2 L, 1-4	1/25	* at Canisius	W, 4-3 L, 3-6
1/21 1/29	* at Elmira at Curry	W, 4-3 L, 3-6	2/3	* at Canisius	W, 4-2	1/30 2/6	&+ USA-Under 18 * Sacred Heart	L, 3-6 L, 4-6
1/30	at Wentworth	W, 4-2	2/9	* Air Force	W, 5-4	2/7	* Sacred Heart	W, 5-3
2/4	* at Neumann	W, 6-3	2/10	* Air Force	W, 2-1	2/13	* at Holy Cross	W, 6-0
2/5	at Lebanon Valley	W, 7-4	2/16	* Mercyhurst	W, 6-5	2/14	* at Holy Cross	W, 3-1
2/11	* at Utica	L, 2-6	2/17	* Mercyhurst	L, 2-3	2/20	* at Army	W, 3-2
2/12	* Elmira	L, 6-7 (ot)	2/23	* at Bentley	W, 3-0	2/21	* at Army	T, 1-1 (ot)
2/18	* Lebanon Valley	W, 12-2	2/24	* at Bentley	L, 6-7	2/27	* Air Force	W, 6-4
2/19	* #2 Manhattanville	L, 1-2 (ot)	+ Exhib		utaata	2/28	* Air Force	L, 1-3
3/4 + <i>Exhibi</i>	! vs. #6 Manhattanville	L, 2-6	Allani	ic Hockey Association Co	niesis	3/13 3/14	! Holy Cross ! Holy Cross	L, 3-5 W, 6-4
	West Contest		▶ 2007	7-08	(19-12-6)	3/15	! Holy Cross	W, 9-5
	West Tournament (at Utica	a)	10/11	+ Guelph	W, 6-1	3/20	# vs. Mercyhurst	L, 4-5 (ot)
	(•	10/13	at Colgate	L, 5-6	+ Exhibi		, . (. ,
2005		(9-24-2)	10/19	Bowling Green	L, 3-5		e Cross Arena	
10/8	+ Waterloo	W, 5-4	10/27	& vs. # 19 Cornell	W, 4-1		Holiday Classic	
10/14	% at Quinnipiac	L, 2-6	11/2	* Canisius	W, 4-3	* Atlanti	c Hockey Association C	contests
		TAT = 0	11/2	* -+ C:-:		1 1 41 4:	. TT1i. O L C1-	
10/15	% vs. Air Force	W, 5-2	11/3	* at Canisius	L, 2-6		: Hockey Quarterfinals	
10/21	at Canisius	W, 5-3	11/9	* Air Force	L, 2-6 L, 1-2 (ot)		: Hockey Quarterfinals c Hockey Semifinal (at	
10/21 10/22	at Canisius Canisius	W, 5-3 L, 1-2		* Air Force * Air Force	L, 2-6 L, 1-2 (ot) W, 4-3		c Hockey Semifinal (at	BCA)
10/21	at Canisius	W, 5-3	11/9 11/10	* Air Force * Air Force * Mercyhurst	L, 2-6 L, 1-2 (ot)	# Atlanti	c Hockey Semifinal (at	
10/21 10/22 10/28	at Canisius Canisius #18 St. Lawrence	W, 5-3 L, 1-2 W, 3-2	11/9 11/10 11/16 11/17 11/23	* Air Force * Air Force * Mercyhurst * Mercyhurst * Army	L, 2-6 L, 1-2 (ot) W, 4-3 L, 3-6	# Atlanti	c Hockey Semifinal (at - 10	BCA) (28-12-1) W, 3-2 L, 2-3
10/21 10/22 10/28 10/29 11/4 11/5	at Canisius Canisius #18 St. Lawrence #18 St. Lawrence Alabama-Huntsville Alabama-Huntsville	W, 5-3 L, 1-2 W, 3-2 L, 3-6 L, 2-3 L, 1-4	11/9 11/10 11/16 11/17 11/23 11/24	* Air Force * Air Force * Mercyhurst * Mercyhurst * Army * Army	L, 2-6 L, 1-2 (ot) W, 4-3 L, 3-6 W, 3-2 (ot) T, 2-2 (ot) T, 1-1 (ot)	# Atlanti > 2009 10/3 10/10 10/16	c Hockey Semifinal (at -10 + York & vs. Colgate at St. Lawrence	BCA) (28-12-1) W, 3-2 L, 2-3 L, 3-5
10/21 10/22 10/28 10/29 11/4 11/5 11/12	at Canisius Canisius #18 St. Lawrence #18 St. Lawrence Alabama-Huntsville Alabama-Huntsville at Robert Morris	W, 5-3 L, 1-2 W, 3-2 L, 3-6 L, 2-3 L, 1-4 T, 5-5 (ot)	11/9 11/10 11/16 11/17 11/23 11/24 11/30	* Air Force * Air Force * Mercyhurst * Mercyhurst * Army * Army * at Bentley	L, 2-6 L, 1-2 (ot) W, 4-3 L, 3-6 W, 3-2 (ot) T, 2-2 (ot) T, 1-1 (ot) W, 3-2	# Atlanti	c Hockey Semifinal (at -10 + York & vs. Colgate at St. Lawrence at Clarkson	BCA) (28-12-1) W, 3-2 L, 2-3 L, 3-5 L, 1-3
10/21 10/22 10/28 10/29 11/4 11/5 11/12 11/13	at Canisius Canisius #18 St. Lawrence #18 St. Lawrence Alabama-Huntsville Alabama-Huntsville at Robert Morris at Robert Morris	W, 5-3 L, 1-2 W, 3-2 L, 3-6 L, 2-3 L, 1-4 T, 5-5 (ot) L, 2-4	11/9 11/10 11/16 11/17 11/23 11/24 11/30 12/1	* Air Force * Air Force * Mercyhurst * Mercyhurst * Army * Army * at Bentley * at Bentley	L, 2-6 L, 1-2 (ot) W, 4-3 L, 3-6 W, 3-2 (ot) T, 2-2 (ot) T, 1-1 (ot) W, 3-2 T, 2-2 (ot)	# Atlanti	c Hockey Semifinal (at -10 + York & vs. Colgate at St. Lawrence at Clarkson * at Air Force	BCA) (28-12-1) W, 3-2 L, 2-3 L, 3-5 L, 1-3 L, 4-5
10/21 10/22 10/28 10/29 11/4 11/5 11/12 11/13 11/19	at Canisius Canisius #18 St. Lawrence #18 St. Lawrence Alabama-Huntsville Alabama-Huntsville at Robert Morris at Robert Morris at Niagara	W, 5-3 L, 1-2 W, 3-2 L, 3-6 L, 2-3 L, 1-4 T, 5-5 (ot) L, 2-4 L, 2-3	11/9 11/10 11/16 11/17 11/23 11/24 11/30 12/1 12/7	* Air Force * Air Force * Mercyhurst * Mercyhurst * Army * Army * at Bentley * at Bentley * at AIC	L, 2-6 L, 1-2 (ot) W, 4-3 L, 3-6 W, 3-2 (ot) T, 2-2 (ot) T, 1-1 (ot) W, 3-2 T, 2-2 (ot) L, 1-4	# Atlanti > 2009 10/3 10/10 10/16 10/17 10/23 10/24	c Hockey Semifinal (at + York & vs. Colgate at St. Lawrence at Clarkson * at Air Force * at Air Force	(28-12-1) (28-12-1) W, 3-2 L, 2-3 L, 3-5 L, 1-3 L, 4-5 L, 2-3 (ot)
10/21 10/22 10/28 10/29 11/4 11/5 11/12 11/13 11/19 11/26	at Canisius Canisius #18 St. Lawrence #18 St. Lawrence Alabama-Huntsville Alabama-Huntsville at Robert Morris at Robert Morris at Niagara at AIC	W, 5-3 L, 1-2 W, 3-2 L, 3-6 L, 2-3 L, 1-4 T, 5-5 (ot) L, 2-4 L, 2-3 W, 5-0	11/9 11/10 11/16 11/17 11/23 11/24 11/30 12/1 12/7 12/8	* Air Force * Air Force * Mercyhurst * Mercyhurst * Army * Army * at Bentley * at Bentley * at AIC * at AIC	L, 2-6 L, 1-2 (ot) W, 4-3 L, 3-6 W, 3-2 (ot) T, 2-2 (ot) T, 1-1 (ot) W, 3-2 T, 2-2 (ot) L, 1-4 W, 5-0	# Atlanti > 2009 10/3 10/10 10/16 10/17 10/23 10/24 10/30	c Hockey Semifinal (at + York & vs. Colgate at St. Lawrence at Clarkson * at Air Force * at Air Force * Connecticut	(28-12-1) W, 3-2 L, 2-3 L, 3-5 L, 1-3 L, 4-5 L, 2-3 (ot) W, 6-2
10/21 10/22 10/28 10/29 11/4 11/5 11/12 11/13 11/19	at Canisius Canisius #18 St. Lawrence #18 St. Lawrence Alabama-Huntsville Alabama-Huntsville at Robert Morris at Robert Morris at Niagara	W, 5-3 L, 1-2 W, 3-2 L, 3-6 L, 2-3 L, 1-4 T, 5-5 (ot) L, 2-4 L, 2-3	11/9 11/10 11/16 11/17 11/23 11/24 11/30 12/1 12/7	* Air Force * Air Force * Mercyhurst * Mercyhurst * Army * Army * at Bentley * at Bentley * at AIC	L, 2-6 L, 1-2 (ot) W, 4-3 L, 3-6 W, 3-2 (ot) T, 2-2 (ot) T, 1-1 (ot) W, 3-2 T, 2-2 (ot) L, 1-4 W, 5-0 W, 4-3	# Atlanti > 2009 10/3 10/10 10/16 10/17 10/23 10/24	c Hockey Semifinal (at + York & vs. Colgate at St. Lawrence at Clarkson * at Air Force * at Air Force	(28-12-1) (28-12-1) W, 3-2 L, 2-3 L, 3-5 L, 1-3 L, 4-5 L, 2-3 (ot)
10/21 10/22 10/28 10/29 11/4 11/5 11/12 11/13 11/19 11/26 11/27	at Canisius Canisius #18 St. Lawrence #18 St. Lawrence Alabama-Huntsville Alabama-Huntsville Alabama-Huntsville at Robert Morris at Robert Morris at Niagara at AIC at Sacred Heart	W, 5-3 L, 1-2 W, 3-2 L, 3-6 L, 2-3 L, 1-4 T, 5-5 (ot) L, 2-4 L, 2-3 W, 5-0 L, 5-8	11/9 11/10 11/16 11/17 11/23 11/24 11/30 12/1 12/7 12/8 12/29	* Air Force * Air Force * Mercyhurst * Mercyhurst * Army * Army * at Bentley * at Bentley * at AIC * at AIC % at #12 Minnesota	L, 2-6 L, 1-2 (ot) W, 4-3 L, 3-6 W, 3-2 (ot) T, 2-2 (ot) T, 1-1 (ot) W, 3-2 T, 2-2 (ot) L, 1-4 W, 5-0 W, 4-3	# Atlanti > 2009 10/3 10/10 10/16 10/17 10/23 10/24 10/30 10/31	c Hockey Semifinal (at -10 + York & vs. Colgate at St. Lawrence at Clarkson * at Air Force * A Air Force * Connecticut * Connecticut	BCA) (28-12-1) W, 3-2 L, 2-3 L, 3-5 L, 1-3 L, 4-5 L, 2-3 (ot) W, 6-2 W, 7-0
10/21 10/22 10/28 10/29 11/4 11/5 11/12 11/13 11/19 11/26 11/27 12/2 12/3 12/9	at Canisius Canisius #18 St. Lawrence #18 St. Lawrence Alabama-Huntsville Alabama-Huntsville at Robert Morris at Niagara at AIC at Sacred Heart Union at Union SUNY Geneseo	W, 5-3 L, 1-2 W, 3-2 L, 3-6 L, 2-3 L, 1-4 T, 5-5 (ot) L, 2-4 L, 2-3 W, 5-0 L, 5-8 L, 2-3 L, 0-2 W, 6-1	11/9 11/10 11/16 11/17 11/23 11/24 11/30 12/1 12/7 12/8 12/29 12/30 1/4 1/5	* Air Force * Air Force * Mir Force * Mercyhurst * Mercyhurst * Army * Army * at Bentley * at Bentley * at AIC * at AIC % at #12 Minnesota % vs. #14 Boston Colle * at Holy Cross * at Holy Cross * at Holy Cross	L, 2-6 L, 1-2 (ot) W, 4-3 L, 3-6 W, 3-2 (ot) T, 2-2 (ot) T, 1-1 (ot) W, 3-2 T, 2-2 (ot) L, 1-4 W, 5-0 W, 4-3 ge L, 0-6 W, 5-2 W, 5-1	# Atlanti 2009 10/3 10/10 10/16 10/17 10/23 10/24 10/30 10/31 11/6 11/7 11/13	c Hockey Semifinal (at -10 + York & vs. Colgate at St. Lawrence at Clarkson * at Air Force * At Air Force * Connecticut * Connecticut * Army * at Mercyhurst	BCA) (28-12-1) W, 3-2 L, 2-3 L, 3-5 L, 1-3 L, 4-5 L, 2-3 (ot) W, 6-2 W, 7-0 W, 6-1 W, 2-1 W, 2-1
10/21 10/22 10/28 10/29 11/4 11/5 11/12 11/13 11/19 11/26 11/27 12/2 12/3 12/9 12/10	at Canisius Canisius #18 St. Lawrence #18 St. Lawrence Alabama-Huntsville Alabama-Huntsville Alabama-Huntsville at Robert Morris at Robert Morris at Niagara at AIC at Sacred Heart Union at Union SUNY Geneseo at Rensselaer	W, 5-3 L, 1-2 W, 3-2 L, 3-6 L, 2-3 L, 1-4 T, 5-5 (ot) L, 2-4 L, 2-3 W, 5-0 L, 5-8 L, 2-3 L, 0-2 W, 6-1 L, 7-10	11/9 11/10 11/16 11/17 11/23 11/24 11/30 12/1 12/7 12/8 12/29 12/30 1/4 1/5 1/11	* Air Force * Air Force * Mercyhurst * Mercyhurst * Army * Army * at Bentley * at Bentley * at AIC * at AIC % at #12 Minnesota % vs. #14 Boston Colle * at Holy Cross * at Holy Cross * at Air Force	L, 2-6 L, 1-2 (ot) W, 4-3 L, 3-6 W, 3-2 (ot) T, 2-2 (ot) T, 1-1 (ot) W, 3-2 T, 2-2 (ot) L, 1-4 W, 5-0 W, 4-3 ge L, 0-6 W, 5-2 W, 5-1 L, 2-5	# Atlanti 2009 10/3 10/10 10/16 10/17 10/23 10/24 10/30 10/31 11/6 11/7 11/13 11/14	c Hockey Semifinal (at +10 + York & vs. Colgate at St. Lawrence at Clarkson * at Air Force * at Air Force * Connecticut * Connecticut * Army * Army * at Mercyhurst * at Mercyhurst	BCA) (28-12-1) W, 3-2 L, 2-3 L, 3-5 L, 1-3 L, 4-5 L, 2-3 (ot) W, 6-2 W, 7-0 W, 6-1 W, 2-1 W, 3-2
10/21 10/22 10/28 10/29 11/4 11/5 11/12 11/13 11/19 11/27 12/2 12/3 12/9 12/30	at Canisius Canisius #18 St. Lawrence #18 St. Lawrence Alabama-Huntsville Alabama-Huntsville at Robert Morris at Niagara at AIC at Sacred Heart Union at Union SUNY Geneseo at Rensselaer at Air Force	W, 5-3 L, 1-2 W, 3-2 L, 3-6 L, 2-3 L, 1-4 T, 5-5 (ot) L, 2-4 L, 2-3 W, 5-0 L, 5-8 L, 2-3 L, 0-2 W, 6-1 L, 7-10 L, 2-3	11/9 11/10 11/16 11/17 11/23 11/24 11/30 12/1 12/7 12/8 12/29 12/30 1/4 1/5 1/11 1/12	* Air Force * Air Force * Mercyhurst * Mercyhurst * Army * Army * at Bentley * at Bentley * at AIC * at AIC % at #12 Minnesota % vs. #14 Boston Colle * at Holy Cross * at Holy Cross * at Holy Cross * at Air Force * at Air Force	L, 2-6 L, 1-2 (ot) W, 4-3 L, 3-6 W, 3-2 (ot) T, 2-2 (ot) T, 1-1 (ot) W, 3-2 T, 2-2 (ot) L, 1-4 W, 5-0 W, 4-3 Ge W, 5-2 W, 5-1 L, 2-5 W, 4-3 (ot)	# Atlanti	c Hockey Semifinal (at +10 + York & vs. Colgate at St. Lawrence at Clarkson * at Air Force * at Air Force * Connecticut * Connecticut * Army * Army * at Mercyhurst * at Mercyhurst * Sacred Heart	BCA) (28-12-1) W, 3-2 L, 2-3 L, 3-5 L, 1-3 L, 4-5 L, 2-3 (ot) W, 6-2 W, 7-0 W, 6-1 W, 2-1 W, 3-2 W, 3-2
10/21 10/22 10/28 10/29 11/4 11/5 11/12 11/13 11/19 11/27 12/2 12/3 12/9 12/10 12/30 12/31	at Canisius Canisius #18 St. Lawrence #18 St. Lawrence Alabama-Huntsville Alabama-Huntsville at Robert Morris at Niagara at AIC at Sacred Heart Union at Union SUNY Geneseo at Rensselaer at Air Force at Air Force	W, 5-3 L, 1-2 W, 3-2 L, 3-6 L, 2-3 L, 1-4 T, 5-5 (ot) L, 2-4 L, 2-3 W, 5-0 L, 5-8 L, 2-3 L, 0-2 W, 6-1 L, 7-10 L, 2-3 T, 2-2 (ot)	11/9 11/10 11/16 11/17 11/23 11/24 11/30 12/1 12/7 12/8 12/29 12/30 1/4 1/5 1/11 1/12	* Air Force * Air Force * Mir Force * Mercyhurst * Mercyhurst * Army * Army * at Bentley * at Bentley * at AIC * at AIC % at #12 Minnesota % vs. #14 Boston Colle * at Holy Cross * at Holy Cross * at Air Force * at Air Force * Sacred Heart	L, 2-6 L, 1-2 (ot) W, 4-3 L, 3-6 W, 3-2 (ot) T, 2-2 (ot) T, 1-1 (ot) W, 3-2 T, 2-2 (ot) L, 1-4 W, 5-0 W, 4-3 ge L, 0-6 W, 5-2 W, 5-1 L, 2-5 W, 4-3 (ot) W, 4-2	# Atlanti	c Hockey Semifinal (at -10 + York & vs. Colgate at St. Lawrence at Clarkson * at Air Force * at Air Force * Connecticut * Connecticut * Army * at Mercyhurst * at Mercyhurst * Sacred Heart * Sacred Heart	BCA) (28-12-1) W, 3-2 L, 2-3 L, 3-5 L, 1-3 L, 4-5 L, 2-3 (ot) W, 6-2 W, 7-0 W, 6-1 W, 2-1 W, 2-1 W, 3-2 W, 3-2 W, 5-3
10/21 10/22 10/28 10/29 11/4 11/5 11/12 11/13 11/19 11/26 11/27 12/2 12/3 12/9 12/10 12/30 12/30 12/30	at Canisius Canisius H18 St. Lawrence #18 St. Lawrence Alabama-Huntsville Alabama-Huntsville Alabama-Huntsville at Robert Morris at Robert Morris at AIC at Sacred Heart Union at Union SUNY Geneseo at Rensselaer at Air Force at Air Force at H18 Clarkson	W, 5-3 L, 1-2 W, 3-2 L, 3-6 L, 2-3 L, 1-4 T, 5-5 (ot) L, 2-4 L, 2-3 W, 5-0 L, 5-8 L, 2-3 L, 0-2 W, 6-1 L, 7-10 L, 2-3 T, 2-2 (ot) L, 2-5	11/9 11/10 11/16 11/17 11/23 11/24 11/30 12/1 12/7 12/8 12/29 12/30 1/4 1/5 1/11 1/12 1/18	* Air Force * Air Force * Mercyhurst * Mercyhurst * Army * Army * at Bentley * at Bentley * at AIC * at AIC % at #12 Minnesota % vs. #14 Boston Colle * at Holy Cross * at Holy Cross * at Air Force * at Air Force * Sacred Heart * Sacred Heart	L, 2-6 L, 1-2 (ot) W, 4-3 L, 3-6 W, 3-2 (ot) T, 2-2 (ot) T, 1-1 (ot) W, 3-2 T, 2-2 (ot) L, 1-4 W, 5-0 W, 4-3 ge L, 0-6 W, 5-2 W, 5-1 L, 2-5 W, 4-3 (ot) W, 4-2 W, 4-2	# Atlanti	c Hockey Semifinal (at -10 + York & vs. Colgate at St. Lawrence at Clarkson * at Air Force * at Air Force * Connecticut * Connecticut * Army * at Mercyhurst * at Mercyhurst * at Mercyhurst * Sacred Heart * Sacred Heart * at Holy Cross	BCA) (28-12-1) W, 3-2 L, 2-3 L, 3-5 L, 1-3 L, 4-5 L, 2-3 (ot) W, 6-2 W, 7-0 W, 6-1 W, 2-1 W, 2-1 W, 3-2 W, 3-2 W, 5-3 T, 1-1 (ot)
10/21 10/22 10/28 10/29 11/4 11/5 11/12 11/13 11/19 11/27 12/2 12/3 12/9 12/10 12/30 12/31	at Canisius Canisius #18 St. Lawrence #18 St. Lawrence Alabama-Huntsville Alabama-Huntsville at Robert Morris at Niagara at AIC at Sacred Heart Union SUNY Geneseo at Rensselaer at Air Force at #18 Clarkson at #8 Cornell	W, 5-3 L, 1-2 W, 3-2 L, 3-6 L, 2-3 L, 1-4 T, 5-5 (ot) L, 2-4 L, 2-3 W, 5-0 L, 5-8 L, 2-3 L, 0-2 W, 6-1 L, 7-10 L, 2-3 T, 2-2 (ot) L, 2-5 L, 1-3	11/9 11/10 11/16 11/17 11/23 11/24 11/30 12/1 12/7 12/8 12/29 12/30 1/4 1/5 1/11 1/12	* Air Force * Air Force * Mir Force * Mercyhurst * Mercyhurst * Army * Army * at Bentley * at Bentley * at AIC * at AIC % at #12 Minnesota % vs. #14 Boston Colle * at Holy Cross * at Holy Cross * at Air Force * at Air Force * Sacred Heart	L, 2-6 L, 1-2 (ot) W, 4-3 L, 3-6 W, 3-2 (ot) T, 2-2 (ot) T, 1-1 (ot) W, 3-2 T, 2-2 (ot) L, 1-4 W, 5-0 W, 4-3 ge L, 0-6 W, 5-2 W, 5-1 L, 2-5 W, 4-3 (ot) W, 4-2 L, 0-3	# Atlanti	c Hockey Semifinal (at +10 + York & vs. Colgate at St. Lawrence at Clarkson * at Air Force * Connecticut * Connecticut * Army * Army * at Mercyhurst * at Mercyhurst * Sacred Heart * at Holy Cross * at Holy Cross * at Holy Cross	BCA) (28-12-1) W, 3-2 L, 2-3 L, 3-5 L, 1-3 L, 4-5 L, 2-3 (ot) W, 6-2 W, 7-0 W, 6-1 W, 2-1 W, 2-1 W, 3-2 W, 3-2 W, 5-3 T, 1-1 (ot) W, 3-2 (ot)
10/21 10/22 10/28 10/29 11/4 11/5 11/12 11/13 11/19 11/26 11/27 12/2 12/3 12/30 12/30 12/31 1/6 1/7	at Canisius Canisius H18 St. Lawrence #18 St. Lawrence Alabama-Huntsville Alabama-Huntsville Alabama-Huntsville at Robert Morris at Robert Morris at AIC at Sacred Heart Union at Union SUNY Geneseo at Rensselaer at Air Force at Air Force at H18 Clarkson	W, 5-3 L, 1-2 W, 3-2 L, 3-6 L, 2-3 L, 1-4 T, 5-5 (ot) L, 2-4 L, 2-3 W, 5-0 L, 5-8 L, 2-3 L, 0-2 W, 6-1 L, 7-10 L, 2-3 T, 2-2 (ot) L, 2-5 L, 1-3 L, 2-4	11/9 11/10 11/16 11/17 11/23 11/24 11/30 12/1 12/7 12/8 12/29 12/30 1/4 1/5 1/11 1/12 1/18 1/19	* Air Force * Air Force * Mercyhurst * Mercyhurst * Army * Army * at Bentley * at Bentley * at AIC % at #12 Minnesota % vs. #14 Boston Colle * at Holy Cross * at Holy Cross * at Air Force * at Air Force * at Air Force * Sacred Heart * Sacred Heart * at Connecticut * at Connecticut * AIC	L, 2-6 L, 1-2 (ot) W, 4-3 L, 3-6 W, 3-2 (ot) T, 2-2 (ot) T, 1-1 (ot) W, 3-2 T, 2-2 (ot) L, 1-4 W, 5-0 W, 4-3 ge L, 0-6 W, 5-2 W, 5-1 L, 2-5 W, 4-3 (ot) W, 4-2 W, 4-2	# Atlanti	c Hockey Semifinal (at -10 + York & vs. Colgate at St. Lawrence at Clarkson * at Air Force * at Air Force * Connecticut * Connecticut * Army * at Mercyhurst * at Mercyhurst * at Mercyhurst * Sacred Heart * Sacred Heart * at Holy Cross	BCA) (28-12-1) W, 3-2 L, 2-3 L, 3-5 L, 1-3 L, 4-5 L, 2-3 (ot) W, 6-2 W, 7-0 W, 6-1 W, 2-1 W, 2-1 W, 3-2 W, 3-2 W, 5-3 T, 1-1 (ot)
10/21 10/22 10/28 11/4 11/5 11/12 11/13 11/19 11/26 12/2 12/3 12/9 12/10 12/30 12/31 1/6 1/7 1/14	at Canisius Canisius Has St. Lawrence Has St. Lawrence Alabama-Huntsville Alabama-Huntsville at Robert Morris at Niagara at AIC at Sacred Heart Union at Union SUNY Geneseo at Rensselaer at Air Force at Air Force at His Clarkson at #8 Cornell SUNY Oswego	W, 5-3 L, 1-2 W, 3-2 L, 3-6 L, 2-3 L, 1-4 T, 5-5 (ot) L, 2-4 L, 2-3 W, 5-0 L, 5-8 L, 2-3 L, 0-2 W, 6-1 L, 7-10 L, 2-3 T, 2-2 (ot) L, 2-5 L, 1-3	11/9 11/10 11/16 11/17 11/23 11/24 11/30 12/1 12/7 12/8 12/29 12/30 1/4 1/5 1/11 1/12 1/18 1/19 1/25 1/26 2/1	* Air Force * Air Force * Mercyhurst * Mercyhurst * Mercyhurst * Army * Army * at Bentley * at Bentley * at AIC % at #12 Minnesota % vs. #14 Boston Colle * at Holy Cross * at Holy Cross * at Air Force * Sacred Heart * at Connecticut * at Connecticut * AIC * AIC * AIC	L, 2-6 L, 1-2 (ot) W, 4-3 L, 3-6 W, 3-2 (ot) T, 2-2 (ot) T, 1-1 (ot) W, 3-2 T, 2-2 (ot) L, 1-4 W, 5-0 W, 4-3 ge L, 0-6 W, 5-2 W, 5-1 L, 2-5 W, 4-3 (ot) W, 4-2 L, 0-3 T, 1-1 (ot) L, 1-3 W, 5-2	# Atlanti	c Hockey Semifinal (at +10 + York & vs. Colgate at St. Lawrence at Clarkson * at Air Force * at Air Force * Connecticut * Connecticut * Army * Army * at Mercyhurst * at Mercyhurst * at Mercyhurst * at Holy Cross * at Holy Cross Niagara at Minnesota State at Minnesota State at Minnesota State	BCA) (28-12-1) W, 3-2 L, 2-3 L, 3-5 L, 1-3 L, 4-5 L, 2-3 (ot) W, 6-2 W, 7-0 W, 6-1 W, 2-1 W, 2-1 W, 2-1 W, 3-2 W, 3-2 W, 5-3 T, 1-1 (ot) W, 3-2 (ot) L, 2-3 L, 1-6 L, 0-3
10/21 10/22 10/28 10/29 11/4 11/5 11/12 11/13 11/19 11/26 12/2 12/3 12/9 12/10 12/30 12/31 1/6 1/7 1/14 1/17	at Canisius Canisius #18 St. Lawrence #18 St. Lawrence Alabama-Huntsville Alabama-Huntsville at Robert Morris at Nobert Morris at Niagara at AIC at Sacred Heart Union at Union SUNY Geneseo at Rensselaer at Air Force at Air Force at #18 Clarkson at #18 Cornell SUNY Oswego SUNY Oswego Quinnipiac Quinnipiac	W, 5-3 L, 1-2 W, 3-2 L, 3-6 L, 2-3 L, 1-4 T, 5-5 (ot) L, 2-4 L, 2-3 W, 5-0 L, 5-8 L, 2-3 L, 0-2 W, 6-1 L, 7-10 L, 2-3 T, 2-2 (ot) L, 2-5 L, 1-3 L, 2-4 W, 5-3 L, 1-4 L, 1-1	11/9 11/10 11/16 11/17 11/23 11/24 11/30 12/1 12/7 12/8 12/29 12/30 1/4 1/5 1/11 1/12 1/18 1/19 1/25 1/26 2/1 2/2 2/9	* Air Force * Air Force * Mir Force * Mercyhurst * Mercyhurst * Army * Army * at Bentley * at Bentley * at AIC * at AIC * ot AIC * AIC * Canisius	L, 2-6 L, 1-2 (ot) W, 4-3 L, 3-6 W, 3-2 (ot) T, 1-1 (ot) W, 3-2 T, 2-2 (ot) L, 1-4 W, 5-0 W, 4-3 ge L, 0-6 W, 5-2 W, 5-1 L, 2-5 W, 4-3 (ot) W, 4-2 L, 0-3 T, 1-1 (ot) L, 1-3 W, 5-2 W, 4-1	# Atlanti	c Hockey Semifinal (at -10 + York & vs. Colgate at St. Lawrence at Clarkson * at Air Force * at Air Force * Connecticut * Connecticut * Connecticut * Army * Army * at Mercyhurst * at Mercyhurst * at Mercyhurst * Sacred Heart * Sacred Heart * at Holy Cross Niagara at Minnesota State * Holy Cross	BCA) (28-12-1) W, 3-2 L, 2-3 L, 3-5 L, 1-3 L, 4-5 L, 2-3 (ot) W, 6-2 W, 7-0 W, 6-1 W, 2-1 W, 2-1 W, 3-2 W, 3-2 W, 5-3 T, 1-1 (ot) W, 3-2 (ot) L, 2-3 L, 1-6 L, 0-3 W, 5-2
10/21 10/22 10/28 10/29 11/4 11/5 11/12 11/13 11/19 11/26 11/27 12/2 12/3 12/9 12/10 12/30 11/4 11/4 11/7 11/27 11/27 11/27 11/27 11/27 11/27 11/27 11/27 11/27 11/27 11/27	at Canisius Canisius H18 St. Lawrence #18 St. Lawrence #18 St. Lawrence Alabama-Huntsville Alabama-Huntsville at Robert Morris at Niagara at AIC at Sacred Heart Union at Union SUNY Geneseo at Rensselaer at Air Force at Air Force at H8 Clarkson at #18 Cornell SUNY Oswego SUNY Oswego Quinnipiac Quinnipiac L at USA Under-18	W, 5-3 L, 1-2 W, 3-2 L, 3-6 L, 2-3 L, 1-4 T, 5-5 (ot) L, 2-4 L, 2-3 W, 5-0 L, 5-8 L, 2-3 L, 0-2 W, 6-1 L, 7-10 L, 2-3 T, 2-2 (ot) L, 2-5 L, 1-3 L, 2-4 W, 5-3 L, 1-4 L, 1-4 W, 8-5	11/9 11/10 11/16 11/17 11/23 11/24 11/30 12/1 12/7 12/8 12/29 12/30 1/4 1/5 1/11 1/12 1/18 1/19 1/26 2/1 2/2 2/9 2/10	* Air Force * Air Force * Mir Force * Mercyhurst * Mercyhurst * Army * Army * at Bentley * at Bentley * at AIC % at #12 Minnesota % vs. #14 Boston Colle * at Holy Cross * at Holy Cross * at Holy Cross * at Air Force * Sacred Heart * Sacred Heart * at Connecticut * AIC * AIC * Canisius * at Canisius	L, 2-6 L, 1-2 (ot) W, 4-3 L, 3-6 W, 3-2 (ot) T, 1-1 (ot) W, 3-2 T, 2-2 (ot) L, 1-4 W, 5-0 W, 4-3 ge W, 5-2 W, 5-1 L, 2-5 W, 4-3 (ot) W, 4-2 W, 4-2 L, 0-3 T, 1-1 (ot) L, 1-3 W, 5-2 W, 5-1 L, 2-5 W, 4-3 L, 0-6 W, 4-2 W, 4-2 L, 0-3 T, 1-1 (ot) L, 1-3 W, 5-2 W, 4-1 L, 4-5	# Atlanti	c Hockey Semifinal (at -10 + York & vs. Colgate at St. Lawrence at Clarkson * at Air Force * at Air Force * Connecticut * Connecticut * Army * at Mercyhurst * at Mercyhurst * at Mercyhurst * at Mercyhurst * at Holy Cross * at Holy Cross Niagara at Minnesota State * Holy Cross	BCA) (28-12-1) W, 3-2 L, 2-3 L, 3-5 L, 1-3 L, 4-5 L, 2-3 (ot) W, 6-2 W, 7-0 W, 6-1 W, 2-1 W, 2-1 W, 3-2 W, 3-2 W, 5-3 T, 1-1 (ot) U, 2-3 L, 1-6 L, 0-3 W, 5-2 W, 2-0
10/21 10/22 10/28 10/29 11/4 11/5 11/12 11/13 11/19 11/27 12/2 12/3 12/3 12/30 12/30 11/31 1/6 1/7 1/14 1/17 1/20 1/21 1/22 1/23 1/23 1/23 1/23 1/23 1/23	at Canisius Canisius H18 St. Lawrence H18 St. Lawrence H18 St. Lawrence Alabama-Huntsville Alabama-Huntsville Alabama-Huntsville Alabama-Huntsville at Robert Morris at Niagara at AIC at Sacred Heart Union at Union SUNY Geneseo at Rensselaer at Air Force at Air Force at H18 Clarkson at #8 Cornell SUNY Oswego SUNY Oswego Quinnipiac Quinnipiac Quinnipiac Author-18 Author-18 Author-18	W, 5-3 L, 1-2 W, 3-2 L, 3-6 L, 2-3 L, 1-4 T, 5-5 (ot) L, 2-4 L, 2-3 W, 5-0 L, 5-8 L, 2-3 L, 0-2 W, 6-1 L, 7-10 L, 2-3 T, 2-2 (ot) L, 2-5 L, 1-3 L, 2-4 W, 5-3 L, 1-4 L, 1-4 W, 8-5 L, 6-9	11/9 11/10 11/16 11/17 11/23 11/24 11/30 12/1 12/7 12/8 12/29 12/30 1/4 1/5 1/11 1/12 1/18 1/19 1/25 1/26 1/21 2/1 2/2 2/9 2/10 2/16	* Air Force * Air Force * Mir Force * Mercyhurst * Mercyhurst * Army * Army * at Bentley * at Bentley * at AIC * at AIC * at #12 Minnesota % vs. #14 Boston Colle * at Holy Cross * at Holy Cross * at Air Force * at Air Force * at Air Force * sacred Heart * sacred Heart * at Connecticut * at Connecticut * at Connecticut * at Consius * at Canisius	L, 2-6 L, 1-2 (ot) W, 4-3 L, 3-6 W, 3-2 (ot) T, 2-2 (ot) T, 1-1 (ot) W, 3-2 T, 2-2 (ot) L, 1-4 W, 5-0 W, 4-3 ge L, 0-6 W, 5-2 W, 5-1 L, 2-5 W, 4-3 (ot) W, 4-2 L, 0-3 T, 1-1 (ot) L, 1-3 W, 5-2 W, 4-1 L, 1-3 T, 1-1 (ot) L, 1-3 T, 1-3 T	# Atlanti	c Hockey Semifinal (at -10 + York & vs. Colgate at St. Lawrence at Clarkson * at Air Force * at Air Force * Connecticut * Connecticut * Army * at Mercyhurst * at Mercyhurst * at Mercyhurst * at Mercyhurst * at Holy Cross * at Holy Cross Niagara at Minnesota State at Minnesota State at Minnesota State * Holy Cross * at Holy Cross * at Holy Cross * at Minnesota State * Holy Cross * Holy Cross * at Connecticut	BCA) (28-12-1) W, 3-2 L, 2-3 L, 3-5 L, 1-3 L, 4-5 L, 2-3 (ot) W, 6-2 W, 7-0 W, 6-1 W, 2-1 W, 2-1 W, 3-2 W, 3-2 W, 5-3 T, 1-1 (ot) W, 3-2 (ot) L, 2-3 L, 1-6 L, 0-3 W, 5-0 W, 4-0
10/21 10/22 10/28 10/29 11/4 11/5 11/12 11/13 11/19 11/26 11/27 12/2 12/3 12/30 12/30 12/31 1/6 1/7 1/14 1/17 1/12 1/26 1/21 1/21 1/21 1/21 1/21 1/21	at Canisius Canisius H18 St. Lawrence #18 St. Lawrence H18 St. Lawrence Alabama-Huntsville Alabama-Huntsville at Robert Morris at Nobert Morris at Niagara at AIC at Sacred Heart Union SUNY Geneseo at Rensselaer at Air Force at Air Force at H18 Clarkson at #18 Clarkson at #18 Cornell SUNY Oswego Quinnipiac Quinnipiac L18 Auder-18 at Bowling Green	W, 5-3 L, 1-2 W, 3-2 L, 3-6 L, 2-3 L, 1-4 T, 5-5 (ot) L, 2-4 L, 2-3 W, 5-0 L, 5-8 L, 2-3 L, 0-2 W, 6-1 L, 7-10 L, 2-3 T, 2-2 (ot) L, 2-5 L, 1-3 L, 2-4 W, 5-3 L, 1-4 L, 1-4 W, 8-5 L, 6-9 L, 2-3	11/9 11/10 11/16 11/17 11/23 11/24 11/30 11/21 12/7 12/8 12/29 12/30 1/4 1/5 1/11 1/12 1/18 1/12 1/18 1/26 2/1 2/2 2/9 2/10 2/16 2/22	* Air Force * Air Force * Mir Force * Mercyhurst * Mercyhurst * Army * At my * at Bentley * at Bentley * at AIC % at #12 Minnesota % vs. #14 Boston Colle * at Holy Cross * at Holy Cross * at Holy Cross * at Air Force * at Air Force * Sacred Heart * at Connecticut * AIC * AIC * Canisius * at Canisius * 20 Niagara * at Mercyhurst	L, 2-6 L, 1-2 (ot) W, 4-3 L, 3-6 W, 3-2 (ot) T, 1-1 (ot) W, 3-2 T, 2-2 (ot) L, 1-4 W, 5-0 W, 4-3 ge L, 0-6 W, 5-2 W, 5-1 L, 2-5 W, 4-3 (ot) W, 4-2 L, 0-3 T, 1-1 (ot) L, 1-3 W, 5-2 W, 4-1 L, 4-5 T, 3-3 (ot) T, 3-3 (ot)	# Atlanti	c Hockey Semifinal (at -10 + York & vs. Colgate at St. Lawrence at Clarkson * at Air Force * A Torce * Connecticut * Connecticut * Army * Army * at Mercyhurst * at Mercyhurst * at Mercyhurst * at Holy Cross * at Holy Cross Niagara at Minnesota State * Holy Cross * Holy Cross * At Oross * Holy Cross * Holy Cross * At Connecticut * at Connecticut * at Connecticut * at Connecticut	BCA) (28-12-1) W, 3-2 L, 2-3 L, 3-5 L, 1-3 L, 4-5 L, 2-3 (ot) W, 6-2 W, 7-0 W, 6-1 W, 2-1 W, 2-1 W, 3-2 W, 3-2 W, 5-3 T, 1-1 (ot) W, 3-2 (ot) L, 2-3 L, 1-6 L, 0-3 W, 5-2 W, 2-0 W, 4-0 L, 1-2
10/21 10/22 10/28 10/28 11/4 11/5 11/12 11/13 11/19 11/27 12/2 12/3 12/9 12/10 12/31 1/6 1/7 1/14 1/17 1/20 1/21 1/21 1/21 1/22 1/23 1/23 1/24 1/27 1/27 1/27 1/27 1/27 1/27 1/27 1/27	at Canisius Canisius Has St. Lawrence Has St. Lawrence Alabama-Huntsville Alabama-Huntsville at Robert Morris at Niagara at AIC at Sacred Heart Union at Union SUNY Geneseo at Rensselaer at Air Force at Air Force at Has Clarkson at Has Cornell SUNY Oswego SUNY Oswego Quinnipiac Quinnipiac + at USA Under-18 + at USA Under-18 + at Boding Green at Mercyhurst	W, 5-3 L, 1-2 W, 3-2 L, 3-6 L, 2-3 L, 1-4 T, 5-5 (ot) L, 2-4 L, 2-3 W, 5-0 L, 5-8 L, 2-3 L, 0-2 W, 6-1 L, 7-10 L, 2-3 T, 2-2 (ot) L, 2-5 L, 1-3 L, 2-4 W, 5-3 L, 1-4 L, 1-4 W, 8-5 L, 6-9 L, 2-3 L, 3-4	11/9 11/10 11/16 11/17 11/23 11/24 11/30 12/1 12/7 12/8 12/29 12/30 1/4 1/5 1/11 1/12 1/18 1/19 1/26 2/1 2/2 2/10 2/16 2/12 2/23	* Air Force * Air Force * Mir Force * Mercyhurst * Mercyhurst * Mercyhurst * Army * Army * at Bentley * at Bentley * at AIC * at AIC % at #12 Minnesota % vs. #14 Boston Colle * at Holy Cross * at Holy Cross * at Holy Cross * at Air Force * Sacred Heart * Sacred Heart * at Connecticut * AIC * AIC * Canisius * at Canisius * at Canisius * at Mercyhurst * at Mercyhurst * at Mercyhurst * at Mercyhurst	L, 2-6 L, 1-2 (ot) W, 4-3 L, 3-6 W, 3-2 (ot) T, 2-2 (ot) T, 1-1 (ot) W, 3-2 T, 2-2 (ot) L, 1-4 W, 5-0 W, 4-3 ge W, 5-1 L, 2-5 W, 4-3 (ot) W, 4-2 W, 4-2 L, 0-3 T, 1-1 (ot) L, 1-3 W, 5-2 W, 4-1 L, 4-5 T, 3-3 (ot) T, 3-3 (ot) U, 4-2	# Atlanti	c Hockey Semifinal (at -10 + York & vs. Colgate at St. Lawrence at Clarkson * at Air Force * at Air Force * Connecticut * Connecticut * Army * at Mercyhurst * at Mercyhurst * at Mercyhurst * at Holy Cross * at Holy Cross Niagara at Minnesota State * Holy Cross * at Connecticut * at Connecticut * at Connecticut * at AIC	BCA) (28-12-1) W, 3-2 L, 2-3 L, 3-5 L, 1-3 L, 4-5 L, 2-3 (ot) W, 6-2 W, 7-0 W, 6-1 W, 2-1 W, 2-1 W, 3-2 W, 3-2 W, 5-3 T, 1-1 (ot) W, 3-2 (ot) L, 2-3 L, 1-6 L, 0-3 W, 5-2 W, 2-0 W, 4-0 L, 1-2 W, 5-3
10/21 10/22 10/28 10/29 11/4 11/5 11/12 11/13 11/19 11/26 11/27 12/2 12/3 12/30 12/30 12/31 1/6 1/7 1/14 1/17 1/14 1/17 1/26 1/27 1/27 1/27 1/27 1/27 1/27 1/27 1/27	at Canisius Canisius H18 St. Lawrence #18 St. Lawrence H18 St. Lawrence Alabama-Huntsville Alabama-Huntsville at Robert Morris at Nobert Morris at Niagara at AIC at Sacred Heart Union SUNY Geneseo at Rensselaer at Air Force at Air Force at H18 Clarkson at #18 Clarkson at #18 Cornell SUNY Oswego Quinnipiac Quinnipiac L18 Auder-18 at Bowling Green	W, 5-3 L, 1-2 W, 3-2 L, 3-6 L, 2-3 L, 1-4 T, 5-5 (ot) L, 2-4 L, 2-3 W, 5-0 L, 5-8 L, 2-3 L, 0-2 W, 6-1 L, 7-10 L, 2-3 T, 2-2 (ot) L, 2-5 L, 1-3 L, 2-4 W, 5-3 L, 1-4 L, 1-4 L, 1-4 L, 3-4 L, 3-4 L, 3-4 L, 3-3 L, 3-4 L, 3-3	11/9 11/10 11/16 11/17 11/23 11/24 11/30 11/21 12/7 12/8 12/29 12/30 1/4 1/5 1/11 1/12 1/18 1/12 1/18 1/26 2/1 2/2 2/9 2/10 2/16 2/22	* Air Force * Air Force * Mir Force * Mercyhurst * Mercyhurst * Army * At my * at Bentley * at Bentley * at AIC % at #12 Minnesota % vs. #14 Boston Colle * at Holy Cross * at Holy Cross * at Holy Cross * at Air Force * at Air Force * Sacred Heart * at Connecticut * AIC * AIC * Canisius * at Canisius * 20 Niagara * at Mercyhurst	L, 2-6 L, 1-2 (ot) W, 4-3 L, 3-6 W, 3-2 (ot) T, 1-1 (ot) W, 3-2 T, 2-2 (ot) L, 1-4 W, 5-0 W, 4-3 ge L, 0-6 W, 5-2 W, 5-1 L, 2-5 W, 4-3 (ot) W, 4-2 L, 0-3 T, 1-1 (ot) L, 1-3 W, 5-2 W, 4-1 L, 4-5 T, 3-3 (ot) T, 3-3 (ot)	# Atlanti	c Hockey Semifinal (at -10 + York & vs. Colgate at St. Lawrence at Clarkson * at Air Force * A Torce * Connecticut * Connecticut * Army * Army * at Mercyhurst * at Mercyhurst * at Mercyhurst * at Holy Cross * at Holy Cross Niagara at Minnesota State * Holy Cross * Holy Cross * At Oross * Holy Cross * Holy Cross * At Connecticut * at Connecticut * at Connecticut * at Connecticut	BCA) (28-12-1) W, 3-2 L, 2-3 L, 3-5 L, 1-3 L, 4-5 L, 2-3 (ot) W, 6-2 W, 7-0 W, 6-1 W, 2-1 W, 2-1 W, 3-2 W, 3-2 W, 5-3 T, 1-1 (ot) W, 3-2 (ot) L, 2-3 L, 1-6 L, 0-3 W, 5-2 W, 2-0 W, 4-0 L, 1-2
10/21 10/22 10/28 10/29 11/4 11/5 11/12 11/13 11/19 11/27 12/2 12/3 12/9 12/10 12/30 12/30 11/4 11/27 11/27 11/29 12/10 12/30 11/31 1/6 11/7 11/27 11/	at Canisius Canisius Has St. Lawrence #18 St. Lawrence Alabama-Huntsville Alabama-Huntsville Alabama-Huntsville at Robert Morris at Niagara at AIC at Sacred Heart Union at Union SUNY Geneseo at Rensselaer at Air Force at Air Force at Has Clarkson at #8 Cornell SUNY Oswego SUNY Oswego Quinnipiac Quinnipiac Quinnipiac + at USA Under-18 + at USA Under-18 at Bowling Green at Mercyhurst at Alabama-Huntsville	W, 5-3 L, 1-2 W, 3-2 L, 3-6 L, 2-3 L, 1-4 T, 5-5 (ot) L, 2-4 L, 2-3 W, 5-0 L, 5-8 L, 2-3 L, 0-2 W, 6-1 L, 7-10 L, 2-3 T, 2-2 (ot) L, 2-5 L, 1-3 L, 2-4 W, 5-3 L, 1-4 L, 1-4 W, 8-5 L, 6-9 L, 2-3 L, 3-4	11/9 11/10 11/16 11/17 11/23 11/24 11/30 12/1 12/2 12/8 12/29 12/30 1/4 1/5 1/11 1/12 1/18 1/19 1/25 1/26 2/1 2/1 2/2 2/9 2/16 2/22 2/23 2/23	* Air Force * Air Force * Mir Force * Mercyhurst * Mercyhurst * Army * Army * at Bentley * at Bentley * at AIC * at AIC * at AIC * at Holy Cross * at Holy Cross * at Holy Cross * at Air Force * AIC * Canisius * at Connecticut * AIC * Canisius * at Canisius * at Mercyhurst * at Mercyhurst * at Mercyhurst * Bentley	L, 2-6 L, 1-2 (ot) W, 4-3 L, 3-6 W, 3-2 (ot) T, 2-2 (ot) T, 1-1 (ot) W, 3-2 T, 2-2 (ot) L, 1-4 W, 5-0 W, 5-1 L, 2-5 W, 5-1 L, 2-5 W, 4-3 (ot) W, 4-2 W, 4-2 L, 0-3 T, 1-1 (ot) L, 1-3 W, 5-2 W, 5-1 L, 4-5 T, 3-3 (ot) T, 3-3 (ot) W, 4-2 W, 5-2 W, 5-4 (ot)	# Atlanti	c Hockey Semifinal (at -10 + York & vs. Colgate at St. Lawrence at Clarkson * at Air Force * Connecticut * Connecticut * Army * at Mercyhurst * at Mercyhurst * at Mercyhurst * at Mercyhurst * at Holy Cross * at Holy Cross * at Holy Cross * at Minnesota State at Minnesota State at Minnesota State * Holy Cross * at Connecticut * at Connecticut * at Connecticut * at AIC * at AIC	BCA) (28-12-1) W, 3-2 L, 2-3 L, 3-5 L, 1-3 L, 4-5 L, 2-3 (ot) W, 6-2 W, 7-0 W, 6-1 W, 2-1 W, 3-2 W, 3-2 W, 5-3 T, 1-1 (ot) W, 3-2 (ot) L, 2-3 L, 1-6 L, 0-3 W, 5-2 W, 5-3 W, 5-2 W, 5-3 W, 5-2 W, 5-3 W, 5-2 W, 5-3 L, 1-6 L, 0-3 W, 5-2 W, 5-3 W, 4-0 L, 1-2 L, 4-5
10/21 10/22 10/28 10/29 11/4 11/5 11/12 11/13 11/19 11/26 11/27 12/2 12/30 12/30 12/30 11/4 1/17 1/20 12/31 1/6 1/7 1/22 1/231 1/6 1/7 1/20 1/27 1/28 2/4 2/10 2/11 2/31 2/4 2/11 2/31 2/4	at Canisius Canisius Has St. Lawrence #18 St. Lawrence #18 St. Lawrence Alabama-Huntsville Alabama-Huntsville at Robert Morris at Riobert Morris at Niagara at AIC at Sacred Heart Union at Union SUNY Geneseo at Rensselaer at Air Force at Air Force at Air Force at Has Clarkson at #18 Clarkson at #8 Cornell SUNY Oswego SUNY Oswego SUNY Oswego Quinnipiac Quinnipiac + at USA Under-18 at Bowling Green at Mercyhurst at Alabama-Huntsville Air Force + USA Under-18	W, 5-3 L, 1-2 W, 3-2 L, 3-6 L, 2-3 L, 1-4 T, 5-5 (ot) L, 2-4 L, 2-3 W, 5-0 L, 5-8 L, 2-3 L, 0-2 W, 6-1 L, 7-10 L, 2-3 T, 2-2 (ot) L, 2-5 L, 1-3 L, 2-4 W, 5-3 L, 1-4 L, 1-4 L, 1-4 L, 3-4 L, 3-6 L, 3-7 L, 3-7 L, 3-8 L, 3-8 L, 3-8 L, 3-9 L, 3-	11/9 11/10 11/16 11/17 11/23 11/24 11/30 12/1 12/2 12/30 1/4 1/5 1/11 1/12 2/1 1/18 1/19 1/26 2/1 2/2 2/9 3/1 3/7 3/8	* Air Force * Air Force * Mir Force * Mercyhurst * Mercyhurst * Army * Army * at Bentley * at Bentley * at AIC * at AIC * at AIC * at Holy Cross * at Holy Cross * at Holy Cross * at Air Force * Air Force * Sacred Heart * at Connecticut * AIC * AIC * Canisius * at Canisius * at Canisius * at Mercyhurst * at Mercyhurst * at Mercyhurst * at Mercyhurst * Bentley * Bentley * Holy Cross ! Holy Cross	L, 2-6 L, 1-2 (ot) W, 4-3 L, 3-6 W, 3-2 (ot) T, 1-1 (ot) W, 3-2 T, 2-2 (ot) L, 1-4 W, 5-0 W, 4-3 L, 0-6 W, 5-2 W, 5-1 L, 2-5 W, 4-3 (ot) W, 4-2 W, 4-2 L, 0-3 T, 1-1 (ot) L, 1-3 W, 5-2 W, 5-1 L, 4-5 T, 3-3 (ot) T, 3-3 (ot) W, 4-2 W, 5-2 W, 5-4 (ot) W, 5-4 (ot) W, 5-4 (ot)	# Atlanti	c Hockey Semifinal (at +10 + York & vs. Colgate at St. Lawrence at Clarkson * at Air Force * at Air Force * Connecticut * Connecticut * Army * at Mercyhurst * at Holy Cross * at Holy Cross * at Holy Cross Niagara at Minnesota State at Minnesota State * Holy Cross * at Connecticut * at Connecticut * at AIC * at AIC * at AIC * Bentley * Bentley * Bentley * Bentley * Bentley	BCA) (28-12-1) W, 3-2 L, 2-3 L, 3-5 L, 1-3 L, 4-5 L, 2-3 (ot) W, 6-2 W, 7-0 W, 6-1 W, 2-1 W, 2-1 W, 3-2 W, 3-2 W, 5-3 T, 1-1 (ot) U, 3-2 (ot) L, 2-3 L, 1-6 L, 0-3 W, 5-2 W, 3-9 W, 4-0 U, 1-2 W, 5-3 W, 4-0 W, 4-1 L, 4-5 W, 5-2
10/21 10/22 10/28 10/29 11/4 11/5 11/12 11/13 11/19 11/27 12/2 12/3 12/30 12/30 12/30 11/27 11/27 11/27 11/27 11/27 11/27 11/28 11/27 11/2	at Canisius Canisius Has St. Lawrence Has St. Lawrence Alabama-Huntsville Alabama-Huntsville Alabama-Huntsville Alabama-Huntsville at Robert Morris at Niagara at AIC at Sacred Heart Union at Union SUNY Geneseo at Rensselaer at Air Force at Air Force at Air Force at Has Clarkson at #8 Cornell SUNY Oswego SUNY Oswego Quinnipiac Quinnipiac Quinnipiac Quinnipiac Autore Autore Has at Bowling Green at Mercyhurst at Alabama-Huntsville at Alabama-Huntsville Air Force + USA Under-18 + USA Under-18	W, 5-3 L, 1-2 W, 3-2 L, 3-6 L, 2-3 L, 1-4 T, 5-5 (ot) L, 2-4 L, 2-3 L, 5-8 L, 2-3 L, 0-2 W, 6-1 L, 7-10 L, 2-3 T, 2-2 (ot) L, 2-5 L, 1-3 L, 2-4 W, 5-3 L, 1-4 L, 1-4 L, 1-4 L, 3-4 L, 3-4 L, 3-4 L, 2-3 (ot) W, 2-1 L, 1-3	11/9 11/10 11/16 11/17 11/23 11/24 11/30 12/1 12/7 12/8 12/29 12/30 1/4 1/5 1/11 1/12 1/18 1/19 1/25 1/26 2/1 2/1 2/1 2/1 2/1 2/1 2/2 2/9 3/1 3/7 3/8 3/15	* Air Force * Air Force * Mir Force * Mercyhurst * Mercyhurst * Army * Army * At Bentley * at Bentley * at AIC * at AIC * at #12 Minnesota * ov. #14 Boston Colle * at Holy Cross * at Holy Cross * at Air Force * Sacred Heart * at Connecticut * at Connecticut * at Connecticut * at Consisus * at Canisius * at Canisius * at Canisius * at Mercyhurst * Bentley * Bentley * Bentley * Holy Cross * Holy Cross * Vs. Air Force	L, 2-6 L, 1-2 (ot) W, 4-3 L, 3-6 W, 3-2 (ot) T, 2-2 (ot) T, 1-1 (ot) W, 3-2 T, 2-2 (ot) L, 1-4 W, 5-0 W, 5-1 L, 2-5 W, 5-1 L, 2-5 W, 4-3 (ot) W, 4-2 W, 4-2 L, 0-3 T, 1-1 (ot) L, 1-3 W, 5-2 W, 5-1 L, 4-5 T, 3-3 (ot) T, 3-3 (ot) W, 4-2 W, 5-2 W, 5-4 (ot)	# Atlanti	c Hockey Semifinal (at -10 + York & vs. Colgate at St. Lawrence at Clarkson * at Air Force * at Air Force * Connecticut * Connecticut * Army * at Mercyhurst * at Mercyhurst * at Mercyhurst * at Holy Cross Niagara at Minnesota State at Minnesota State * Holy Cross * at Holy Cross * at Connecticut * Army * at Mercyhurst * at Air Force * at Air Force * at Air Force * at Air Force * at Connecticut * at Connecticut * at AIC * at AIC * Bentley * Bentley * at Sacred Heart	BCA) (28-12-1) W, 3-2 L, 2-3 L, 3-5 L, 1-3 L, 4-5 L, 2-3 (ot) W, 6-2 W, 7-0 W, 6-1 W, 2-1 W, 2-1 W, 3-2 W, 3-2 W, 3-2 W, 3-2 W, 3-2 W, 5-3 T, 1-1 (ot) W, 3-2 (ot) L, 2-3 L, 1-6 L, 0-3 W, 5-2 W, 2-0 W, 2-0 W, 4-0 L, 1-2 W, 5-3 W, 4-0 U, 1-1 L, 4-5 U, 5-2 L, 4-5
10/21 10/22 10/28 10/28 10/29 11/4 11/5 11/12 11/13 11/19 11/26 11/27 12/2 12/3 12/3 12/3 12/3 12/3 1/6 1/7 1/14 1/17 1/20 1/21 1/25 2/4 2/5 2/10 2/11 2/12 2/12 2/11 2/13 2/24 2/15 2/25 **All gan	at Canisius Canisius Hander-18 Lawrence Has St. Lawrence Has St. Lawrence Alabama-Huntsville Alabama-Huntsville at Robert Morris at Robert Morris at Niagara at AIC at Sacred Heart Union at Union SUNY Geneseo at Rensselaer at Air Force at Air Force at Air Force at Has Clarkson at #8 Cornell SUNY Oswego Quinnipiac Quinnipiac Aut USA Under-18 at USA Under-18 at Bowling Green at Mercyhurst at Alabama-Huntsville Air Force USA Under-18 at Alabama-Huntsville Air Force USA Under-18 at Junder-18 at Junder-18 at Junder-18 at Bowling Green	W, 5-3 L, 1-2 W, 3-2 L, 3-6 L, 2-3 L, 1-4 T, 5-5 (ot) L, 2-4 L, 2-3 W, 5-0 L, 5-8 L, 2-3 L, 0-2 W, 6-1 L, 7-10 L, 2-3 T, 2-2 (ot) L, 2-5 L, 1-3 L, 2-4 W, 5-3 L, 1-4 L, 1-4 L, 1-4 L, 1-4 L, 1-4 L, 1-3 L, 3-4 L, 1-3 L, 1-3 L, 1-3 L, 1-3 L, 1-3 L, 1-3 L, 1-4 L, 1-1 L, 1-3 L, 1-3 L, 1-3 L, 1-4 L, 1-1 L, 1-3 L, 1-3 L, 1-3 Are in-	11/9 11/10 11/16 11/17 11/23 11/24 11/30 12/1 12/7 12/8 12/29 12/30 1/4 1/5 1/11 1/12 1/18 1/19 1/26 2/1 2/2 2/9 2/10 2/16 2/22 2/23 2/29 3/1 3/7 3/8 3/15 + Exhib	* Air Force * Air Force * Air Force * Mercyhurst * Mercyhurst * Mercyhurst * Mercyhurst * Army * Army * at Bentley * at Bentley * at AIC * at AIC * at AIC * at Holy Cross * at Holy Cross * at Holy Cross * at Air Force * Sacred Heart * Sacred Heart * Sacred Heart * AIC * AIC * AIC * AIC * Canisius * at Cannecticut * at Cannecticut * AIC * AIC * Bentley * Bentley * Bentley * Bentley * Holy Cross * W. Air Force * Survey Air Force * Sacred Heart * AIC * Canisius * at Mercyhurst * Bentley * Holy Cross * Holy Cross * W. S. Air Force * Survey Air F	L, 2-6 L, 1-2 (ot) W, 4-3 L, 3-6 W, 3-2 (ot) T, 1-1 (ot) W, 3-2 T, 2-2 (ot) L, 1-4 W, 5-0 W, 4-3 L, 0-6 W, 5-2 W, 5-1 L, 2-5 W, 4-3 (ot) W, 4-2 W, 4-2 L, 0-3 T, 1-1 (ot) L, 1-3 W, 5-2 W, 5-1 L, 4-5 T, 3-3 (ot) T, 3-3 (ot) W, 4-2 W, 5-2 W, 5-4 (ot) W, 5-4 (ot) W, 5-4 (ot)	# Atlanti	c Hockey Semifinal (at -10 + York & vs. Colgate at St. Lawrence at Clarkson * at Air Force * A Air Force * Connecticut * Connecticut * A Army * at Mercyhurst * at Mercyhurst * at Mercyhurst * at Mercyhurst * at Holy Cross Niagara at Minnesota State at Minnesota State * Holy Cross * at Connecticut * at Connecticut * at AIC * at AIC * at AIC * Bentley * Bentley * at Sacred Heart * at Sacred Heart * at Sacred Heart * at Sacred Heart * at AIC * Bentley * Bentley * at Sacred Heart * at AIC * Bentley * Bentley * Bentley * Bentley * A Sacred Heart * at Sacred Heart * at AIC * A Sacred Heart * A Sacred Heart * at AIC * A Sacred Heart * A Sac	BCA) (28-12-1) W, 3-2 L, 2-3 L, 3-5 L, 1-3 L, 4-5 L, 2-3 (ot) W, 6-2 W, 7-0 W, 6-1 W, 2-1 W, 2-1 W, 3-2 W, 5-3 T, 1-1 (ot) W, 3-2 (ot) L, 2-3 L, 1-6 L, 0-3 W, 5-2 W, 5-3 W, 5-2 W, 5-3 L, 1-6 L, 0-3 W, 5-2 L, 4-5 W, 5-2 L, 4-5 W, 3-0
10/21 10/28 10/28 10/29 11/4 11/5 11/12 11/13 11/19 11/26 11/27 12/2 12/3 12/9 12/10 12/30 11/4 1/17 1/20 11/4 1/17 1/20 1/21 1/27 1/28 2/4 2/5 2/10 2/11 2/13 2/24 2/25 2/10 2/11 2/25 2/10 2/11 2/25 2/10 2/11 2/25 2/10 2/11 2/25 2/10 2/11 2/25	at Canisius Canisius Has St. Lawrence Has St. Lawrence Has St. Lawrence Alabama-Huntsville Alabama-Huntsville at Robert Morris at Niagara at AIC at Sacred Heart Union at Union SUNY Geneseo at Rensselaer at Air Force at Air Force at Has Clarkson at Has Cornell SUNY Oswego SUNY Oswego Quinnipiac Quinnipiac At USA Under-18 at Bowling Green at Mercyhurst at Alabama-Huntsville at Alabama-Huntsville at Alabama-Huntsville Air Force + USA Under-18 her Sprome 2005-06 season on stats and records to react	W, 5-3 L, 1-2 W, 3-2 L, 3-6 L, 2-3 L, 1-4 T, 5-5 (ot) L, 2-4 L, 2-3 W, 5-0 L, 5-8 L, 2-3 L, 0-2 W, 6-1 L, 7-10 L, 2-3 T, 2-2 (ot) L, 2-5 L, 1-3 L, 2-4 W, 5-3 L, 1-4 L, 1-4 L, 1-4 L, 1-4 L, 1-4 L, 1-3 L, 3-4 L, 1-3 L, 1-3 L, 1-3 L, 1-3 L, 1-3 L, 1-3 L, 1-4 L, 1-1 L, 1-3 L, 1-3 L, 1-3 L, 1-4 L, 1-1 L, 1-3 L, 1-3 L, 1-3 Are in-	11/9 11/10 11/16 11/17 11/23 11/24 11/30 12/1 12/29 12/30 1/4 1/5 1/11 1/12 1/18 1/19 1/26 2/1 2/2 2/10 2/16 2/22 2/29 3/1 3/7 3/8 3/15 + Exhib & at Bla	* Air Force * Air Force * Mir Force * Mercyhurst * Mercyhurst * Mercyhurst * Army * Army * at Bentley * at Bentley * at AIC * at AIC % at #12 Minnesota % vs. #14 Boston Colle * at Holy Cross * at Holy Cross * at Holy Cross * at Air Force * Sacred Heart * at Connecticut * AIC * AIC * AIC * Canisius * at Canisius * at Canisius * at Mercyhurst * at Mercyhurst * at Mercyhurst * Bentley * Bentley * Bentley * Holy Cross * ys. Air Force * ition * te Cross Arena	L, 2-6 L, 1-2 (ot) W, 4-3 L, 3-6 W, 3-2 (ot) T, 1-1 (ot) W, 3-2 T, 2-2 (ot) L, 1-4 W, 5-0 W, 4-3 L, 0-6 W, 5-2 W, 5-1 L, 2-5 W, 4-3 (ot) W, 4-2 W, 4-2 L, 0-3 T, 1-1 (ot) L, 1-3 W, 5-2 W, 5-1 L, 4-5 T, 3-3 (ot) T, 3-3 (ot) W, 4-2 W, 5-2 W, 5-4 (ot) W, 5-4 (ot) W, 5-4 (ot)	# Atlanti	c Hockey Semifinal (at -10 + York & vs. Colgate at St. Lawrence at Clarkson * at Air Force * Connecticut * Connecticut * Army * at Mercyhurst * at Mercyhurst * at Mercyhurst * at Holy Cross * at Holy Cross Niagara at Minnesota State at Minnesota State at Minnesota State at Minnesota Connecticut * at AIC * at AIC * at AIC * Bentley * at Sacred Heart * at Sacred Heart * at Sacred Heart * at AIC * Bentley * at Sacred Heart * at Sacred Heart * at Army *	BCA) (28-12-1) W, 3-2 L, 2-3 L, 3-5 L, 1-3 L, 4-5 L, 2-3 (ot) W, 6-2 W, 7-0 W, 6-1 W, 2-1 W, 2-1 W, 3-2 W, 3-2 W, 5-3 T, 1-1 (ot) U, 3-2 (ot) L, 2-3 L, 1-6 L, 0-3 W, 5-2 W, 5-3 W, 4-0 L, 1-2 W, 5-3 W, 4-0 L, 1-2 W, 5-3 W, 4-0 U, 1-2 W, 5-3 W, 4-0 W, 4-1 L, 4-5 W, 5-2 L, 4-5 W, 3-0 W, 5-2 W, 5-2 L, 4-5 W, 3-0 W, 5-2
10/21 10/22 10/28 10/28 11/4 11/5 11/12 11/13 11/19 11/27 12/2 12/3 12/9 12/10 12/30 11/4 11/7 1/12 1/17 1/20 1/21 1/27 1/28 2/4 2/5 2/10 2/11 2/13 2/14 2/25 * All gan is I manda	at Canisius Canisius Handers Berom 2005-06 season a tratas and records to reacted to reacted to reach at the summer of the summe	W, 5-3 L, 1-2 W, 3-2 L, 3-6 L, 2-3 L, 1-4 T, 5-5 (ot) L, 2-4 L, 2-3 W, 5-0 L, 5-8 L, 2-3 L, 0-2 W, 6-1 L, 7-10 L, 2-3 T, 2-2 (ot) L, 2-5 L, 1-3 L, 2-4 W, 5-3 L, 1-4 L, 1-4 L, 1-4 L, 1-4 L, 1-4 L, 1-3 L, 3-4 L, 1-3 L, 1-3 L, 1-3 L, 1-3 L, 1-3 L, 1-3 L, 1-4 L, 1-1 L, 1-3 L, 1-3 L, 1-3 L, 1-4 L, 1-1 L, 1-3 L, 1-3 L, 1-3 Are in-	11/9 11/10 11/16 11/17 11/23 11/24 11/30 12/1 12/7 12/8 12/29 12/30 1/4 1/5 1/11 1/12 1/18 1/19 1/25 1/26 2/1 2/2 2/9 3/1 3/7 3/8 3/15 + Exhib & at Bh. & Dodg	* Air Force * Air Force * Mir Force * Mercyhurst * Mercyhurst * Mercyhurst * Army * Army * at Bentley * at Bentley * at AIC * at AIC * at AIC * at Holy Cross * at Holy Cross * at Holy Cross * at Air Force * at Air Force * at Air Force * at Air Force * Sacred Heart * Sacred Heart * at Connecticut * at Connecticut * AIC * AIC * Canisius * at Canisius * at Canisius * at Mercyhurst * at Mercyhurst * at Mercyhurst * at Mercyhurst * Bentley * Bentley * Bentley * Bentley * Holy Cross # vs. Air Force * ition * ue Cross Arena * tholiday Classic	L, 2-6 L, 1-2 (ot) W, 4-3 L, 3-6 W, 3-2 (ot) T, 2-2 (ot) T, 1-1 (ot) W, 3-2 T, 2-2 (ot) L, 1-4 W, 5-0 W, 4-3 ge L, 0-6 W, 5-2 W, 5-1 L, 2-5 W, 4-3 (ot) W, 4-2 L, 0-3 T, 1-1 (ot) L, 1-3 W, 5-2 W, 4-1 L, 4-5 T, 3-3 (ot) T, 3-3 (ot) T, 3-3 (ot) T, 3-3 (ot) W, 4-2 W, 5-2 W, 5-2 W, 5-2 W, 5-4 (ot) L, 0-5	# Atlanti	c Hockey Semifinal (at -10 + York & vs. Colgate at St. Lawrence at Clarkson * at Air Force * Connecticut * Connecticut * Army * at Mercyhurst * at Mercyhurst * at Mercyhurst * at Mercyhurst * at Holy Cross * at Holy Cross * at Holy Cross * at Minnesota State at Minnesota State at Minnesota State * Holy Cross * at Connecticut * at AIC * at AIC * Bentley * Bentley * at Sacred Heart * at Sacred Heart * at AIC * Bentley * Bentley * at Sacred Heart * at Army * Air Force	BCA) (28-12-1) W, 3-2 L, 2-3 L, 3-5 L, 1-3 L, 4-5 L, 2-3 (ot) W, 6-2 W, 7-0 W, 6-1 W, 2-1 W, 2-1 W, 3-2 W, 3-2 W, 3-2 W, 5-3 T, 1-1 (ot) W, 3-2 (ot) L, 2-3 L, 1-6 L, 0-3 W, 5-2 W, 2-0 W, 4-0 L, 1-2 W, 5-3 W, 5-2 W, 3-2
10/21 10/22 10/29 11/4 11/5 11/12 11/13 11/19 11/26 11/27 12/2 12/3 12/9 12/10 12/30 12/31 1/6 1/7 1/14 1/17 1/20 1/21 1/28 2/4 2/5 2/10 2/11 2/13 2/24 2/5 * All gan cluded in I manda H Exhibit	at Canisius Canisius Hander-18 Lawrence Has St. Lawrence Has St. Lawrence Alabama-Huntsville Alabama-Huntsville at Robert Morris at Niagara at AIC at Sacred Heart Union at Union SUNY Geneseo at Rensselaer at Air Force at Air Force at Air Force at Has Clarkson at #8 Cornell SUNY Oswego Quinnipiac Quinnipiac Quinnipiac Aut USA Under-18 at USA Under-18 at Bowling Green at Mercyhurst at Alabama-Huntsville Air Force USA Under-18 at Bowling Green at Mercyhurst at Alabama-Huntsville Air Force USA Under-18 at Source USA Under-18 at Bowling Green at Mercyhurst at Alabama-Huntsville Air Force USA Under-18 at Source USA Under-18	W, 5-3 L, 1-2 W, 3-2 L, 3-6 L, 2-3 L, 1-4 T, 5-5 (ot) L, 2-4 L, 2-3 W, 5-0 L, 5-8 L, 2-3 L, 0-2 W, 6-1 L, 7-10 L, 2-3 T, 2-2 (ot) L, 2-5 L, 1-3 L, 2-4 W, 5-3 L, 1-4 L, 1-4 L, 1-4 L, 1-4 L, 1-4 L, 1-3 L, 3-4 L, 1-3 L, 1-3 L, 1-3 L, 1-3 L, 1-3 L, 1-3 L, 1-4 L, 1-1 L, 1-3 L, 1-3 L, 1-3 L, 1-4 L, 1-1 L, 1-3 L, 1-3 L, 1-3 Are in-	11/9 11/10 11/16 11/17 11/23 11/24 11/30 12/1 12/7 12/8 12/29 12/30 1/4 1/5 1/11 1/12 1/18 1/19 1/25 1/26 2/10 2/10 2/10 2/12 2/2 2/9 3/1 3/7 3/8 3/15 + Exhib & at Ble % Dodge * Atlant*	* Air Force * Air Force * Mir Force * Mercyhurst * Mercyhurst * Mercyhurst * Army * Army * at Bentley * at Bentley * at AIC * at AIC * at AIC * at #12 Minnesota * vs. #14 Boston Colle * at Holy Cross * at Holy Cross * at Holy Cross * at Air Force * Sacred Heart * Sacred Heart * Sacred Heart * at Connecticut * at Connecticut * AIC * Canisius * at Canisius * at Canisius * at Mercyhurst * at Mercyhurst * at Mercyhurst * Bentley * Holy Cross ! Holy Cross ! Holy Cross ! Holy Cross # vs. Air Force ittion * te Cross Arena * te Holiday Classic * te Holckey Association Co	L, 2-6 L, 1-2 (ot) W, 4-3 L, 3-6 W, 3-2 (ot) T, 2-2 (ot) T, 1-1 (ot) W, 3-2 T, 2-2 (ot) L, 1-4 W, 5-0 W, 4-3 ge L, 0-6 W, 5-2 W, 5-1 L, 2-5 W, 4-3 (ot) W, 4-2 L, 0-3 T, 1-1 (ot) L, 1-3 W, 5-2 W, 4-1 L, 4-5 T, 3-3 (ot) T, 3-3 (ot) T, 3-3 (ot) T, 3-3 (ot) W, 4-2 W, 5-2 W, 5-2 W, 5-2 W, 5-4 (ot) L, 0-5	# Atlanti	c Hockey Semifinal (at -10 + York & vs. Colgate at St. Lawrence at Clarkson * at Air Force * Connecticut * Connecticut * Army * at Mercyhurst * at Mercyhurst * at Mercyhurst * at Holy Cross * at Holy Cross Niagara at Minnesota State at Minnesota State at Minnesota State at Minnesota Connecticut * at AIC * at AIC * at AIC * Bentley * at Sacred Heart * at Sacred Heart * at Sacred Heart * at AIC * Bentley * at Sacred Heart * at Sacred Heart * at Army *	BCA) (28-12-1) W, 3-2 L, 2-3 L, 3-5 L, 1-3 L, 4-5 L, 2-3 (ot) W, 6-2 W, 7-0 W, 6-1 W, 2-1 W, 2-1 W, 3-2 W, 3-2 W, 5-3 T, 1-1 (ot) U, 3-2 (ot) L, 2-3 L, 1-6 L, 0-3 W, 5-2 W, 5-3 W, 4-0 L, 1-2 W, 5-3 W, 4-0 L, 1-2 W, 5-3 W, 4-0 U, 1-2 W, 5-3 W, 4-0 W, 4-1 L, 4-5 W, 5-2 L, 4-5 W, 3-0 W, 5-2 U, 3-0 W, 5-2 U, 3-0 W, 5-2 U, 3-0 W, 5-2 U, 4-5 W, 3-0 W, 5-2
10/21 10/22 10/28 10/28 11/4 11/5 11/12 11/13 11/19 11/26 11/27 12/2 12/3 12/9 12/10 12/30 12/31 1/6 1/7 1/20 1/21 1/27 1/28 2/4 2/25 2/10 2/11 2/13 2/13 2/14 2/13 2/14 2/24 2/25 * All gan cluded in I manda + Exhibi: % Quinn	at Canisius Canisius Hander St. Lawrence #18 St. Lawrence #18 St. Lawrence Alabama-Huntsville Alabama-Huntsville Alabama-Huntsville at Robert Morris at Niagara at AIC at Sacred Heart Union at Union SUNY Geneseo at Rensselaer at Air Force at #18 Clarkson at #8 Cornell SUNY Oswego SUNY Oswego Ouinnipiac Quinnipiac Quinnipiac At UNder-18 At Bowling Green at Mercyhurst at Alabama-Huntsville Air Force + USA Under-18 + Suny Oswego Audionipiac Air Force + USA Under-18 - At USA Under-18 - At USA Under-18 - At USA Under-18 - At USA Under-18 - Air Force - USA Under-18 - ISA Under	W, 5-3 L, 1-2 W, 3-2 L, 3-6 L, 2-3 L, 1-4 T, 5-5 (ot) L, 2-4 L, 2-3 W, 5-0 L, 5-8 L, 2-3 L, 0-2 W, 6-1 L, 7-10 L, 2-3 T, 2-2 (ot) L, 2-5 L, 1-3 L, 2-4 W, 5-3 L, 1-4 L, 1-4 L, 3-4 L, 1-3 de in- ch Division	11/9 11/10 11/16 11/17 11/23 11/24 11/30 12/1 12/29 12/30 1/4 1/5 1/11 1/12 1/18 1/19 1/25 2/1 2/2 2/10 2/16 2/22 2/23 2/29 3/1 3/8 3/15 + Exhib & at Bh & Dodg * Atlant ! Atlant	* Air Force * Air Force * Mir Force * Mercyhurst * Mercyhurst * Mercyhurst * Army * Army * at Bentley * at Bentley * at AIC * at AIC * at AIC * at Holy Cross * at Holy Cross * at Holy Cross * at Air Force * at Air Force * at Air Force * at Air Force * Sacred Heart * Sacred Heart * at Connecticut * at Connecticut * AIC * AIC * Canisius * at Canisius * at Canisius * at Mercyhurst * at Mercyhurst * at Mercyhurst * at Mercyhurst * Bentley * Bentley * Bentley * Bentley * Holy Cross # vs. Air Force * ition * ue Cross Arena * tholiday Classic	L, 2-6 L, 1-2 (ot) W, 4-3 L, 3-6 W, 3-2 (ot) T, 2-2 (ot) T, 1-1 (ot) W, 3-2 T, 2-2 (ot) L, 1-4 W, 5-0 W, 5-1 L, 2-5 W, 5-1 L, 2-5 W, 4-2 W, 4-2 W, 4-2 W, 4-1 L, 4-5 T, 3-3 (ot) T, 3-3 (ot) W, 4-2 W, 5-2 W, 5-4 U, 0-3 T, 1-1 (ot) L, 1-3 W, 5-2 W, 5-4 U, 0-3 T, 1-1 (ot) L, 1-3 U, 0-5 T, 3-3 (ot) W, 4-2 W, 5-2 W, 5-4 (ot) W, 5-4 (ot) L, 0-5	# Atlanti	c Hockey Semifinal (at +10 + York & vs. Colgate at St. Lawrence at Clarkson * at Air Force * at Air Force * Connecticut * Connecticut * Army * at Mercyhurst * at Mercyhurst * at Mercyhurst * at Holy Cross * at Holy Cross * at Holy Cross * at Minnesota State at Minnesota State at Minnesota State * Holy Cross * at Connecticut * at AIC	BCA) (28-12-1) W, 3-2 L, 2-3 L, 3-5 L, 1-3 L, 4-5 L, 2-3 (ot) W, 6-2 W, 7-0 W, 6-1 W, 2-1 W, 2-1 W, 3-2 W, 3-2 W, 5-3 T, 1-1 (ot) W, 3-2 (ot) L, 2-3 L, 1-6 L, 0-3 W, 5-2 W, 2-0 W, 4-0 W, 4-1 L, 4-5 W, 5-2 L, 4-5 W, 5-2 W, 3-2 (ot) W, 3-0 W, 3-0 W, 3-1 W, 3-2 W, 3-2 W, 3-2 W, 3-2 W, 3-2 W, 3-3 W, 4-0 W, 4-1 L, 4-5 W, 5-2 L, 4-5 W, 5-2 W, 3-2 (ot) W, 3-0 W,
10/21 10/22 10/28 10/29 11/4 11/5 11/12 11/13 11/19 11/27 12/2 12/3 12/3 12/9 12/10 12/30 11/11 1/6 1/7 1/14 1/17 1/20 1/21 1/28 2/4 2/5 2/10 2/11 2/13 2/13 2/14 2/15 * All gan cluded in I manda + Exhibit % Quinn > 2006-	at Canisius Canisius Has St. Lawrence Has St. Lawrence Has St. Lawrence Alabama-Huntsville Alabama-Huntsville at Robert Morris at Nobert Morris at Niagara at AIC at Sacred Heart Union at Union SUNY Geneseo at Rensselaer at Air Force at Air Force at Air Force at Has Clarkson at #8 Cornell SUNY Oswego SUNY Oswego Quinnipiac Quinnipiac Quinnipiac Quinnipiac at Mercyhurst at Alabama-Huntsville at Force + USA Under-18 + USA Under-18 + USA Under-18 - USA Under-18	W, 5-3 L, 1-2 W, 3-2 L, 3-6 L, 2-3 L, 1-4 T, 5-5 (ot) L, 2-4 L, 2-3 W, 5-0 L, 5-8 L, 2-3 L, 0-2 W, 6-1 L, 7-10 L, 2-3 T, 2-2 (ot) L, 2-5 L, 1-3 L, 2-4 W, 5-3 L, 1-4 L, 1-4 W, 5-3 L, 1-4 L, 1-4 L, 1-4 L, 3-4 L, 1-3 are in- ch Division	11/9 11/10 11/16 11/17 11/23 11/24 11/30 12/1 12/8 12/29 12/30 1/4 1/5 1/11 1/12 1/18 1/19 1/25 1/26 2/10 2/10 2/10 2/10 2/10 2/22 2/29 3/1 3/7 3/8 3/15 + Exhib & at Ble % Todge * Atlant ! Atlant # Atlant	* Air Force * Air Force * Mir Force * Mercyhurst * Mercyhurst * Mercyhurst * Army * Army * at Bentley * at Bentley * at AIC * at AIC * at AIC * at AIC * os. #14 Boston Colle * at Holy Cross * at Holy Cross * at Holy Cross * at Air Force * Sacred Heart * Sacred Heart * Sacred Heart * at Connecticut * at Connecticut * AIC * Canisius * at Canisius * at Canisius * at Mercyhurst * at Mercyhurst * at Mercyhurst * Bentley ! Holy Cross ! Holy Classic ic Hockey Association Co ic Hockey Quarterfinals tic Hockey Semifinal (at B	L, 2-6 L, 1-2 (ot) W, 4-3 L, 3-6 W, 3-2 (ot) T, 2-2 (ot) T, 1-1 (ot) W, 3-2 T, 2-2 (ot) L, 1-4 W, 5-0 W, 4-3 ge L, 0-6 W, 5-2 W, 5-1 L, 2-5 W, 4-3 (ot) W, 4-2 L, 0-3 T, 1-1 (ot) L, 1-3 W, 5-2 W, 4-1 L, 4-5 T, 3-3 (ot) T, 3-3 (ot) W, 4-2 W, 5-2 W, 5-1 L, 0-5 T, 3-3 (ot) T, 3-5 T, 3-6 T, 3-7 T, 1-1 (ot) T, 1-1 T, 1	# Atlanti	c Hockey Semifinal (at -10 + York & vs. Colgate at St. Lawrence at Clarkson * at Air Force * Connecticut * Connecticut * Connecticut * Army * Army * at Mercyhurst * at Mercyhurst * at Mercyhurst * at Holy Cross Niagara at Minnesota State at Minnesota State * Holy Cross * At Moreyhurst * At Minnesota State * Holy Cross * At Connecticut * at AIC * at AIC * Bentley * Bentley * Bentley * Bentley * At Sacred Heart * at Sacred Heart * at Sared Heart * at Army * At Army * Air Force * Canisius * Canisius * Connecticut	BCA) (28-12-1) W, 3-2 L, 2-3 L, 3-5 L, 1-3 L, 4-5 L, 2-3 (ot) W, 6-2 W, 7-0 W, 6-1 W, 2-1 W, 2-1 W, 3-2 W, 3-2 W, 5-3 T, 1-1 (ot) W, 3-2 (ot) L, 2-3 L, 1-6 L, 0-3 W, 5-0 W, 4-0 L, 1-2 W, 5-3 W, 4-0 V, 4-1 L, 4-5 V, 5-3 W, 4-0 W, 4-1 L, 4-5 W, 3-2 W, 3-2 W, 3-2 W, 3-2 W, 3-2 W, 3-0 W, 4-0 W, 4-1 L, 4-5 W, 5-2 W, 3-2 W, 3-0 W, 5-2 W, 3-2 (ot) W, 3-0 W, 5-2 W, 3-2 (ot) W, 3-0 W, 5-4 W, 4-3 (ot)
10/21 10/22 10/28 10/29 11/4 11/5 11/12 11/13 11/19 11/26 11/27 12/2 12/2 12/30 12/30 12/30 1/4 1/7 1/20 1/11 1/27 1/28 2/4 2/5 2/10 2/11 2/13 2/13 2/13 2/14 2/15 2/14 2/25 2/10 2/11 2/13 2/14 2/25 2/10 2/11 2/13 2/14 2/25 2/10 2/11 2/13 2/13 2/14 2/25 2/10 2/11 2/13 2/14 2/25 2/10 2/11 2/13 2/14 2/25 2/10 2/11 2/13 2/14 2/25 2/10 2/11 2/13 2/14 2/25 2/10 2/11 2/13 2/13 2/14 2/25 2/10 2/11 2/13 2/14 2/25 2/10 2/11 2/13 2/13 2/14 2/25 2/10 2/11 2/13 2/13 2/14 2/25 2/10 2/11 2/13 2/14 2/25 2/2	at Canisius Canisius Hander St. Lawrence #18 St. Lawrence #18 St. Lawrence Alabama-Huntsville Alabama-Huntsville Alabama-Huntsville at Robert Morris at Niagara at AIC at Sacred Heart Union at Union SUNY Geneseo at Rensselaer at Air Force at #18 Clarkson at #8 Cornell SUNY Oswego SUNY Oswego Ouinnipiac Quinnipiac Quinnipiac At UNder-18 At Bowling Green at Mercyhurst at Alabama-Huntsville Air Force + USA Under-18 + Suny Oswego Audionipiac Air Force + USA Under-18 - At USA Under-18 - At USA Under-18 - At USA Under-18 - At USA Under-18 - Air Force - USA Under-18 - ISA Under	W, 5-3 L, 1-2 W, 3-2 L, 3-6 L, 2-3 L, 1-4 T, 5-5 (ot) L, 2-4 L, 2-3 W, 5-0 L, 5-8 L, 2-3 L, 0-2 W, 6-1 L, 7-10 L, 2-3 T, 2-2 (ot) L, 2-5 L, 1-3 L, 2-4 W, 5-3 L, 1-4 L, 1-4 L, 3-4 L, 1-3 de in- ch Division	11/9 11/10 11/16 11/17 11/23 11/24 11/30 12/1 12/29 12/30 1/4 1/5 1/11 1/12 1/18 1/19 1/25 2/1 2/2 2/10 2/16 2/22 2/23 2/29 3/1 3/8 3/15 + Exhib & at Bh & Dodg * Atlant ! Atlant	* Air Force * Air Force * Mir Force * Mercyhurst * Mercyhurst * Mercyhurst * Army * Army * at Bentley * at Bentley * at AIC * at AIC * at AIC * at AIC * os. #14 Boston Colle * at Holy Cross * at Holy Cross * at Holy Cross * at Air Force * Sacred Heart * Sacred Heart * Sacred Heart * at Connecticut * at Connecticut * AIC * Canisius * at Canisius * at Canisius * at Mercyhurst * at Mercyhurst * at Mercyhurst * Bentley ! Holy Cross ! Holy Classic ic Hockey Association Co ic Hockey Quarterfinals tic Hockey Semifinal (at B	L, 2-6 L, 1-2 (ot) W, 4-3 L, 3-6 W, 3-2 (ot) T, 2-2 (ot) T, 1-1 (ot) W, 3-2 T, 2-2 (ot) L, 1-4 W, 5-0 W, 5-1 L, 2-5 W, 5-1 L, 2-5 W, 4-2 W, 4-2 W, 4-2 W, 4-1 L, 4-5 T, 3-3 (ot) T, 3-3 (ot) W, 4-2 W, 5-2 W, 5-4 U, 0-3 T, 1-1 (ot) L, 1-3 W, 5-2 W, 5-4 U, 0-3 T, 1-1 (ot) L, 1-3 U, 0-5 T, 3-3 (ot) W, 4-2 W, 5-2 W, 5-4 (ot) W, 5-4 (ot) L, 0-5	# Atlanti	c Hockey Semifinal (at +10 + York & vs. Colgate at St. Lawrence at Clarkson * at Air Force * at Air Force * Connecticut * Connecticut * Army * at Mercyhurst * at Mercyhurst * at Mercyhurst * at Holy Cross * at Holy Cross * at Holy Cross * at Minnesota State at Minnesota State at Minnesota State * Holy Cross * at Connecticut * at AIC	BCA) (28-12-1) W, 3-2 L, 2-3 L, 3-5 L, 1-3 L, 4-5 L, 2-3 (ot) W, 6-2 W, 7-0 W, 6-1 W, 2-1 W, 2-1 W, 3-2 W, 3-2 W, 5-3 T, 1-1 (ot) W, 3-2 (ot) L, 2-3 L, 1-6 L, 0-3 W, 5-2 W, 2-0 W, 4-0 W, 4-1 L, 4-5 W, 5-2 L, 4-5 W, 5-2 W, 3-2 (ot) W, 3-0 W, 3-0 W, 3-1 W, 3-2 W, 3-2 W, 3-2 W, 3-2 W, 3-2 W, 3-3 W, 4-0 W, 4-1 L, 4-5 W, 5-2 L, 4-5 W, 5-2 W, 3-2 (ot) W, 3-0

2010 10/2)-11 + Wilfrid Laurier	(19-11 W,
10/2	^ vs. #4 St. Cloud State	L,
10/8	^ at Nebraska-Omaha	L, L,
10/16	& vs. UMass Lowell	T, 4-4
10/22	* at Rensselaer	L,
10/23	* at #18 Union	L,
10/29	* #20 Robert Morris	W, 3-2
10/30	* at #14 Cornell	W, 3-2 (
11/7	* at Air Force	W, L,
11/12	* Connecticut	W,
11/13	* Connecticut	W,
11/19	* at Niagara	L,
11/26	* Sacred Heart	W,
11/27	* Sacred Heart	T, 3-3
12/3	* at AIC	W,
12/4	* at AIC	L,
12/10	* at Mercyhurst	W,
12/11	* at Mercyhurst	W,
12/17	* Canisius	W,
12/30	\$* vs. Robert Morris	W.
1/1	#17 Merrimack	L,
1/7	* at Army	T, 1-1
1/8	* at Army	W, W,
1/14	* Bentley	W,
1/15	* Bentley	T, 3-3 (
1/21	* at Holy Cross	W,
1/22	* at Holy Cross	T, 3-3
1/29	* Mercyhurst * Air Force	T, 3-3 (
2/4 2/5	* Air Force	W, 1-0 (T, 5-5 (
2/3 2/11	* Canisius	1, 5-5 (W,
2/11	* at Canisius	W,
2/13	* at Robert Morris	
2/19	* Niagara	L, L,
2/26	* at Niagara	T, 3-3
3/11	! AIC	W,
3/12	! AIC	W,
3/18	# vs. Connecticut	W,
3/19	% vs. Air Force	L,
+ Exhib		_,
	al of Omaha Classic	
	ıe Čross Arena	
* Atlant	ic Hockey Association Con	tests
	l Energy Center (Pittsburg	h, Pa.)
! Atlanti	ic Hockey Quarterfinals	
# Atlant	tic Hockey Semifinal (at BC	CA)
% Atlan	tic Hockey Championship	(at BCA)

```
! Atlantic Hockey Quarterfinals
# Atlantic Hockey Semifinal (at BCA)
                                                             1962-63 – George Kanda (C)
% Atlantic Hockey Championship (at BCA)
@ NCAA Regional Semifinal (at Albany, NY)
                                                             1963-64 - Norm MacEachern (C), Tim Butler (A), Dave Gallahue (A)
                                                             1964-65 – Wayne Jackson (C), Bill Helmer (A), Kent Phibbs (A)
                                                             1965-66 - Dave Galahue (C)
                                                             1966-67 – Frank Boornazian (C)
                                                             1967-68 - Jim McLean (C), Richard Keefer (A), Jim Korszeniweski (A
                                                             1968-69 - Bill Henry (C)
                                                             1969-70 - Bob Burkhard (C)
                                                             1970-71 - Bob Burkard (C), Bill Lukaznonas (C), Jim Baker (A), Mike
                                                             Skivington (A)
                                                             1971-72 - Bill Lukaznonas (C), Craig Winchester (C)
                                                             1972-73 – Bill Lukaznonas (C)
                                                             1973-74 – John Lloyd (C), Marty Reeners (C)
                                                             1974-75 – Mike Meyer (C), Terry Lantry (C)
                                                             1975-76 - Al Vyverberg (C), Terry Lantry (C), Jay Hill (A), Deane Sigle
                                                             1976-77 – Jeff Kinsley (C), Tim Connolly (A), Green Williams (A)
                                                             1977-78 – Tim Connolly (C), Bob Miller (A), Dave Vadas (A)
                                                             1978-79 - Tim Connolly (C), Glenn Howarth (A), Pete Shima (A)
                                                             1979-80 – Glenn Howarth (C), Pete Shima (C)
                                                             1980-81 – Mike Belden (C), Ed McDonald (C)
                                                             1981-82 – T.J. Perras (C), Jim Larouche (C)
                                                             1982-83 - T.J. Perras (C). Chris Johnstone (C)
                                                             1983-84 - T.J. Perras (C), Chris Johnstone (C)
                                                             1984-85 - Chris Johnstone (C), Blaise MacDonald (C), Gump Whites
                                                             1985-86 - John Hawkins (C), Ritchie Herbert (C), John Hinrichsen (A
                                                             Larry Shompe (A)
                                                             1986-87 - Ritchie Herbert (C), Maurice Montambault (C), Jeff Mercie
                                                             Tom Herstad (A)
```

1961-62 – Alan Shephard (C)

	1987-88 – Jim Regan (C), Pete Schroeder (C)
	1988-89 – Jim Regan (C)
١)	1989-90 - Tim Cordick (C), Chris Palmer (C), Jeff Reddish (C)
	1990-91 - Steve Mirabile (C), Tom Masaschi (A)
	1991-92 – Tom Masaschi (C)
	1992-93 - Scott MacNair (C), Mike Heaney (A), Jay Murphy (A),
A)	Kyle O'Brien (A)
	1993-94 – Jay Murphy (C), Kyle O'Brien (A), Jasen Wise (A)
	1994-95 - Andrew Sherman (C), Randy Cheynowski (A), Adam French (A),
ce	Ethan Hutten (A), Chris Maybury (A), Shawn Randall (A)
	1995-96 – Randy Cheynowski (C), Adam French (A), Chris Maybury (A)
	1996-97 - Art Thomas (C), Kelly Morel (A), Steve Toll (A)
	1997-98 - Matt Thomas (C), Erik Noack (A), Cheyne Lazar (A)
	1998-99 – Kyle Edwards (C), Luke Murphy (A), Jamie Morris (A)
	1999-00 – Pat Staerker (C), Jerry Galway (C)
gler (A)	2000-01 – Jerry Galway (C), Derek Hahn (C)
	2001-02 – Jerry Galway (C), Josh Faulkner (C)
	2002-03 - Sam Hill (C), Mike Bournazakis (A), Ryan Fairbarn (A)
	2003-04 - Ryan Fairbarn (C), Mike Tarantino (C), Matt Moore (C)
	2004-05 - Jason Chafe (C), Michael Tucciarone (C)
	2005-06 - Marc Hyman (C), Darren Doherty (C)
	2006-07 - Tristan Fairbarn (C), Darrell Draper (C), Simon Lambert (C)
	2007-08 - Simon Lambert (C), Brent Patry (C), Ricky Walton (C)
	2008-09 – Bobby Raymond (C), Brennan Sarazin (C), Dan Ringwald (C)
eside (C)	2009-10 - Dan Ringwald (C), Stevan Matic (C), Andrew Favot (A),
(A),	Sean Murphy (A)
	2010-11 - Andrew Favot (C), Sean Murphy (C), Chris Haltigin (C)
ier (A),	2011-12 - Chris Haltigin (C), Chris Saracino (C), Daniel Spivak (C)

Division III USCHO Rankings*

1998-99	02/07/00 - 8	12/10/01 - 2	02/03/03 - 7	2004-05
10/19/98 - 1	02/14/00 - 8	12/17/01 - 3	02/10/03 - 7	11/01/04 - 6
11/23/98 - 1	02/21/00 - 7	01/07/02 - 2	02/17/03 - 5	11/08/04 - 5
11/30/98 - 1	02/28/00 - 6	01/14/02 - 2	02/24/03 - 6	11/15/04 - 9
12/07/98 - 1	03/06/00 - 5	01/21/02 - 1	03/03/03 - 4	11/22/04 - 10
12/14/98 - 1		01/28/02 - 2	03/10/03 - 8	11/29/04 - 8
01/04/99 - 4	2000-01	02/04/02 - 2		12/06/04 - 7
01/11/99 - 2	10/16/00 - 6	02/11/02 - 2	2003-04	12/13/04 - 7
01/18/99 - 2	11/27/00 - 3	02/18/02 - 2	10/27/03 - 7	01/03/05 - 7
01/25/99 - 2	12/04/00 - 3	02/25/02 - 2	11/03/03 - 8	01/10/05 - 8
02/01/99 - 2	12/11/00 - 2	03/04/02 - 2	11/10/03 - 9	01/17/05 - 12
02/08/99 - 1	12/18/00 - 2		11/17/03 - 8	01/24/05 - 13
02/15/99 - 1	01/08/01 - 1	2002-03	11/24/03 - 9	01/31/05 - 15
02/22/99 - T1	01/15/01 - 1	10/16/02 - 3	12/01/03 - 10	02/07/05 - RV
03/01/99 - T1	01/22/01 - 1	10/21/02 - 3	12/08/03 - 10	02/14/05 - RV
03/08/99 - T1	01/29/01 - 1	10/28/02 - 2	01/05/04 - 13	02/21/05 - RV
	02/06/01 - 1	11/04/02 - 3	01/12/04 - 11	02/28/05 - RV
1999-00	02/12/01 - 1	11/11/02 - 3	01/19/04 - 11	03/05/05 - RV
10/20/99 - 9	02/19/01 - 1	11/18/02 - 3	01/26/04 - 9	
11/29/99 - 8	02/26/01 - 1	11/25/02 - 3	02/02/04 - 9	* USCHO Division III poll
12/06/99 - 8	03/05/01 - 1	12/02/02 - 3	02/09/04 - 10	was implemented before
12/13/99 - 8		12/09/02 - 5	02/16/04 - 10	the 1998-99 season.
01/03/00 - 5	2001-02	12/16/02 - 4	03/01/04 - 9	
01/10/00 - 3	10/18/01 - 2	01/06/03 - 4	03/08/04 - 12	
01/17/00 - 5	11/19/01 - 1	01/13/03 - 4	10/18/04 - 7	
01/24/00 - 7	11/26/01 - 1	01/20/03 - 4		
01/31/00 - 7	12/03/01 - 3	01/27/03 - 7		

3/20

3/26 3/27

T, 3-3 (ot) L, 2-4 W, 5-1

& at Blue Cross Arena

% vs. Sacred Heart

^ vs. #2 Wisconsin

* Atlantic Hockey Association Contests

@ vs. #2 Denver & vs. #12 New Hampshire

W, 6-1



JOIN THE TEAM. HELP BUILD CHAMPIONS.



Your membership in the RIT Athletic Association, at any level, helps RIT attract and retain the best student-athletes, meet the growing demands of our athletic programs, and builds a sense of community on the RIT campus. In addition to contributing to student success, intercollegiate athletics play an important role in building campus spirit, alumni pride, and the RIT reputation. By becoming a member of the RIT Athletic Association, you can help ensure student athletes' success on the field, court or ice, and can help raise RIT's stature on the national athletic stage.

For more information and an online membership form, visit www.rit.edu/athletic_association, or contact Rob Dermody at (585) 475-2414 or rob.dermody@rit.edu.



R·I·T

 Year
 GP
 G
 A
 Pts.
 PIM

 1994-95
 26
 13
 30
 43
 32

 1995-96
 32
 25
 33
 58
 63

 1996-97
 30
 39
 45
 84
 53

 Career
 88
 77
 108
 185
 148

Tiger Alumni in the National Spotlight

Steve Toll

1996-97 National Player of the Year

Jerry Galway

2000-01 National Player of the Year

Simon Lambert

2007-08 Hobey Baker Finalist



Steve Toll, a native of St. Catharines, Ontario, became RIT's first American Hockey Coaches Association NCAA Division III Player of the Year after a sensational 1996-97 campaign.

That season, he set RIT single-season records with 39 goals and 84 points in 30 games en route to earning First Team All-American honors. His 45 assists were third most in one season at the university. The ECAC hockey coaches nominated him a first-team All-Star and was selected the RIT Hockey Fan's Choice award winner.

Toll also set single-season records with four consecutive hat-tricks early in the season en route to six on the year.

In Toll's three seasons, the Tigers compiled a 63-21-6 record and advanced to a pair of NCAA Tournaments. In 1995-96, Toll helped lead the Tigers to an NCAA Tournament runner-up finish with a 25-6-1 record.

In just three seasons, Toll recorded 77 goals, 108 assists, and 185 points in just 88 games, averaging 2.1 points per game. He was also named the 1994-95 ECAC West Rookie of the Year.



Jerry Galway, a native of Mississauga, Ontario, earned the 2002 American Hockey Coaches Association NCAA Division III Player of the Year after finishing fourth in the nation in scoring with 13 goals and 36 assists for 49 points. Galway ended his career as the leading scoring defenseman in the history of the program with 166 points, and had the most assists in a career by a defenseman with 120 (46-120-166).

During his career, Galway was a three-time JOFA/AHCA First-Team East All American (1998-99, 2000-01, 2001-02), two-time ECAC West Player of the Year (2001, 2002), and three-time All-ECAC West first team selction (1998-99, 2000-01, 2001-02). He was also an ECAC West All-Tournament Team selection and Chase Rochester Cup MVP, won the Craig Lauzon (1997-98) and Art Thomas Teammate Award (2000-01), and was a Division III Player of the Year finalist in 2000-01.

In 2000-01, Galway set a career-high with 58 points on 13 goals and 45 assists, helping lead RIT to a 27-1-1 record and a trip to the NCAA National Championship game. The Tigers finished 97-10-10 with four NCAA Tournament Appearances in Galway's four seasons at RIT.

Season Si	atistics				
Year	GP	G	Α	Pts.	PIM
1997-98	30	9	16	25	56
1998-99	31	11	21	32	32
1999-00	2	0	0	0	0
2000-01	29	13	45	58	28
2001-02	26	13	36	49	24
Career	118	46	118	164	140



Forward **Simon Lambert**, a native of Ste. Therese, Quebec, was a top-10 finalist for the 2008 Hobey Baker Award, college hockey's most prestigious honor. He became RIT's first Hobey Baker finalist after enjoing a phenomenal 2007-08 season for the Tigers. Lambert was a unanimous All-Atlantic Hockey Association first team selection and was awarded the leading scorer trophy. In addition, Lambert was named the RACA At-Large Male Athlete of the Year and was honored as the PAY-CHEX Male College Athlete of the Year.

Lambert finished fifth in the country with 51 points on 21 goals and 30 assists. The 30 assists were tied for sixth most nationally. Lambert recorded a program record 11-game point-scoring streak from Feb. 1 to March 15. He recorded a point in 27 games and had 17 multiple-point outings. Lambert had seven power-play goals, three game-winning tallies, and was plus-5.

For his career, Lambert finished with 63 goals and 89 assists for 152 points in 125 games. He is RIT's all-time leading Division I scorer with 55 goals and 77 assists in the three seasons, spanning 104 games. Lambert helped lead RIT to the 2006-07 AHA regular season title.

Season St	tatistics				
Year	GP	G	Α	Pts.	PIM
2004-05	21	8	12	20	12
2005-06	33	17	22	39	44
2006-07	34	17	25	42	37
2007-08	37	21	30	51	40
Career	125	63	89	152	133

Frank Ritter Ice Arena



Frank Ritter Ice Arena is home to the Rochester Institute of Technology men's and women's hockey teams, as well as the Genesee Figure Skating Club. The arena has hosted five NCAA Championships, most recently the women's Division III final in 2010-11. In 2008, the arena celebrated its 40th anniversary.

Formerly known as Shumway Arena, the facility has undergone several renovations. A new sound system, lights, ceiling, and dasher boards have been added to help make Ritter Arena one of the best facilities in the Atlantic Hockey Association. In the last four years, both team locker rooms were renovated, a visitor's locker room was added, and the compressors were replaced. In 2008, a state-of-the-art television studio was built to accommodate live hockey broadcasts on Time Warner Cable Sports. RIT is one of a handful of Division I programs that can broadcast games in high definition.

In 2011, a \$3.5 million project was completed to expand the current men's and women's hockey locker rooms, with coaching offices and video and training rooms to be added in the lower level of the arena.



▶ Game Night Atmosphere

With its intimate capacity of 2,100 (1,600 sitting, 500 standing), fans are right on top of the action. With the "Corner Crew" leading the way, fans at Ritter Arena cheer loudly and often. The crowds are among the most boisterous and loudest in Division I, and give the Tigers a distinct home-ice advantage. There is a plethora of banners celebrating RIT hockey's several conference and NCAA championships. In addition, there are several different promotions and special events between periods, making Ritter Arena the place to be on campus during the winter months.

History

The arena is named after one of Rochester's most distinguished citizens. Frank Ritter was a founder of Rochester Athenaeum and Mechanics Institute (now RIT). He served on the Board of Trustees from 1885 to 1903, and was founder of Ritter Company, later a part of Sybron Co. The arena was dedicated in his honor in 1968.

► Media and Special Guests

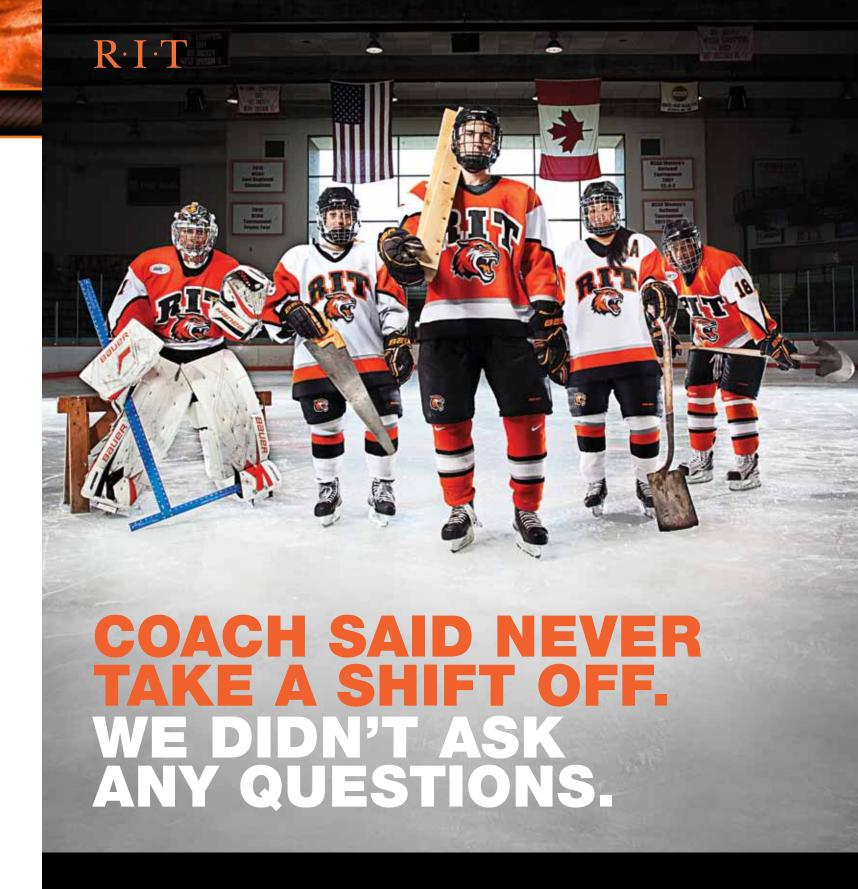
Overlooking the south end is the John D. Pike Press Box, dedicated on Nov. 18, 1985. The facility is a gift of the John D. Pike Construction Co. and is named in honor of the company's founder. The press box has areas for media and special guests of the university.

Special Activities

Numerous other activities have taken advantage of the arena's facilities. Some of these include:

Genesee Figure Skating Club Invitational Rochester Youth Hockey practice sessions Monroe County Hockey League playoffs McQuaid Jesuit High School Tournament Empire State Games Championships


The arena also hosts the Tiger Hockey School, and the Genesee Figure Skating Club has conducted its 49th Annual Skating Academy. Learn-to-Skate classes and public skating are also offered throughout the year.



From the opening faceoff to the final horn, RIT Tigers are bred to give their all. On every shift. No exceptions. "Build a new arena? No problem," we said. Yet while our men's and women's teams keep winning conference championships, we're having trouble with other fundamentals. Like say, construction for new seats, rows, aisles, sightlines, private boxes, and locker rooms for RIT's proposed state-of-the-art ice arena. You could say our tenacity deserves some applause. But what we really need is a hand. We'll make the goal if you assist. Visit RIT's Power Play campaign at rit.edu/powerplay.



Your 2011-12 RIT Tigers



Front Row (Left to right): Athletic Trainer/Strength and Conditioning Coach Tim Insko, Shane Madolora, Scott Knowles, Taylor McReynolds, Daniel Spivak (captain), Chris Saracino (captain), Chris Haltigin (captain), Trevor Eckenswiller, Cameron Burt, Mark Cornacchia, Josh Watson, Video Coordinator Mark Lessard

Middle Row (**left to right**): Head Coach Wayne Wilson, Assistant Coach Dave Insalaco, Eliot Raibl, Jeff Smith, Greg Noyes, Adam Mitchell, Adam Hartley, Nolan Descoteaux, Bryan Potts, Ben Lynch, Mike Colavecchia, Volunteer Assistant Coach Mike Germain, Associate Head Coach Brian Hills

Top Row (left to right): Rink Manager Stu Hughes, Associate Director for Athletics Scott McVean, Jordan Ruby, Brandon Thompson, Brad Reid, Nick Gordon, Brad McGowan, Matt Garbowsky, Hockey Operations Manager Jeff Siegel, Student Manager Joe Vicario

Not Pictured: Stuart Brownell

2011-12 Regular Season Home Schedule

Date	Opponent	Time
Sat., Oct. 1	Brock (Exhibition)	7:05 p.m.
Fri., Oct. 7	Skate With the Tigers	6:45 p.m.
Sat., Oct. 8	* Niagara	7:05 p.m.
Sat., Oct. 15	^ St. Lawrence	7:05 p.m.
Sat., Oct. 22	Union	7:05 p.m.
FriSat., Nov. 4-5	* Army	7:05 p.m.
Fri., Nov. 11	* Air Force	7:05 p.m.
FriSat., Nov. 18-19	* Holy Cross	7:05 p.m.
Fri., Nov. 25	Rensselaer	7:05 p.m.
FriSat., Dec. 9-10	* American International	7:05 p.m.
FriSat., Jan. 27-28	* Mercyhurst	7:05 p.m.
Sat., Feb. 11	* Canisius	7:05 p.m.
FriSat., Feb. 17-18	* Robert Morris	7:05 p.m.
Sat., Feb. 25	* Niagara	7:05 p.m.

* Denotes Atlantic Hockey Association Contests ^ Blue Cross Arena, Rochester, N.Y. For complete schedule, visit www.ritathletics.com



www.ritathletics.com

Tickets are available at the Gordon Field House Box Office by calling 585-475-4121, and general public tickets are available at www.rit.edu/hockeytickets.

Box Office Hours: Mon., Tues., Thur., Fri. 10 a.m.-6 p.m., Wed. 12-8 p.m.; Sat. 10 a.m.-2 p.m.*

*The Gordon Field House Box Office will be open 10 a.m.-5:30 p.m. prior to Saturday home games.

